DOMESSARUGLISH VERSION







INDONESIA DRUGS REPORT 2021



RESEARCH, DATA AND INFORMATION CENTER NATIONAL NARCOTICS BOARD



ISBN



RESEARCH, DATA AND INFORMATION CENTER NATIONAL NARCOTICS BOARD 2021 ISBN : 978-623-93775-5-7 Indonesia Drugs Report 2021

Copyright ©2021

Person in charge	: Drs. Agus Irianto, S.H., M.Si, M.H.
Drafting Chairman	: Widha Utami Putri, S.Kom, M.Si
Secretary	: Welly Pinuri, S.Kom, M.Si
Members	: Bastara
	Adhy Prastya, S.Si
	Henny Sri Indriany, S.Si
	Lasria Wenny Wulan S., A.Md
Creative Teams	: Budy Santoso, S.Si
	D. Triajie Musyafa, A,Md
	Syam Fikry Mardiansyah, A.Md.Kom
	Bangun Wicaksono Adhi, A.Md.Kom
	Roy Naiket H.H.P, A.Md

All rights reserved. It is forbidden to quote or reproduce part or all contents of this book without permission from Research, Data and Information Center National Narcotics Board (PUSLITDATIN BNN).

Research, Data and Information Center National Narcotics Board Jl. MT. Haryono No. 11 Cawang, Jakarta Timur Telp. (021) 80871566, 80871567 Fax. (021) 80885225, 80871591, 80871593 Call Center : 184 SMS Center : 1784 Whatsapp : +62 81221675675 Email : puslitdatin@bnn.go.id

REMARKS BY HEAD OF BNN



Assalamu' alaikum Warahmatullahi Wabarakatuh. Greetings of Peace to us all

Praise to God Almighty for His grace, blessings and guidance in the completion of the third edition of this infographic book on Indonesia Drugs Report (IDR) of the year 2021, despite various limitations in data collection due to the current state oof the country, still being hit by Covid 19.

This IDR infographic book of 2021 is the third edition of a publication and is easily to be read as a refinement of the first and second edition. It is more attractively arranged for data users to better understand the data presented.

The substance of the IDR third edition infographic book of 2021 is

to present various data and information related to the results of the implementation of the Indonesian Government's tasks in carrying out the Prevention of Drug Abuse and Illicit Trafficking in Drugs (P4GN) as well as data on results of researches carried out by BNN in collaboration with several universities, such as Bhayangkara University, Jakarta Raya, STIS Polytechnic Statistics, Jakarta and the Faculty of Social and Political Sciences, Padjadjaran University.

The publication of the third edition of IDR infographic book of 2021 serves as an important reference for various parties in handling drug problems in Indonesia, which is increasingly worrying in the midst of countries that are still facing the Covid-19 Pandemic. Therefore, adequate P4GN data and information are needed for P4GN efforts in Indonesia.

Hopefully, the third edition of the 2021 IDR infographic book can provide very valuable information for data users and become a source of information for all parties and the public.

We would like to thank all parties concerned that have provided support and assistance in the presentation of the third edition of the IDR infopragphic book of the year 2021.

We will greatly appreciate criticism and suggestions for the improvement of the third edition IDR infographic book of 2021 in the future.

Thank you. Wassalamu' alaikum Warahmatullahi Wabarakatuh.

Jakarta, August 2021 Head of National Narcotics Board,

Dr. Petrus R. Golose

PREFACE

Let us offer praise and gratitude to the presence of God Almighty for the abundance of His grace and gifts, so that the preparation of the third edition of the Indonesia Drugs Report (IDR) Infographics book in 2021 has been completed, although with various limitations in data collection due to current state conditions still hit by the Covid-19 pandemic.

The preparation of the third edition of the 2021 IDR Infographic book was carried out in order to provide information related to the implementation of the task of Prevention and Eradication of Drug Abuse and Illicit Trafficking (P4GN) in Indonesia within a year, as material in the preparation of programs and policies for overcoming drug problems in Indonesia and external reporting country.

The data presented in the third edition of the 2021 IDR Infographic book are as follows: the results of research in the framework of P4GN which consists of a study of the design of an active defense strategy in preventing illicit drug trafficking, a study of the P4GN index, a study of the P4GN action plan partnership model based on community empowerment, categories and indicators of drug-prone areas, number of land conversions and professional transfers in vulnerable areas in rural areas, distribution of urine tests, number of activists, anti-drug volunteers and recovery agents, number of Information Communication and Education (KIE) activities, the number of former addicts who have participated in the post-rehabilitation program, the number of cases of people with AIDS by province, the number of cases of people with AIDS based on risk factors, distribution of cases, suspects and evidence of drug crimes, assets resulting from drug crimes that have been confiscated, distribution of Indonesian citizens (WNI) who are involved in drug crimes outside country, the distribution of Foreign Citizens (WNA) involved in drug crimes in Indonesia, drug smuggling routes by land and sea, the price of drugs found in the Indonesian market, the number of test results for narcotics, psychotropic and addictive substances and New Psychoactive Substances (NPS).

To all parties who have participated by taking the time, thought and energy to assist in the preparation of this third edition of the IDR 2021 Infographics book, we express our gratitude and highest appreciation.

We realize that there are still shortcomings in this book, for that constructive criticism and suggestions for the improvement of this book are highly expected to further improve the quality of the following year's book.

Jakarta, August 2021

Authors

TABLE OF CONTENTS

ISBN Remarks by Head of BNN	i ii
Foreword	
Table of Contents	
Definitions	V
Chapter I Results of P4GN Survey in 2020	1
1. Study on the design of Active Defense Strategy in the Prevention and Eradication of	3
Illicit Drug Trafficking in 2020	
2. P4GN Index in 2020	5
3. Model of partnership in the P4GN Action Plan based on community empowerment	
year 2020	
Chapter II Mapping of Drug-prone Regions in 2020	7
1. Category of Drug-prone Regions	9
2. Main characteristic indicator and support in drug-prone regions	10
Chapter III Demand Reduction Data in 2020	< 11 13
1. Transfer of cultivation land and transfer of profession in drug-prone regions 2. Transfer of profession in urban drug prone regions in 2020	14
3. Spread of early detection (urine test) in 5 largest positive indicated in 2020	15
4. Activist, volunteers and recovery agents in 2020	
5. Implementation of KIE in 2020	17
6. Total ex-drug abusers/addicts having attended BNN post rehabilitation program in	18
2020	
7. Total AIDS cases based on province in 2020	19
8. Total AIDS cases based on risk factor in 2020	
Chapter IV Supply Reduction Data in 2020	21
1. Cases and suspects of drug crimes 2020	23 24
2. Total drug seizures (Psychotropics substances, evidence, cannabis)	
3. Total seized money and assets valued in currency/money from money laundering	25
crimes 4. Independent Tarlibet Tindek Didene Nerkebe di Luer Nereri	26
4. Indonesia yang Terlibat Tindak Pidana Narkoba di Luar Negeri 5. Warga Nagara Asing yang Terlibat Tindak Pidana Narkoba di Indonesia	
5. Warga Negara Asing yang Terlibat Tindak Pidana Narkoba di Indonesia 4. Drug smuggling land routes	
5. Drug smuggling sea routes	28 29
6. Map of cannabis cargo packages in 2020	30
7. Narcotic prices in the Indonesia market	31
8. Total tested evidence related to crimes of psychotropics substances, narcotics, and	32
addictive substances	
Chapter V New Psychoactive Substances	33
1. Total of NPS indentified around the world and in Indonesia	35
2. Types of NPS identified in Indonesia	36 < 37
Chapter VI Data of Supporting Statistics	
References	155

DEFINITIONS

Defense strategy	: an active strategy to minimize common vulnerability to neutralize the opponents attack
Strategic	: Explain the beneficial effect or influence on a particular goal related to or based on strategy.
P4GN	: The prevention and eradication of drug abuse and illicit trafficking in narcotics, a strengthening effort by inviting the community to help and support BNN in the effort to break the chain of illicit trafficking in narcotics.
P4GN National	
Action Plan	: A program in the prevention, eradication, abuse and illicit trafficking in narcotics.
ТАТ	: Integrated Assesment Team, consisting of physicians, and law enforcement determined by the local leader of the work unit on the basis of head of BNN decision, province BNN, city/district BNN
LKIP	: Report on the performances of government agency, a form of accountability that contains information on achievements and obstacles in the implementation of the work plan.
Handycraft	: an art activity that focuses on hand skill and the function of processing raw material that is frequently found in the environment that not only becomes valuable in use, but has also aesthetic value.
Volunteer	: people who do things voluntarily, not obliged or forced.
Activist	: people who generate activity, enthusiast, excitement, etc.
Recovery Agent	: people or a community member as a partner of BNN Province, BNN District/City, who lives in the location of a post rehabilitation client who cares for drug problems, is actively involved in community activities, and has been trained as a recovery agent.
Change/Transfer	
Profession	: Transfer or change of work.
Narkotics	: A substance or drug medicine that is plant based or not, either synthetic or semi- syntethic, that can be decrease or chane consciousness, loss of pain and is able to cause dependency.
Psychotropic	
Substance	: A substance or medicine derived from plant or no plant, either natural or synthetic but not a narcotic, has psycho-active properties through a selective influence on the change in mental activities and behavior.
AIDS	: Symptoms and infection/syndrome that damages human immune system from HIV virus infection.
Prevalence	: is the proportion of the population that has certain characteristics in a certain period of time.
IDU	: Injecting Drug User, a person taking drugs by method of injection
Napza	: Narcotics, psychotropic substance, other addictive substances are dangerous substances that influence mental or psychological condition of a person, in the mind, behavior or feeling. It's side effect causes addiction or dependency.
Heterosexual	: a romantic attraction or sexual attraction or habit between persons of different gender.
Homosexual	: a sexual attraction, disorientation towards the sexual partner, a tendency to have sexual relation with a person of the same gender.
Bisexual	: a sexual orientation, with a character for esthetic attraction, romantic love, and sexual desire towards males and females.
Prenatal	
Transmission	: adalah penularan penyakit dari ibu ke bayi selama kehamilan, kelahiran, atau menyusui.



P4GN Survey

STUDY ON THE DESIGN OF ACTIVE DEFENSE STRATEGY RELATED TO THE PREVENTION OF ILLICIT DRUG TRAFFICKING IN 2020

P4GN INDEX IN 2020

MODEL OF PARTNERSHIP IN THE P4GN ACTION PLAN BASED ON COMMUNITY EMPOWERMENT IN 2020

STUDY ON THE ACTIVE DEFENSE STRATEGIC DESIGN IN THE PREVENTION AND ILLICIT DRUG TRAFFICKING IN 2020

Findings and Analyses



DEFINITION OF ACTIVE DEFENSE

Active Defense Strategy is a strategy to minimize common vulnerability in order to neutralize the opponent's attack. Active Defense Strategy is a strategy for strengthening the defense capacity and self defense in order to detect, deter, intercept, dampen, fight back and revitalize oneself from the impact of existing, potential threats, that may come and may already has brought an impact in the whole arena and vulnerable area.



STRATEGIC ENVIRONMENT (EXTERNAL AND INTERNAL)

External

- a) Allegations of narcotic transnational crime syndicates uncovered from Myanmar from a report about Sam Gor Cartel
- b) China's negligence to regulate wild pharmacies and compromise narcotic issue
- c) Regional architecture has an ambiguous function the ASEAN.

Internal

- a) The threat of the synthetic narcotics wave in Indonesia
- b) The problem of poverty at the borders of the state
- c) The blunder made by the punishment regime (correctional & rehabilitation)
- d) Young people (teenagers) do not get serious attention from P4GN intervention
- e) Insularity of narcotics research.



INSTITUTIONAL CONDITION OF BNN (EXTERNAL AND INTERNAL)

External BNN

- a) The spirit of prevention in law enforcement has not become mainstream
- b) Limitation in P4GN performance among ministries, institutions and regional setting
- c) Low popularity in the community's mindset for prevention

Internal BNN

- a) Problematic connection between the outside and performance achievement
- b) Lack of qualified human resources, in particular about narcotics
- c) The problem of community approach
- d) The importance of upscaling BNN research

STUDY ON THE STRATEGIC DESIGN OF ACTIVE DEFENSE IN THE PREVENTION OF ILLICIT DRUG TRAFFICKING IN 2020



 \cap

Recommendation...

Q

Theory of change:

- a) Diplomacy oriented on development of anti narcotics regime
- b) Active strategic defense through implementation of holistic prevent trafficking (SPACE)
- c) Resecuritization of "trafficking" from the "prevention" perspective
- d) Suggest "zero prevalence" achievement of the target
- e) Addiction as the base of intervention for the community
- f) Evidence-based and science based policy design

STRATEGIC RECOMMENDATION

- Concentric circle of Indonesia anti narcotic diplomacy
- Internal regionalisation and capitalization program
- Support after punishment
- Community resillience
- Human interest intervention
- Regional data-driven interdiction
- Narcotics certification with corporate industry model
- Policy research excellence

PRACTICAL RECOMMENDATION

- Guarding the active defense mindset in the revision of the narcotics law
- Knowledge on the regulation of border crossing
- Technical and assistance guidelines for stakeholders of P4GN
- Alternative solution for P4GN financing in the region
- Harm reduction for KIE approach
- Uniting the perception in the prevention of TAT function
- Maximum security prison for drug dealers
- Big data infrastructure and crowd sourcing for cross stakeholders
- Learning Management System (LMS)
- Rebranding media persona to active prevention and resillience

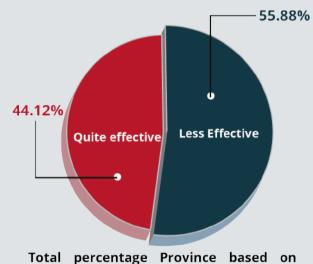
for more infomation, please visit:

https://ppid.bnn.go.id/konten/unggahan/2020/10/Buku-Active-Defense-Tahun-2021.pdf Source : BNN Center of research, data, and information; Bhayangkara University

INDEX P4GNIN 2020

NATIONAL INDEX 53.14

National index of P4GN of 53.14 or if assumed there are 100 incidents of drug abuse and illicit trafficking in narcotics in the year 2020, 53 incidents were handled by BNN.



P4GN index classification

classified as **Less Effective,** and 44.12% classified **Quite Effective**

55.88% of provinces are

IP4GN index in 2020 is

classified : **Ouite Effective**

Notes

P4GN Index classified as **less effective** if index value under 40, means from 100 P4GN activity incident, P4GN performance under 40% which is effective. For **quite effective** if index P4GN value between 40%-60%, **effective** if index P4GN value between 60%-80% and **Very Effective** if index P4GN value higher than 80%.

for more information, please visit: https://ppid.bnn.go.id/konten/unggahan/2020/10/Indeks-P4GN.pdf **Source:** BNN Center of research, data, and information; STIS

MODEL OF PARTNERSHIP IN THE P4GN ACTION PLAN Based on community empowerment in 2020



The model of synergistic partnership in the P4GN action plan is based on community empowerment is a synthesis of the mapping of strategic actor in the implementation of P4GN, that is includes the policies in the scope of management and institutional relationship across services. This model is based on 4 main dimensions, i.e:



3

Δ

State institution innovation in implementing their task

Develop the state institutional capacity in catching the various opportunities of their conditional aspects (politics, economy, social, culture, defense and security)

Improve capacity in the making of policy decisions in the midst of limitations and obstacles

Prepared to take and measure the risks encountered.

The four dimensions above can be divided into sub dimensions, namely, review on the support and legimitation of P4GN Action Plan, alignment of understanding on the strategic substance of P4GN Action Plan by all related services, review on the pattern of existing budget of the P4GN programs, competence improvement of the network of implementation of P4GN actors.

Source: BNN Center of research, data, and information; Padjajaran University

MAPPING OF DRUG REGIONS





CATEGORY OF DRUG PRONE REGIONS



DANGER

O

- Main characteristic indicators: * 5-8 factors
- Main supporting characteristic indicators: * 4-5 factors
- P4GN efforts:
 - * Eradication
 - * Rehabilitation
 - * Alternative empowerment
 - * Community participation

- Period of time: * 4-5 years



- Main characteristic indicators: * 1-2 factors

 Main supporting characteristic indicators:
 * 2 factors

- P4GN efforts: * Rehabilitasi * Peran Serta masyarakat * Pencegahan
- Period of time: * 1-2 years

Mapping of drug prone regions is an effort to depict communities living in areas that are identified as drug-prone areas in category of DANGER=397 regions and BEWARE=536 regions with the purpose to elaborate social problems and implement intervention in alternative empowerment

BEWARE

- Main characteristic indicators: * 3-4 factors

 Main supporting characteristic indicators:
 * 3 factors

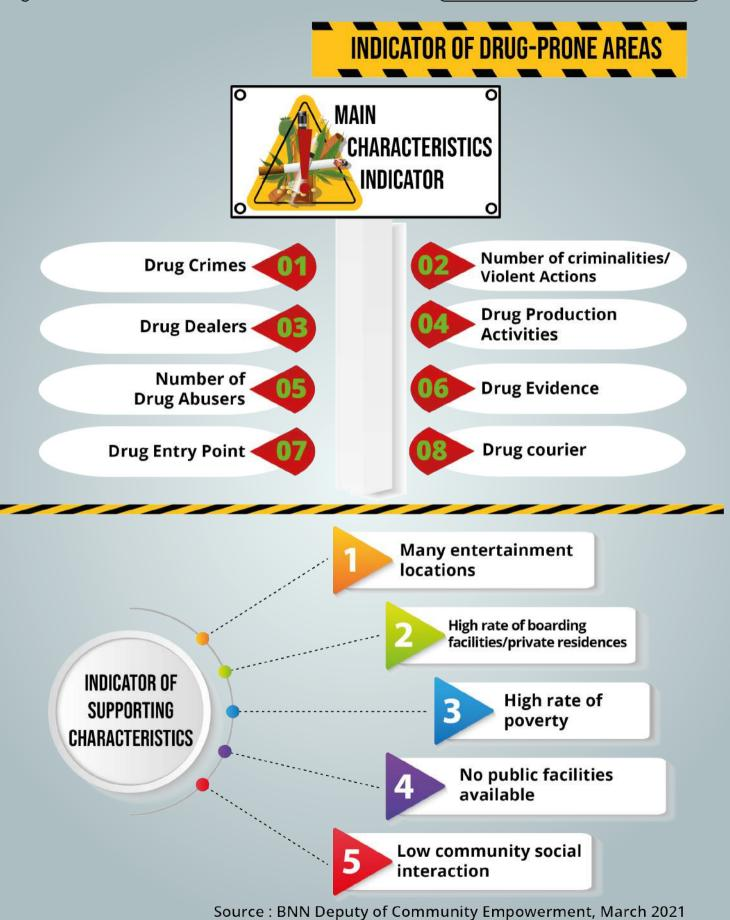
- P4GN efforts:
 - * Eradication
 - * Rehabilitation
 - * Alternative empowerment
 - * Community participation

- Period of time: * 2-3 years

SAFE

- Main characteristic indicators:
 * 3 factors
- P4GN efforts:
 * Alternative empowerment
 * Community participation
- Period of time: * 2-3 years

Source: BNN Deputy of Community empowerment, March 2021



DATA OF DEMAND REDUCTION IN 2020



TRANSFER OF LAND FUNCTION AND PROFESSION In Drug-prone regions



Gayo Lues

78 Cannabis farmers became commodity farmers

59 Hectare of cannabis cultivation became productive land

Aceh Besar

55 Cannabis farmers became commodity farmers

60 Hectare of cannabis cultivation became productive land

Bireuen

35 Cannabis farmers became commodity farmers

Hectare of cannabis cultivation became productive land

Source: BNN Deputy of Community Empowerment, March 2021

- ANANS

CHANGE OF PROFESSION In Drug-prone Urban Areas

The community is well aware of drug-prone areas in the capital city, also in the cities located in the provinces and

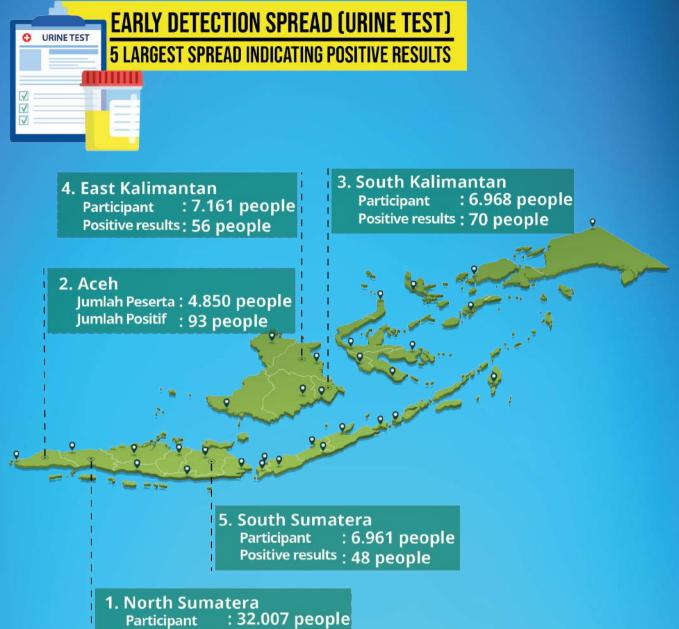
districts that are known for their illicit trafficking in drugs, illicit production and drug abuse that involve families and

people in the city making these activities as their alternative livelihood, that cause anxiety and great losses of the nation from the impact of these activities.

Source: BNN Deputy of Community Empowerment, March 2021

Total Changes of Profession





Positive results : 252 people

Early drug detection is an effort to early identify narcotic content by implementing a special early method, one of which is the urine test that has identified **878** persons are positive having consumed narcotics.

Source: BNN Deputy of Community Empowerment, March 2021

15



Source: BNN Deputy of Prevention and Deputy of Community Empowerment

COMMUNICATION INFORMATION EDUCATION

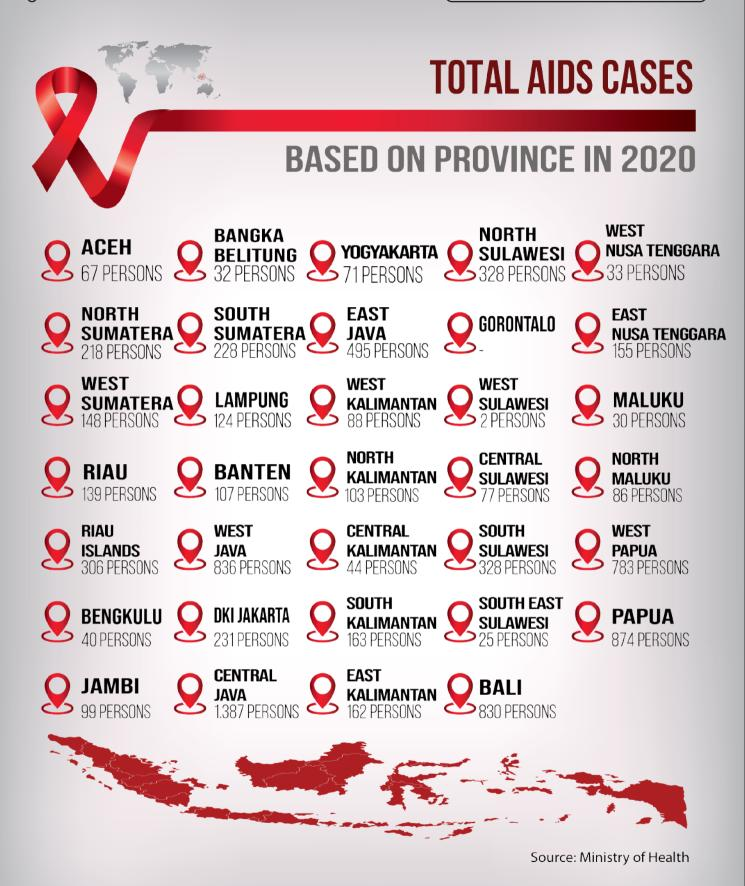
 \cap



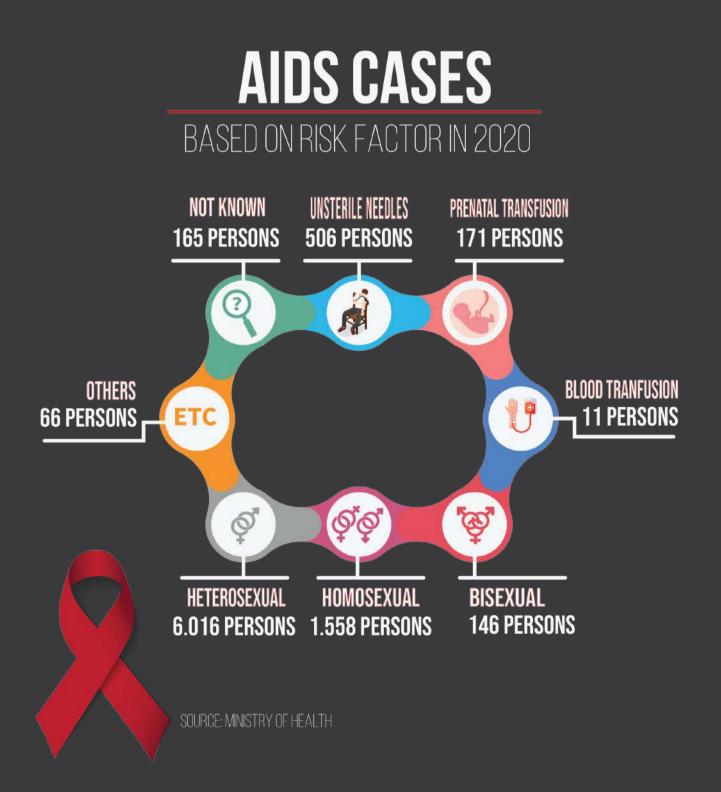
TOTAL PARTICIPANTS AND ACTIVITIES IN 2020 SOURCE: BNN DRUG INFORMATION SYSTEM



Source: BNN Deputy of Rehabilitation, March 2021



 \cap




DATA OF SUPPLY REDUCTION IN 2020



Data Supply Reduction

CASES OF DRUG CRIMES



Case of medical drugs and hazardous material not included Source: BNN & POLRI

O

TOTAL DRUG SEIZURES PSYCHOTROPICS SUBSTANCES SEIZED NARCOTICS SEIZED **G-List** 0 Methamphetamine 3,885,414 Tablets 01 7.805.829.25 Gram Barbiturate 65,774 Tablets Ecstasy 02 543.336.50 Tablets Benzodiazepine 03 564.522 Tablets PCC/Carisoprodol 03 400.000 Tablets **Happy Five** 04 9.890 Tablets Synthetics Cannabinoid 04 338,920 Gram Ketamine 05 8,198.33 Grams Heroine 05 44.060.63 Gram **CANNABIS ERADICATED** Ecstasy 14.361.61 Gram Cocaine 07 453.13 Gram Hashish 08 64.59 Gram 09 Dimethyltryptamine TOTAL 132.85 1,992.49 Gram ton **ABIS ERADICATED** Source: BNN & POLRI

TOTAL SEIZED Money and assets In Money Laundering Crimes Valued in Money

CENTRAL BNN 13 SUSPECTS

Rp 38.962.763.654 MONEY Rp 42.074.949.937 ASSETS

BNNP WEST JAVA

1 SUSPECT Rp 729.000.000 ASSETS

BNNP CENTRAL JAVA

5 SUSPECTS RP 1.017.050.455 MONEY RP 745.725.000 ASSETS

BNNP EAST JAVA

1 SUSPECT RP 480.000.000 ASSETS

BNNP WEST KALIMANTAN

1 SUSPECT Rp 915.350.000 ASSETS

BNNP SOUTH SUMATERA

2 SUSPECTS RP 1.566.000.000 ASSETS

BNNP RIAU

1 SUSPECT Rp 595.000.000 ASSETS

TOTAL: EVIDENCE ON MONEY Rp39,979,814,109 EVIDENCE ON ASSETS VALUED IN MONEY Rp47,106,024,937

Source: BNN Deputy of Eradication







Soutce: BNN Deputy of Eradication, March 2021

FOREIGN NATIONALS INVOLVED IN DRUG CRIMES IN INDONESIA



 \cap



0

SEA ROUTES OF DRUG SMUGGLE



Source: BNN Deputy of Eradication, March 2021

Data Supply Reduction

MAP OF CANNABIS CARGO PACKAGES SENT TO INDONESIA IN 2020



Source: BNN Deputy of Eradication, March 2021

 \sim

DELIVERY



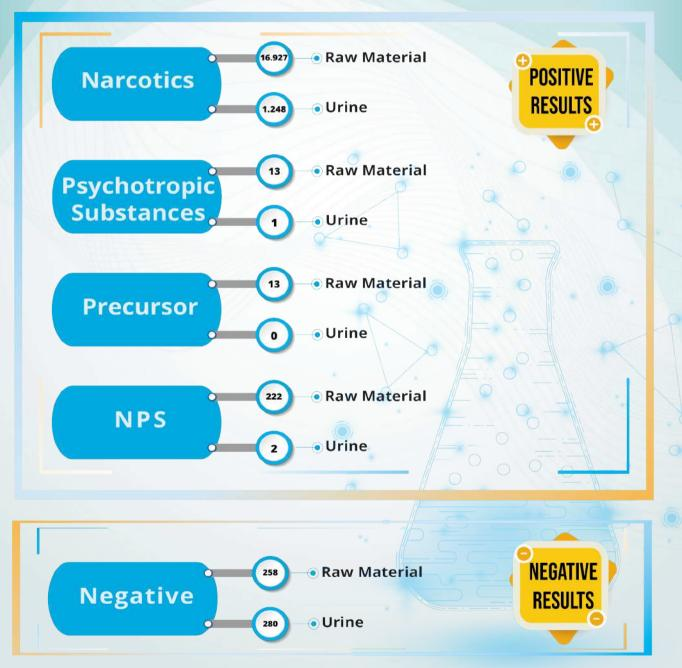
Source: BNN Deputy of Eradication, March 2021

Data Supply Reduction

TOTAL EVIDENCE TEST RESULT OF NARCOTICS CRIMES, PSYCHOTROPICS AND ADDICTIVE SUBSTANCES IN 2020

 \cap

Total Tests Completed: 18,964



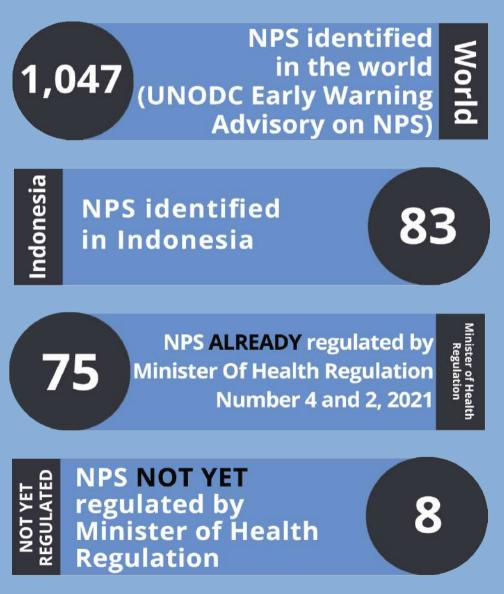
Source: BNN Narcotics Laboratory Center, March 2021

NEW PSYCHOACTIVE SUBSTANCES 5





TOTAL NPS IDENTIFIED In the world and in indonesia



Source: BNN Narcotics Laboratiry Center March 2021, Ministry of Health January 2021, UNODC February 2021

 \cap

IDENTIFIED NPS In Indonesia

83 NPS identified in Indonesia



Source: BNN Narcotics Laboratory Center, March 2021

0

SUPPORTING STATISTIC DATA **6**

00 P

0,00 ₽



SURVEY RESULTS OF PREVENTION AND ERADICATION OF DRUG ABUSE AND ILLICIT TRAFFICKING (P4GN) IN THE YEAR 2020

A. SURVEY ON THE STRATEGY DESIGN OF ACTIVE DEFENSE IN THE PREVENTION OF ILLICIT DRUG TRAFFICKING IN 2020

1. Survey Goals and Objectives of the Active Defense Strategy Design

No.	Survey Objectives	No.	Four Big Goals of the Research
1.	Prevent the entry of drug supplies from abroad and eradicate the production and circulation of drugs in the country	1.	Collect the latest knowledge and research on drug issues that are relevant to the prevention efforts referred to in Active Defense
2.	2. Maximize the synergy of cooperation with other parties inside the country and abroad through an integrated interdiction		Defining the strategic environment and contemporary security policy challenges related to narcotic threats, both from abroad and inside the country
	system	3.	Take an inventory of problems in the field and indentify their cases in the intervention of corrective policies
		4.	Formulate strategic policy outlines (<i>outlook</i>) as well as practical policy suggestions related to the threat of narcotics

Table 1.1. Survey Goals and Objectives of the Active Defense Strategy Design

Source: Survey on the Strategy Design of Active Defense in the Prevention of Illicit Drug Trafficking in 2020 BNN-Bhayangkara University, 2021

2. Recommendations of the Survey Results for Active Defense Design Strategy

 Tabel 1.2.
 Recommendations of the Survey Results for Active Defense Design Strategy

No.	Recommendations of the Survey Results	Remarks
1.	<i>The Rebranding</i> of BNN's media persona to a more preventive direction, in particular by actively campaigning for the idea of active resilience and defense or SPACE (Active Defense strategy to prevent circulation).	
	Many researches show that the most dominant <i>help seeking</i> among young adolescents who experience mental and life problems is by <i>venting</i> to friends and peers, the majoriy of whom are unprofessional, do not have the expertise, and tend to provide problematic solutions.	

No.	Recommendations of the Survey Results	Remarks
2.	The work unit that handles communication, information and education (CIE) programs needs to evaluate the biases of "healthy people" and "good citizens" that make the content tend to be normative. For this reason, these units need to design their programs according to a human-centered perspective (a model of <i>neuro-develop-mental learning</i> addiction) along with measurable metrics that can be monitored <i>in real time</i> .	
3.	BNN needs to start budgeting and building Big Data infrastructure, and socialize it to other K/L/D to participate in filling out the database according to their perspective outputs, and work achievements as stipulated in the Presidential Instruction No. 2/2020 on RAN P4GN.	
4.	BNN needs to invest in the development of <i>e-learning</i> content (and not just YouTube videos) to provide up-to-date understanding of drugs in a more systematic way. The content can be differentiated according to the audience: officials/apparatus, community, or high school/university students. BNN can also involve universities to build a platform of Learning Management System for <i>e-learning</i> .	
5.	Continuing no. 4, BNN is recommended to immediately compile practical guidelines, even technical assistance to agencies and apparatus in the regions to formulate programs, budgets, and implementation of P4GN programs in their regions. This effort can be carried out simultaneously offline and with <i>e-learning</i> content guidelines that can be accessed at any time and from anywhere.	
6.	The problem of financing P4GN in the region is often constrained, apart from the deficit of the regional head's <i>good will</i> and the limitations of APBD (Region's Budget). This study recommends BNN to explore the possibility of utilizing the Deconcentration/Assistance Task Fund and the Special Allocation Fund as stipulated in Law No. 23/2014 concerning Regional Government as legal channels for financing P4GN in the region. In the view of financial technocracy, and as a vertical institution (based on the Narcotics Law) BNN can develop these two forms of funds as an effort to make the P4GN program a success in the region.	

Recommendations of the Survey Result	Remarks
BNN needs to propose a review on the Cross-Border Identity Card (KLB) which is suspected to be frequently used to smuggle narcotics, especially at the land border posts. Placement of <i>surveillance cameras</i> at border posts that are connected to BNN <i>situation room</i> can also be considered.	
To prevent incidents that further confirm the "school of crime" theory, BNN needs to propose and oversee the correctional policy at the Directorate General of Correction, Ministry of Law and Human Rights to include detainees and convicts suspected and accused of being dealers and/or being part of the cartel to maximum security prisons separated from other prisoners.	
Regarding the Integrated Assessment Team (TAT) which often causes controversy due to the many approaches that are criminal centric rather than rehabilitation centric, BNN needs to start considering to explicitly put the spirit of prevention and rehabilitation as contained in the Narcoics Law and SEMA 4/2020. This is expected to reduce the ambiguity that is often a source of controversy among law enforcement officials in determining the outcome of the assessment.	
In an effort to revise the Narcotics Law, this study recommends guarding several issues, including the international and strategic <i>mindset</i> of the formulation, prevention orientation, standardization of rehabilitation, strict definition for abusers/traffickers/smugglers/syndicates, coordination between region and center, involvement of the international scientific world disciplines (psychological, social and medical), intra- and inter- K/L/D relationship, regional financing strategies, and program imperatives based on measurable results. This study also recommends incorporating the term 'active resilience and defense' into the new law so that the <i>mindset</i> and programs it carries can last a long time and are relatively consistent with institutional dynamics.	
	BNN needs to propose a review on the Cross-Border Identity Card (KLB) which is suspected to be frequently used to smuggle narcotics, especially at the land border posts. Placement of surveillance cameras at border posts that are connected to BNN situation room can also be considered. To prevent incidents that further confirm the "school of crime" theory, BNN needs to propose and oversee the correctional policy at the Directorate General of Correction, Ministry of Law and Human Rights to include detainees and convicts suspected and accused of being dealers and/or being part of the cartel to maximum security prisons separated from other prisoners. Regarding the Integrated Assessment Team (TAT) which often causes controversy due to the many approaches that are criminal centric rather than rehabilitation centric, BNN needs to start considering to explicitly put the spirit of prevention and rehabilitation as contained in the Narcoics Law and SEMA 4/2020. This is expected to reduce the ambiguity that is often a source of controversy among law enforcement officials in determining the outcome of the assessment. In an effort to revise the Narcotics Law, this study recommends guarding several issues, including the international and strategic mindset of the formulation, strict definition for abusers/traffickers/smugglers/syndicates, coordination between region and center, involvement of the international scientific world disciplines (psychological, social and medical), intra- and inter- K/L/D relationship, regional financing strategies, and program imperatives based on measurable results. This study also recommends incorporating the term 'active resilience and defense' into the new law so that the mindset and programs it carries can last a long time and are relatively consistent with institutional

Source: Survey on the Strategy Design of Active Defense in the Prevention of Illicit Drug Trafficking in the year 2020. BNN-Bhayangkara University, 2021

B. PARTNERSHIP MODEL OF A STUDY DEVELOPMENT ON A COMMUNITY EMPOWERMENT BASED P4GN ACTION PLAN IN THE YEAR 2020

1. Determining Purposively the Criteria for Survey Subjects

Table 1.3. Criteria for Determining Survey Subjects

Criteria	Remarks
Involvement in the Implementation of Presidential Instruction No. 6 year 2018	
Narcotics Prevalence Rate by Province	
Regional Special Characteristics	
	Involvement in the Implementation of Presidential Instruction No. 6 year 2018 Narcotics Prevalence Rate by Province

Source: Study on the Development of Partnership Model for P4GN Communty Empowerment Action Plan, year 2020 BNN – Padjadjaran Unversity, 2021

Table 1.4. Criteria for Determining Survey Subjects Based on Criterias of Inclusion and Exclusion

No.	Inclusion Criteria	No.	Exclusion Criteria
1.	Government Agency Subject	1.	Government Agency Subject
	 a. Listed as implementing P4GN in the Presidential Insstruction No. 6 of 2018 b. Government Agencies in the province are locations that are included in the high prevalence category. c. District government institutions are locations that have characteristics prone to narcotics trafficking, among others areas that are indicated to be centers of drug trafficking and with high population mobility. 		 a. Not explicitly listed as implementing P4GN in the Presidential Instruction No. 6 of 2018. b. Not included in areas with a high prevalence of narcotics
2.	The subject of anti-narcotics activist community groups. a. They have experience and activities in the prevention and treatment of narcotic victims b. Is a partner of the Provincial BNN in the implementation of P4GN	2.	The subject of the anti narcotics acitivist community is not a partner of the Provincial BNN

Source: Study on the Partnership Model for the P4GN Action Plan Based on Community Empowerment in 2020 BNN – Padjadjaran University, 2021

2. Survey Objectives/Targets and Subjects

Table 1.5. Survey Objectives/Targets

Objectives/Targets	Remarks
Public Health Office	
Education Office	
Social Service	
Office of Women and Children Empowerment	
Office of Labour	
Office of Youth and Sports	
National Political Unity Agency (Badan Kesbangpol)	
Regional Development Planning Agency (Bappeda)	
Office of Culture and Tourism	
National Police	
Attorney General Office	
Anti Narcotics Activists	
Provincial BNN	
Regional People's Representative Assembly (DPRD)	
Village Community Empowerment Agency	
Rehabilitation Hospital	
	Education OfficeISocial ServiceIOffice of Women and Children EmpowermentIOffice of LabourIOffice of Youth and SportsINational Political Unity Agency (Badan Kesbangpol)IRegional Development Planning Agency (Bappeda)IOffice of Culture and TourismINational PoliceIAttorney General OfficeIAnti Narcotics ActivistsIProvincial BNNIRegional People's Representative Assembly (DPRD)IVillage Community Empowerment AgencyI

Source: Study on the Partnership Model for the P4GN Action Plan Based on Community Empowerment, 2020 BNN-Padjadjaran University, 2021

Table 1.6. Survey Subject

No.	Province	Research Subject (Person)
1.	Bali	34
2.	West Kalimantan	34
3.	Aceh	44
4.	DKI Jakarta	40
	Total	152
Source:	Study on the Partnership Model for the P4GN Acti	on Plan Based on Community

Source: Study on the Partnership Model for the P4GN Action Plan Based on Community Empowerment, 2020 BNN-Padjadjaran University, 2021

3. Recommendations for the Study Results of the Community Empowerment-Based Partnership Model for P4GN Action Plan Development

abel 1	
No.	Recommendations for the Study Results
1. Reviewing the data <i>baseline</i> management, especially regarding the target groups of P4GN's programs. For example, using data from the National Team for the Acceleration of Poverty Reduction that can be done by dimensional response to explorit programs and the second secon	
	directing regions to submit requests for assistance by special national and regional teams such as the Development
	Acceleration Team in the Province. Utilization of data

network systems through formal and informal partnerships. This network system can be used to place P4GN issues on the priority ladder in the RPLMD, so that a solution on the complaints about budget polemics regarding P4GN collaborative activities can be found by involving the Regional Government Budget Team in accordance with the Transparency of Regional Government Budget Management as stipulated in Law No. 14 of 2008 about the Openness of Public Information - in exploring the possibility of crossbudgeting and in creating a special P4GN budget for items in the region. This can also open up opportunities for funding collaboration with P4GN activists in the realm of community institutions. 2. Improve policy-making capacity through the development of a prototype 'policy capacity coaching center' (Widianingsih, Riswanda, Patmisari, 2018) per province. The purpose is to increase decision-making capacity of Regional Heads, Regional Secretaries and key decision-making actors in the region in organizing data for accurate reference to baseline data, such as determining target beneficiaries of P4GN programs in the region through the use of selected data. The capacity of regional planners (echelon 3) is generally not at the strategic level or program designer. Heads of the OPD Division should be directed to explore the needs of the P4GN program supporters and the evaluation tools for implementing the program to be adjusted to the characteristics of their respective fields. The second recommendation can be operationalized by developing cooperation between BNN and the Regional Government through the Provincial BNN and/or Regency/City BNN, so that through the program of the *policy capacity* coaching centre or another similar capacity local governments can synergize with BNN in the implementation of P4GN National Action Plan, and improve its achievement performance.

Remarks

trict and City Plnners select key themes based on evidence t can be used to support P4GN. Thus the characteristics of al governments that have been acting as an executor of otegic programs directed by the Ministry of Home Affairs be upgraded to provide creative proposals for RAD P4GN djusting topography, demographics and local wisdom of h province, district, city and village –geospatial-based	
a integration. Sectoral-ego barriers in the formation of an egrated P4GN Team in the region can turn into aplementing each other's main duties and functions of ir respective services.	
e third Recommendation is also the basis for both BNN and al governments to evaluate and develop cooperation with ited parties that is based on the level of cooperation, rting from initial, temporary or permanent cooperation. ermanent partnership is developed for routine activities have a direct impact on the achievement of P4GN's formance targets.	
implementation of activities can also be carried out by izing various available <i>platforms</i> , both offline and online, ing into account the effectiveness of achieving its goals.	
nduct <i>re-profiling</i> of the P4GN target groups, such as the uping of abusers, not only based on professional groups, acational backgrounds, age and gender classifications, etc. also P4GN program interventions in the region based on exploration of casuistic academic studies. The <i>by-name-</i> <i>address profiling</i> base can be done by providing an egrated management information system up to the RT/RW el (Neighbourhood Association/Neighbourhood mmunity), meaning that environmental heads at RW/RT el, are given training and llimited access to complete the GN target group profiling. For example, the initiation of rt-based social intervention studies based on a religious proach can complement the annual prevalence survey.	
	a integration. Sectoral-ego barriers in the formation of an grated P4GN Team in the region can turn into plementing each other's main duties and functions of r respective services. third Recommendation is also the basis for both BNN and I governments to evaluate and develop cooperation with ted parties that is based on the level of cooperation, ting from initial, temporary or permanent cooperation. ermanent partnership is developed for routine activities ave a direct impact on the achievement of P4GN's ormance targets. implementation of activities can also be carried out by zing various available <i>platforms</i> , both offline and online, ng into account the effectiveness of achieving its goals. duct <i>re-profiling</i> of the P4GN target groups, such as the uping of abusers, not only based on professional groups, cational backgrounds, age and gender classifications, etc. also P4GN program interventions in the region based on exploration of casuistic academic studies. The <i>by-name- taddress profiling</i> base can be done by providing an grated management information system up to the RT/RW I (Neighbourhood Association/Neighbourhood munity), meaning that environmental heads at RW/RT I, are given training and llimited access to complete the N target group profiling. For example, the initiation of t-based social intervention studies based on a religious

Source: Study on the Partnership Model for the P4GN Action Plan Based on Community Empowerment 2020, BNN – Padjadjaran University, 2021

C. INDEX STUDY OF THE PREVENTION AND ERADICATION OF DRUG ABUSE AND ILLICIT TRAFFICKING IN 2020

1. Research Design and Data Resource

Table 1.8. Research Design and Data Source

No.	Research Design	Data Source
1.	This study uses a descriptive research design using quantitative data on the results of P4GN's performance carried out by BNN and BNNP. The quantitative data was collected using a data collection form containing columns of performance achievement carried out by BNN, BNNP and related agencies.	 Deputy of Eradication Deputy of Community Empowerment Deputy of Prevention Deputy of Rehabilitation Bureau of Human Resources and Principle Secretariat Organization General Bureau of the Principle Secretariat Provincial National Narcotics Board

Source: Study on the Index of the Prevention of Drug Abuse and Eradication in Illicit Drug Trafficking (P4GN), 2020 BNN- STIS Polytechnic Statistics Jakarta, 2021

Table 1.9. P4GN Index Measurement Document and Environmental Space

No.	P4GN Index Measurement Document	Environmental Space		
1.	National Narcotics Board LKIP of 2019	The study was conducted in		
2.	BNN Deputy of Eradication LKIP of 2019	2020 to calculate the P4GN index based on BNN's 2019		
3.	BNN Deputy of Rehabilitation LKIP of 2018	performance data. The 2020 P4GN index describes the		
4.	BNN Deputy of Prevention LKIP of 2019	condition for the successful performance of the P4GN		
5.	BNN Deputy of Rehabilitation LKIP of 2019	Program at Central and Provincial levels.		
6.	BNNP LKIP of 2019			
7.	Survey Results on Drug Abuse of 2019			
8.	Indonesia Drugs Report of the year 2019			
9.	Drug Information System			
Source: Index of Prevention and Eradication of Drug Abuse and Illicit Trafficking (P4GN) in 2020				

ource: Index of Prevention and Eradication of Drug Abuse and Illicit Trafficking (P4GN) in 2020 BNN-STIS Polytechnic Statistics Jakarta, 2021

2. Method of Index Calculation and Data Imputation

Table 1.10. Method of Index Calculation and Data Imputation

No.	Method of Index Calculation	Data Imputation
1.	The study on the preparation of the P4GN index adopted the formulation of the composite index described in the guidebook for index preparation published by the OECD entitled Handbook on Constructing Indicators Methodology and User Guide of the year 2008. This guidebook for preparing the index is used by every country in producing an index for official statistics. The calculation of the P4GN index is carried out according to the steps described in the manual, except for the data input.	The data used in the preparation of the P4GN index come from the BNN work unit. The collected data does not contain a <i>missing value</i> , and if the value is not available, it is the true condition in the field, so the imputation process is not carried out in this study.

Source: Study on the Index of Prevention and Eradication of Drug Abuse and Illicit Trafficking(P4GN) in the year 2020 BNN-STIS Polytechnic Statistics, Jakarta 2021

3. Recommendations on the Study Results Related to P4GN Index

Table 1.11. Recommendation on the Study Results

No.	Recommendation on the Study Results	Remarks
1.	A consistent and integrated data system must be a top priority to support the speed of policy analysis	
2.	The selected indicators must be maintained for the availability of data in the future continuation of index preparation in order to measure success.	
3.	Performance of each indicator should be further improved, for example in the variable of asset confiscation that has the lowest score per indicator.	
4.	The need for an alternative quality of each dimension by adjusting priority policies	
5.	The need for success indicators or targets for each activity that can be used as a reference for the score of the index compilers	

Source: Study on the Index of Prevention and Eradication of Drug Abuse and Illicit Trafficking in Drugs in 2020 BNN-STIS Polytechnic Statistics, Jakarta 2021

DEMAND REDUCTION DATA OF THE YEAR 2020

A. DRUG PRONE REGION IN 2020

Table 2.1. Drug-prone Region Based on Entryway Approach

No.	Province	Remarks
1.	Aceh	Entryway approach
2.	North Sumatera	Entryway approach
3.	Riau Islands	Entryway approach
4.	Riau	Entryway approach
5.	Palembang	Entryway approach
6.	West Kalimantan	Entryway approach
7.	North Kalimantan	Entryway approach
8.	Papua	Entryway approach
9.	Bali	Entryway approach

Source: BNN Deputy of Eradication, March 2021

Table 2.2. Drug-prone Regions in Indonesia

No.	BNNP	Tota I	Drug-prone Regions	Categoryi	Rmrk
1.	Aceh	6	Gp. Meunasah Baktrieng Kec. Krueng Barona Jaya	Danger	
			Gampong Paya Tenong Kec Montasik Kab Aceh Besar	Danger	
			Gampong Meureu Baro Kec Indrapuri Kab Aceh Besar	Same as above	
			Gampong Rukoh Kec Darussalam Kab Aceh Besar	S.a.a.	
			Gampong Lam Siteh Kec Darul Imarah Kab Aceh Besar	S.a.a.	
			Kemukiman Lamteuba Kec Seulimeum Kec Aceh Besar	S.a.a.	
	a. Banda Aceh	8	Gp. Tibang Kec. Syiah Kuala	s.a.a.	
			Gp. Alue Deah Teungoh Kec. Meuraxa	S.a.a.	
			Gp. Lamdingin Kec. Kuta Alam	S.a.a.	
			Gp. Sukaramai Kec. Baiturrahman	S.a.a.	
			Gp. Lam Ara Kec. Banda Raya	S.a.a.	
			Gampong Merduati Kec. Kuta Raja	S.a.a.	
			Gp. Blang Cut Kec. Lhueng Bata	S.a.a.	
			Gp. Emperom Kec. Jaya Baru	S.a.a.	
	b. South Aceh	7	Gampong Seunebok Keuranji Kec. Kota Bahagia	Alert	2021
			Gp. Lhok Sialang Rayeuk Kec. Pasie	Alert	2024
			Gp. Simpang Sibadeh Kec. Bakongan Timur	Danger	
			Gp. Silolo Kec. Pasie Raja	Danger	
			Gp. Paya Ateuk Kec. Pasie Raja	Danger	
			Gp. Lhok Sialang Rayeuk Kec. Pasie Raja	Alert	
			Gp. Panton Pawoh Kec. Labuhan Haji Barat	S.a.a.	
	c. Gayo Lues	7	Kp. Badak Kec. Dabun Gelang	S.a.a.	2021
			Kp. Singah Mulo Kec. Puteri Betung	S.a.a.	2022
			Kp. Rerebe Kec. Tripe Jaya	Same as abovet	2023
			Kp. Pertik Kec Pining	S.a.a.	
			Kp. Pining Kec Pining	S.a.a.	
			Kp. Suri Musara Kec Pantan Cuaca	S.a.a.	
			Kp. Gumpang Kec Putri Betung	S.a.a.	

lo.	BNNP	Ttl	Drug=prone region	Category	Rmrk
	d. Bireuen	11	Gp. Blang Samagadeng Kec. Pandrah Kab. Bireuen	Alert	2021
			Gp. Balee Daka Kec. Plimbang Kab. Bireuen	S.a.a.	2021
			Geodong Alue Kec. Kota Juang	S.a.a.	2021
			Darul Aman Kec. Peusangan Selatan	S.a.a.	2021
			Arongasn Kec. Sp. Mamplam	S.a.a.	2021
			Gp. Kuala Jeumpa Kec. Jeumpa Kab. Bireuen	S.a.a.	
			Gp. Seuneubok Plimbang Kec. Plimbang Kab. Bireuen	S.a.a.	
			Gp. Cot Geurendong Kec. Jeumpa Kab. Bireuen	S.a.a.	
			Gp. Moen Keuleyu Kec. Ganda Pura Kab. Bireuen	S.a.a.	
			Gp. Cureh Baroh Kec. Pandrah Kab. Bireuen	S.a.a.	
			Gp. Alue Buya Pasie Kec. Jangka Kab. Bireuen	S.a.a.	
	e. Aceh Tamiang	11	Gp. Rantau Pakam Kec. Bendahara	S.a.a.	
	e. Acen rannang	11	Gp. Cinta Raja Kec. Bendahara	S.a.a.	
			Gp. Tanjung Keramat Kec. Banda Mulia	S.a.a.	
			Gp. Dalam Kec Karang Baru	S.a.a.	-
			Gp. Alur Nunang Kec. Banda Mulia	Alert	
			Gp. Matang Seping Kec. Banda Seping	Alert	
			Gp. Pusung Kapal Kec. Seruway	Danger	
			Gp. Raja Tuha Kec. Manyak Payed	S.a.a.	
			Gp. Kota Lintang Kec. Kota Kuala Simpang Kab. Aceh Tamiang	S.a.a.	
			Gp. Perdamaian Kec. Kota Kuala Simpang Kab. Aceh Tamiang	S.a.a.	
			Gp. Kota Kuala Simpang Kec. Kota Kuala Simpang Kec. Kuala Simpang	S.a.a.	
	f. Pidie	3	Gp. Krueng Lala Kec. Mila Kab. Pidie	S.a.a.	
			Gp. Andeu Kec. Mila Kab. Pidie	S.a.a.	
			Keude Garot Kec. Indrajaya Kab. Pidie	S.a.a	
	g. Langsa	6	Gp. Meurandeh Aceh Kec. Langsa Lama Kota Langsa	Alert	2021
	88		Gp. Alue Beurawe Kec. Langsa Kota Kota Langsa	S.a.a.	2023
			Gp. Blang Pasee Kec. Langsa Kota, Kota Langsa	S.a.a.	2023
			Gp Sungai Paoh Pusaka Kec. Langsa Barat Kota Langsa	S.a.a.	2022
			Gp. Blang Seunibong Kec. Langsa Kota, Kota Langsa	S.a.a.	2022
			Sungai Lueng Kec Langsa Timur	S.a.a.	2024
	h. Lhokseumawe	26	Gp. Ule Blang Mane Kec. Blang Mangat		2024
	II. LIIOKSeumawe	20	Gp. Baloi Kec. Blang Mangat	Danger S.a.a.	2021
			Gp. Kuala Kec. Blang Mangat	S.a.a.	2021
			Gp. Blang Weu Baroh Kec. Blang Mangat	S.a.a.	2021
			Gp. Tanjong Meunye Kec. Jambo Aye	S.a.a.	2021
			Gp. Keulilee Kec. Nibong	S.a.a.	2021
			Keude Arun Kec. Syamtalira Aron	S.a.a.	2021
			Gp. Beunot Kec. Syamtalira Aron	S.a.a.	2021
			Keude Kr. Gukuh Kec. Dewantara	S.a.a.	2021
			Gp. Baroh Kuta Bate Kec. Meurah Mulia	S.a.a.	2021
			Gp. Geulumpang Kec. Meurah Mulia	S.a.a.	2021
			Gp. Paya Dua Kec. Banda Baro	S.a.a.	2021
			Gp. Kuala Cangkoi Kec. Lapang	S.a.a.	2021
			Gp.Binjee Kec. Nisam	S.a.a.	2021
				S.a.a.	2021
			Gp. Keutapang Kec. Nisam		
			Kuta Lhoksukon Kec. Lhoksukon	S.a.a.	2021
			Gp. Meunasah Mee Kec. Muara Dua Kota Lhokseumawe	Alert	
			Gp. Padang Sakti Kec. Muara Satu Kota Lhokseumawe	S.a.a.	
			Gp. Meunasah Blang Kec. Muara Dua Kota Lhokseumawe	S.a.a.	
			Gp. Meunasah Alue Kec. Muara Dua Kota Lhokseumawe	S.a.a.	
			Gp. Keude Aceh Kec. Banda Sakti Kota Lhokseumawe	S.a.a.	
			Gp. Cot Mamplam Kec. Muara Dua Kota Lhokseumawe	Alert	
			Gp. Meunasah Manyang Kec. Muara Dua Kota Lhokseumawe	S.a.a.	
			Gp. Ujong Blang Kec. Banda Sakti Kota Lhokseumawe	S.a.a.	
			Gp. Blang Panyang Kec. Muara Satu Kota Lhokseumawe	S.a.a.	
			Gp. Ujong Pacu Kec. Muara Satu Kota Lhokseumawe	S.a.a.	1

	i. Pidie Jaya j. Sabang	5	Desa Menasah Raya Kec. Jangka Buya	Danger	2023
			Lueng Bimba Kec. Meurah Dua	Danger	
			Desa Meuraksa Barat Kec. Meureudu	Danger	
			Desa Drien Tujoh Kec. Bandar Dua	Danger	
			Desa Alue Mee Kec. Bandar Dua	Alert	
	j. Sabang	1	Gp. Cot Ba'U Kec. Sukajaya Kota Sabang	Alert	
2.	North Sumatera	21	Kel. Babura, Kec. Medan Sunggal	Alert	
			Kel. Sunggal, Kec. Medan Sunggal	Danger	
			Kel. Sei Sikambing, Kec. Medan Sunggal	Danger	
			Kel. Amplas, Kec. Medan Amplas	S.aa.	2021
			Kel. Harjosari I, Kec. Medan Amplas	S.a.a.	
			Kel. Tanjung Gusta, Kec. Medan Helvetia	S.a.a.	
			Kel. Petisah Hulu, Kec. Medan Baru	S.a.a.	
			Kel. Padang Bulan, Kec. Medan Baru	S.a.a.	
			Kel. Dwi Kora, Kec. Medan Helvetia	S.a.a.	
			Kel. Pulo Brayan, Kec. Medan Brayan	S.a.a.	
			Kel. Kesawan, Kec. Medan Barat	S.a.a.	
			Kel. Pasar Baru, Kec. Medan Kota	S.a.a.	
			Kel. Teladan Barat, Kec. Medan Kota	S.a.a.	
			Kel. Bantan, Kec. Medan Tembung	S.a.a.	
			Kel. Tembung, Kec. Medan Tembung	S.a.a.	
			Kel. Gaharu, Kec. Medan Timur	S.a.a.	
			Kel. Durian, Kec. MedanTembung	S.a.a.	
			Kel. Madras Hulu, Kec. Medan Polonia	S.a.a.	
			Kel. Polonia, Kec. Medan Polonia	S.a.a.	
			Kel. Belawan I, Kec. Medan Belawan	S.a.a.	
			Kel. Tegal Sari Mandala II, Kec. Medan Denai	Alert	
	a. Deli Serdang	5	Desa Tembung, Kec. Percut Sei Tuan	Danger	
			Desa Bandar Klipah, Kec. Percut Sei Tuan	Danger	
			Desa Sampali, Kec. Percut Sei Tuan	S.a.a.	
			Desa Sei Rotan, kec. Percut Sei Tuan	S.a.a.	
			Desa Sekip, Kec. Lubuk Pakam	S.a.a.	2021
	b. Tanjung Balai	3	Kel. Perjuangan, Kec. Teluk Nibung	S.a.a.	
			Kel. Tanjung Balai Kota III, Kec. Tanjung Balai Utara	S.a.a.	
			Kel. Sijambi, kec. Datuk Bandar	S.a.a.	
	c. Mandailing Natal	18	Kel. Kota Siantar, Kec. Panyabungan	S.a.a.	2021
			Desa Sopo Batu, Kec. Panyabungan	S.a.a.	
			Desa Rao Rao Dolok, Kec. Tambangan	S.a.a.	
			Desa Rao Rao Lombang, Kec. Tambangan	S.a.a.	
			Desa Simangambat, Kec. Tambangan	S.a.a.	
			Desa Pardomuan, Kec. Panyabungan Timur	S.a.a.	
			Desa Huta Tinggi, Kec. Panyabungan Timur	S.a.a.	
			Desa Huta Bangun, Kec. Panyabungan Timur	S.a.a.	
			Desa Banjar Lancat, Kec. Panyabungan timur	S.a.a.	
			Desa Padang Laru, Kec. Panyabungan Timur	S.a.a.	
			Desa Sikara-kara II, Kec. Natal	S.a.a.	
			Kel. Pasar II Natal, Kab. madina		
				S.a.a.	
			Desa Setia Karya, Kec. Natal	S.a.a.	
			Desa Huraba, Kec. Siabu	S.a.a.	
			Desa Lumban Dolok, Kec. Siabu	S.a.a.	
			Desa Sinonoan, Kec. Siabu	S.a.a.	
			Desa Kampung baru, Kec. Lingga Bayu	S.a.a.	
			Kel. Simpang Gambir Kec. Lingga Bayu	S.a.a.	

No.	BNNP	TTL	Drug-prone Regions	Category	Rmr
	d. Serdang Bedagai	5	Kel. Simpang Tiga Pekan, Kec. Perbaungan	Danger	
			Kp. Sipirok Kec. Parbaungan	Danger	
			Simpang Obang Abing, Kec. Perbaungan	S.a.a.	
			Desa Nagur, Kec. Tanjung beringin	S.a.a.	
			Desa Sialang Buah, Kec. Teluk Mengkudu	S.a.a.	
	e. Gunung Sitoli	1	Kel. Pasar, Kota Gunung Sitoli	S.a.a.	
		1	Kel. Banjar, Kec. Siantar Barat	S.a.a.	
		1	Kel. Perdagangan I, Kec. Bandar	S.a.a.	
3.		2	Kel Rawang Kec. Padang Selatan	S.a.a.	
			Kel Tanjung Aua Nan XX, Kec Lubuk Begalung	S.a.a.	
	a. Pavakumbuh	2	Kel Ibuh Kec. Payakumbuh Barat	S.a.a.	
			Kel. Parit Rantang, Kec Paya Kumbuh Barat	S.a.a.	
	b Sawah Lunto	2	Desa Sikalang, Kec. Talawi	S.a.a.	
	5. Sawan Eanto	-	Desa Lunto Timur, Kec. Silungkang	S.a.a.	
	c Solok	3	Nagari Salayo, Kec. Kubung	S.a.a.	
	C. 3010K		Nagari Koto Baru, Kec. Kubung	S.a.a.	
			Nagari kuto Gadang Koto Anau	S.a.a.	
	d West Basaman	2	Nagari Kinali, Kec. Kinali		
	u. west Pasaman	2	Nagari Kapa, Kec. Luhak Nan Duo	S.a.a. S.a.a.	
4	Demeloulu				
4.	вепдкији	8	Kel. Panorama, Kec. Singaran Pati, Kota Bengkulu	S.a.a.	
			Kel. Sumber Jaya, Kec. Kampung Melayu, Kota Bengkulu	S.a.a.	2024
			Kel. Sawah Lebar, Kec. Ratu Agung, Kota Bengkulu	S.a.a.	2021
			Desa Lubuk Alai, Kec. Sindang Beliti Ulu, Kab. Rejang Lebong	S.a.a.	
			Desa Tanjung Sanai, Kec. Padang Ulak Tanding, Kab. Rejang Lebong	S.a.a.	
			Desa Kepala Curup, Kec. Binduriang, Kab. Rejang Lebong	S.a.a.	
			Desa Manau IX I, Kec. Padang Guci Hulu, Kab. Kaur Kawasan	S.a.a.	
			Desa Manau IX II, Kec. Padang Guci Hulu, Kab. Kaur	S.a.a.	
5.	South Sumatera	8	Desa Ulak Jermun Kec. SP. Padang Kab. OKI	Alert	
			Desa Tanjung Sejaro Kec. Inderalaya Kab. Ogan Ilir	Alert	
			Desa Sungai Medang Kec. Cambai Kab. Prabumulih	S.a.a.	
			Desa Semangus Baru Kec.Muara Lakitan Kab.Musi Rawas	S.a.a.	
			Kel. Jayaloka Kec. Tanjung Kupang Kab. Empat Lawang	S.a.a.	
			Kel. Tebat Giri Indah kec. Pagaralam Selatan Kab. Pagaralam	S.a.a.	2021
			Desa Parjito Kec. Gunung Megang Kab. Muara Enim	S.a.a.	
			Desa Muncak Kabau Kec. Bangsa Raja Kab. OKU Timur	S.a.a.	
6.	Riau Islands	9	Kel. Tj. Sari Kec. Belakang Padang Batam	S.a.a.	2021
and a			Kel. Sakanak Raya Kec. Belakang Padang Batam	S.a.a.	2021
			Kel. Tj. Uma Kec. Lubuk Baja Batam	S.a.a.	2021
			Kel. Kamp. Panglong/Kamp. Melayu Kec. Nongsa Batam	S.a.a.	2022
			Desa Niur Kecamatan Moro Karimun	S.a.a.	2022
			Kel. Tj Unggat Kec. Bukit Bestari, Kota Tj. Pinang	S.a.a.	2022
			Kel. Tj Riau, Kecamatan Sekupang Batam	S.a.a.	2023
			Kel. Kampung Bugis Kec. Tj Pinang Kota, Kota Tj. Pinang	S.a.a.	2023
			Kel. Sungai Pasir, Kec. Meral, Kab. Karimun	S.a.a.	2023
7.	Bangka Belitung	6	Kel. Pasir Putih Kec. Bukit Intan, Kota Pangkalpinang		2024
/.	bangka belitung	0	Kp. Nelayan, Kel.Sungailiat, Kec.Sungailiat, Kab. Bangka	Danger Danger	2021
			Kp. Sukadamai, Kel. Ketapang, Kec. Toboali, Kab. Bangka	Danger	2021
			Selatan	ounger	
			Kel. Tanjung, Kec. Muntok, Kab. Bangka Barat	Danger	
			Desa Kurau Timur, Kec. Koba, Kabupaten Bangka Tengah	Danger	
			Kel. Kp. Damai, Kec. Tanjung, Kabupaten Belitung.	Alert	

No.	BNNP	TTL	Drug Prone Regions	Category	Rmrk
8.	Riau	29	Kel. Kampung Dalam, Kota Pekanbaru	Danger	
			Kel. Tanah Datar (Pangeran Hidayat), Kota Pekanbaru	Danger	2021
			Desa Seberang Taluk, Kec Kuantan Tengah, Kab. Kuantan Singingi	Danger	
			Desa Talontam, Kec Benai, Kab. Kuantan Singingi	Alert	
			Kelurahan Laksamana, Kota Dumai	Danger	
			Kelurahan Lubuk Gaung, Kota Dumai	Danger	
			Kelurahan Pelintung, Kota Dumai	Danger	
			Kelurahan Purnama, Kota Dumai	Alert	
			Kelurahan Buluh Kasap, Kota Dumai	Danger	
			Kelurahan Tembilahan Kota, Kab. Indragiri Hilir	Danger	
			Kelurahan Tagaraja, Kab. Indragiri Hilir	S.a.a.	
			Kelurahan Perawang (Desa Indah Kasa), Kab.Siak	S.a.a.	
			Kelurahan Kandis Kota (Desa Surya Minang), Kab.Siak	S.a.a.	
			Kel. Kambesko Kec. Rengat, Kab. Indragiri Hulu	S.a.a.	
			Kel. Candi Rejo, Kab. Indragiri Hulu	S.a.a.	
			Desa Bagan Hulu, Kab Rokan Hilir	S.a.a.	
			Desa Bahtera Makmur, Kab Rokan Hilir	S.a.a.	
			Desa Senggoro, Kab. Bengkalis	S.a.a.	
			Desa Kelapati, Kab.Bengkalis	S.a.a.	
			Desa sei Pakning, Kab. Bengkalis	S.a.a.	
			Kelurahan Selatpanjang Kota, Kab. Meranti	S.a.a.	
			Kelurahan Selatpanjang Timur, Kab. Meranti	S.a.a.	
			Desa Baru,Kab. Kampar	S.a.a.	
			Desa Kubang Jaya, Kab. Kampar	S.a.a.	
			Kel. Langgini, Kab. Kampar	S.a.a.	
			Kel. Ujung Batu,Kab. Rohul	S.a.a.	
			Desa Mahato, Kab. Rohul	S.a.a.	
			Kel. Sorek, Kabupaten Pelalawan	Alert	
			Kel. Palas, Kabupaten Pelalawan	Alert	
9.	Jambi	11	Desa Rambahan, Kec. Sumai, tebo	Danger	
			Desa Mandiangin Dalam, Kec. Mandiangin, Kab.Sarolangun	S.a.a.	
			Kel. Tungkal Dua, Kec.Tungkal Ilir Kab.Tanjung Jabung Barat	S.a.a.	
			Desa Pulau Kayu Aro, Kec.Sekernan, Kab.Muaro Jambi	S.a.a.	
			Kel. Legok, Kec. Danau Sipin, Kota Jambi	S.a.a.	2021
			Kel.Olak Kemang, Kec.Danau Teluk, Kota Jambi	S.a.a.	
			Kel. Kembang Paseban, Kec. Mersam, Kab. Batang Hari	S.a.a.	
			Kel. Pasar Baru Kec. Tembesi, Kab. Batang Hari	S.a.a.	
			Kel. Kampung Laut, Kec.Kuala Tungkal, Kab.Tanjung Jabung Timur	S.a.a.	
			Desa Pelayang, Kec. Tanah Tumbuh Kab. Bungo	Alert	
			Desa Koto Tuo, Kec. Depati Tujuh, Kab. Kerinci	Alert	
10.	Lampung	12	Kel. Jagabaya II Kec. Way Halim Kota Bandar Lampung	Alert	2021
	ALCONTROL WOW		Kel. Kaliawi Kec. Tanjung Karang Pusat Kota Bandar Lampung	Danger	
			Kel. Panjang Utara Kec. Panjang Kota Bandar Lampung	Danger	
			Kel. Pasir Gintung Kec. Tanjung Karang Pusat Kota	S.a.a.	
			Bandar Lampung	5.0.0.	
			Kel. Keteguhan Kec. Teluk Betung Timur Kota Bandar Lampung	S.a.a.	
			Kel. Negeri Olok Gading Kec. Teluk Betung Barat Kota Bandar Lampung	S.a.a.	
			Kel. Bakung, Kec. Teluk Betung Barat Kota Bandar	Alert	
			Lampung Kel. Gedong Pakuon, Kec. Teluk Betung Selatan, Bandar Lampung	Alert	
			Kel. Sukajawa Baru, Kec. Tanjung Karang Barat, Bandar Lampung	Alert	
			Kel. Penengahan, Kecamatan Kedaton, Bandar Lampung	Alert	
			Kel. Sidodadi, Kecamatan Kedaton, Bandar Lampung	Alert	
			Kel. Perumnas Way Halim, Kecamatan Way Halim, Bandar Lampung	Aert	

No.	BNNP	TTL	Drug-prone Regions	Category	Rmrk
	a. Mesuji	4	Desa Wiralaga I, Kecamatan Mesuji, Kabupaten Mesuji	Alert	
			Desa Wiralaga II, Kecamatan Mesuji, Kabupaten Mesuji	Alert	
			Desa Pemanggilan, Kecamatan Natar, Lampung Selatan	Danger	
			Desa Bakauheni, Kec. Bakauheni, Lampung Selatan	Danger	2021
	b. Way Kanan	5	Kel. Blambangan Umpu, Kec. Blambangan Umpu, Kab. Way Kanan	Alert	
			Kamp. Banjar Agung, Kec. Baradatu, Kab. Way Kanan	Alert	
			Kamp. Gunung Labuhan, Kec. Gunung Labuhan, Kab. Way Kanan	S.a.a.	
			Kamp. Bukit Gemuruh, Kec. Way Tuba, Kab. Way Kanan	S.a.a.	
			Kamp. Negeri Baru, Kecamatan Blambangan Umpu, Kab. Way Kanan	S.a.a.	2021
	c. East Lampung	2	Desa Maringgai, Kec. Labuhan Maringgai, Kab. East Lampung	S.a.a.	
			Muara Gading Mas, Kec. Labuhan Maringgai, Kab. East Lampung	S.a.a.	
	d. Tanggamus	2	Kel. Pasar Madang Kecamatan Kota Agung Barat Kab. Tanggamus	Alert	
			Pekon/Desa Sinar Banten Kec. Talang Padang Kab. Tanggamus	S.a.a.	2021
	e. Metro City	3	Kel. rahan Iring Mulyo, Kec. East Metro Kota Metro	S.a.a.	2021
			Kel. Mulyojati, Kec. West Metro Kota Metro	S.a.a.	
			Kel. Hadimulyo Barat, Kec.Central Metro Kota Metro	S.a.a.	
11.	Banten	19	Kel. Sangiang Jaya Kec. Priuk Kota Tangerang	Danger	2021
			Kel. Pondok BendaSouth Tangerang	Alert	
			Kel. Benda Baru South Tangerang	Alert	
			Kel. Pondok Cabe South Tangerang	S.a.a.	
			Kel. Jombang South Tangerang	S.a.a.	
			Kel. sawah baru South Tangerang	S.a.a.	
			Kel. Mekarsari, Kota Cilegon	S.a.a.	
			Kel. Serang Kota Serang	S.a.a.	
			Kel. Kagungan Kota Serang	S.a.a.	
			Kel. Benda, Kec. Benda Kota Tangerang	S.a.a.	
			Kel. Cikokol, Kec. Tangerang, Kota Tangerang	S.a.a.	
			Kel. rahan Sukasari, Kec. Tangerang Kota Tangerang	S.a.a.	
			Kel. Tanah Tinggi, Kec Tangerang, Kota Tangerang	S.a.a.	
			Kel. Cibodas sari. Kec. Karawaci Kota Tangerang	S.a.a.	
			Kel. Karawaci Baru, Kec. Karawaci, Kota Tangerang	s.a.a.	
			Kel. Cibodas, Kec. Karawaci Kota Tangerang	S.a.a.	
			Kel. Cipondoh Makmur, Kec. Cipondoh Kota Tangerang	S.a.a.	
			Taman Royal, Kel. Poris Plawad Utara Kec. Cipondoh Kota Tangerang	S.a.a.	
			Kel. Cipondoh Kec Cipondoh Kota Tangerang	S.a.a.	
12.	DKI Jakarta				
	a. West Jakarta	12	Kel. Duri Kosambi	S.a.a.	
			Kel. Kapuk	S.a.a.	
			Kel. East Cengkareng	S.a.a.	
			Kel. Rawa Buaya	S.a.a.	
			Kel. West Cengkareng	Alert	
			Kel. Kedaung Kali Angke Kel. Slipi	S.a.a. S.a.a.	
			Kel. Palmerah	S.a.a.	
			Kel. Kemanggisan	S.a.a.	
			Kel. South Kota Bambu	S.a.a.	-
			Kel. North Kota Bambu	S.a.a.	
			Kel. Jati Pulo	S.a.a.	1

lo.	BNNP	TTL	Drug=prone Region	Category	Rmrk
	b. Central Jakarta	22	Kel. Tanah Tinggi	Alert	
	b. Central Jakarta		Kel. Galur	Alert	
			Kel. Kampung Rawa	Alert	
			Kel. Johar Baru	S.a.a.	
			Kel. Menteng	S.a.a.	
			Kel. Gondangdia	S.a.a.	
			Kel. Pegangsaan	S.a.a.	
			Kel. Cikini	S.a.a.	
			Kel. Kebon sirih	S.a.a.	
			Kel. Pasar Baru	S.a.a.	
			Kel. Kartini	S.a.a.	
			Kel. South Mangga Dua	S.a.a.	
			Kel. North Gunung Sahari	S.a.a	
			Kel. Sawah besar	S.a.a.	
			Kel. Karang Anyar	S.a.a.	
			Kel. Petamburan	S.a.a.	
			Kel. Karet Tengsin	S.a.a.	
			Kel. Kebon Melati	S.a.a.	
			Kel. Kampung Bali	S.a.a.	
			Kel. Kebon kacang	S.aa	
			Kel. Bendungan Hilir	S.a.a.	
			Kel. Gelora	S.a.a.	
	c. North Jakarta	16	Kel. Pejagalan	S.a.a.	
			Kel. Penjaringan	S.a.a.	
			Kel. Pluit	S.a.a.	
			Kel. Ancol	Sa.a.	
			Kel. East Pademangan	S.a.a.	
			Kel.West Pademangan	S.a.a.	
			Kel. Warakas	S.a.a.	
			Kel. North Tugu	S.a.a.	
			Kel. South Tugu	S.a.a.	
			Kel. North Rawa Badak	S.a.a.	
			Kel. South Rawa Badak	S.a.a.	
			Kel. Koja	S.a.a.	
			Kel. Kalibaru	S.a.a.	
			Kel. Cilincing	S.a.a.	
			Kel. West Kelapa Gading	S.a.a.	
		16	Kel. Pegangsaan Dua	S.a.a.	
	d. East Jakarta		Kel. Pulogadung	S.a.a.	
			Kel. Jatinegara Koum	S.a.a.	
			Kel. Kebon Manggis	S.a.a.	
			Kel. South Utan Kayu	S.a.a.	
			Kel. Kampung Melayu	S.a.a.	
			Kel. North Cipinang	S.a.a.	
			Kel. Bidara Cina	S.a.a.	
			Kel. Kramat Jati	S.a.a.	
			Kel. Cawang	S.a.a.	
			Kel. Cililitan	Alert	
			Kel. Kalisari	Alert	
			Kel. Pulogebang	S.a.a.	
			Kel. East Cakung	S.a.a.	
			Kel. Penggilingan	S.a.a.	
			Kel. Pondok Kelapa	S.a.a.	
			Kel. Pinang Ranti	S.a.a.	

No.	BNNP	ΠL	Drug-prone Region	Category	Rmrk
			Kel. Kebon Pala	Alert	ĺ.
			Kel. Makassar	S.a.a.	
			Kel. Pondok Rangon	S.a.a.	
			Kel. Ceger	S.a.a.	
			Kel. Munjul	S.a.a.	
			Kel. Lubang Buaya	Danger	
			Kel. Cibubur	Alert	
			Kel. Ciracas	S.a.a.	
	e. South Jakarta	2	Kel. Manggarai	S.a.a.	
			Kel. South Manggarai	S.a.a.	
13.	West Java	22	Desa Golat Kec. Panumbangan Kab. Ciamis	S.a.a.	
			Kel. Kebon Jeruk Kec. Andir Kota Bandung	S.a.a.	
			Desa Cintamulya Kec. Jatinangor Kab. Sumedang	Danger	
			Desa Jatisari Kec. Tanjungsari Kab. Sumedang	S.a.a.	
			Desa Sindang Pakuwon Kec. Cimanggung Kab.		
			Sumedang	S.a.a.	
			Kel. Situ Kec. Sumedang Utara Kab. Sumedang	S.a.a.	
			Kel. Kota Kulon Kec.South Sumedang Kab. Sumedang	Alert	
			Desa Pamulihan Kec. Pamulihan Kab. Sumedang	Alert	
			Desa Tanjungrasa Kidul Kec. Patokbeusi Kab. Subang	Danger	
			Desa Sukamandi Jaya Kec. Ciasem Kab. Subang	S.a.a.	
			Desa Mulya sari Kec. Pamanukan Kab. Subang	S.a.a.	
			Kel. Karang Anyar Kec. Subang Kota Kab. Subang	S.a.a.	
			Kec. Pusanagara Kab. Subang	S.a.a.	
			Desa Cibolang Kaler Kec. Cisaat Kab. Sukabumi	Alert	-
			Desa Cibatu Kec. Cisaat Kab. Sukabumi	Alert	
			Desa Cisaat Kec. Cisaat Kab. Sukabumi	Alert	2021 (Use
					the grant budget of the Sukabumi Regency Revenue Budget)
			Kel. Kasepuhan Kec. Lemahwungkup Kota Cirebon	Alert	
			Desa Cihideung Kec. Parompong Kab. Bandung Barat	Alert	2021
			Kel. rahan Sukagalih Kec. Sukajadi Kota Bandung	Danger	
			Desa Tenjolaya Kec. Cicurug Kab. Sukabumi	Danger	
			Kel.Pelabuhan Ratu Kec.Pelabuhan Ratu Kab.Sukabumi	Danger	
			Desa Haur Geulis Kec. Haur Geulis Kab. Indramayu	Alert	2021
14.	Central Java	18	Kel. Kalibanteng Kulon, Kec. Semarang Barat, Kota Semarang	Danger	2021
			Kel. Salaman Mloyo, Kec. Semarang Barat, Kota Semarang	Danger	2021
			Kel. Sidakaya, Kec. Cilacap Selatan, Kab. Cilacap	Danger	
			Kel. Bandarharjo, Kec. Semarang Utara, Kota Semarang		2021
			Desa Denasri Kulon, Kec. Batang, Kab. Batang	Danger	2021
				Danger	
			Kelurahan Kauman, Kec. Batang, Kab. Batang	Danger	
			Kel. Tlogosari Kulon, Kec. Pedurungan, Kota Semarang	Alert	
			Kel. Palebon, Kec. Pedurungan, Kota Semarang	Alert	
			Kel. Temanggung II, Kec./Kab. Temanggung	Danger	
			Kel. Jampiroso, Kec./Kab. Temanggung	Danger	
			Kel. Krobokan, Kec. Semarang Barat, Kota Semarang	S.a.a.	-
			Kel. Bangetayu Kulon, Kec. Genuk, Kota Semarang	S.a.a.	
			Kel. Rejosari, Kec. Semarang Timur, Kota Semarang	S.a.a.	
			Kel. Bojongsalaman, Kec. Semarang Barat, Kota Semarang	S.a.a.	
			Desa Sumberejo, Kec. Kaliwungu, Kab. Kendal	S.a.a.	
			Kel.Teluk, Kec. Purwokerto Selatan, Kab. Banyumas	S.a.a.	
			Desa Ledug, Kec. Kembaran, Kab. Banyumas	S.a.a.	

No.	BNNP	TTL	Drug-prone Region	Category	Rmrk
15.	DI Yogyakarta	6	Desa Wonokerto, Kec. Turi, Kab. Sleman	Alert	1
			Desa Margoagung, Kec. Seyegan, Kab. Sleman	Alert	
				S.a.a.	
			Desa Caturtunggal, Kec. Depok, Kab. Sleman	S.a.a.	
			Desa Maguwoharjo, Kec. Depok, Kab. Sleman	S.a.a.	
				S.a.a.	2021
16.	East Java				
	DI Yogyakarta 6 Desa Wonokerto, Kec. Turi, Kab. Sleman Alert Desa Margoagung, Kec. Seyegan, Kab. Sleman Alert Desa Caturtunggal, Kec. Depok, Kab. Sleman S.a.a. Desa Maguwoharjo, Kec. Depok, Kab. Sleman S.a.a. Desa Maguwoharjo, Kec. Depok, Kab. Sleman S.a.a. Desa Maguwoharjo, Kec. Depok, Kab. Sleman S.a.a. Desa Banguntapan, Kec. Banguntapan, Kab. Bantul S.a.a. East Java Kel. Ngaglik, Kec. Batu, Kota Batu S.a.a. a. Batu Z Kel. Ngaglik, Kec. Batu, Kota Batu S.a.a. b. Biltar 1 Desa Penataran, Kec. Nlegok, Kab. Blitar Danger c. Gresik 2 Desa Sidojangkung, Kec. Menganti, Kab. Gresik Alert d. Kab. Kediri 1 Desa Gedangsewu, Kec. Pare, Kab. Kediri Alert e. Kab. Malang 4 Desa Dampit, Kec. Jondanglegi, Kab. Malang Danger Desa Sanjararum, Kec. Singosari, Kab. Malang Danger Desa Sanjararum, Kec. Ketaning Alert g. Malang 1 Kel. Kota lama, Kec. Kedung Kandang, Kota Malang Danger Desa Mawan, Kec. Kata, Kab. Lumajang S.a.a. Intumjang Dasa Mawan, Kec. Katosono, Kab. Nganjuk				
			Kawasan Wisata Songgoriti, Kel. Songgokerto, Kota		
				S.a.a.	2021
	b. Blitar	1	Desa Penataran, Kec. Nlegok, Kab. Blitar	Danger	
	c. Gresik	2	Desa Sidojangkung, Kec. Menganti, Kab. Gresik	Alert	2021
				Alert	
	d. Kab. Kediri	1		Alert	
	e. Kab. Malang	4		Danger	2021
				Concernance Thereits	
	f. Kediri	1			
	in mojorici to	6.			
	i Nganjuk	1			
	And a second sec			1 States and a state of the sta	
					-
					2024
17.	Ball	33			2021
					2022
			Desa Kuta, Kecamatan Kuta, Kabupaten Badung	Danger	2023
			Kel. Legian, Kecamatan Kuta, Kabupaten Badung	Alert	
			Desa Canggu, Kec. Kuta Utara, Kab. Badung	Alert	
			Kel. Jimbaran, Kec. Kuta Selatan, Kab. Badung	Alert	
			Desa Pecatu, Kec. Kuta Selatan, Kab. Badung	Alert	
			Desa Kutuh, Kec. Kuta Selatan, Kab. Badung	Alert	
			Kel. Kerobokan, Kec. Kuta Utara, Kab. Badung	Danger	2024
			Kel. Tanjng Benoa, Kec. Kuta Selatan, Kab. Badung	Alert	
			Kel. Padang Sambian, Kec. Denpasar Barat, Kota	Alert	
			Denpasar		
			Kel. Pemecutan, Kec. Denpasar Barat, Kota Denpasar	S.a.a.	
			Desa Pemogan, Kec. Denpasar Selatan, Kota Denpasar	S.a.a.	-
			Kel. Sesetan, Kec. Denpasar Selatan, Kota Denpasar	S.a.a.	
			Kel. Renon, Kec. Denpasar Selatan, Kota Denpasar	S.a.a.	
			Kel. Sanur, Kec. Denpasar Selatan, Kota Denpasar	S.a.a.	
			Kel. Panjer, Ke. Denpasar Selatan, Kota Denpasar	S.a.a.	
			Kel. Penatih, Kec. Denpasar Timur, Kota Denpasar	S.a.a.	
			Kel. Ubung, Kec. Denpasar Utara, Kota Denpasar	S.a.a.	
			Kel. Tonja, Kec. Denpasar Utara, Kota Denpasar	S.a.a.	
			Kel. Serangan, Kec. Denpasar Selatan, Kota Denpasar	S.a.a.t	
			Kota Karangasem, Kec. Karangasem, Kab. Karangasem	Alert	
			Kota Klungkung, Kec. Klungkung, Kab. Klungkung	S.a.a.	
			Desa Nusa Penida, Kec. Nusa Penida, Kab. Klungkung	S.a.a.	
			Desa Nusa Lembongan Kec.Nusa Penida	S.a.a.	
			Kab.Klungkung		
			Desa Sangsit, Kec. Sawan, Kab. Buleleng	S.a.a.	
			Desa Sidatapa, Kec. Sawan, Kab. Buleleng	S.a.a.	
			Kota Gianyar, Kec. Gianyar, Kab. Gianyar	S.a.a.	
			Desa Sukawati, Kec. Sukawati, Kab. Gianyar	S.a.a.	
			Desa Ubud, Kecamatan Ubud, Kab. Gianyar	S.a.a.	
			Kota Labanan Kec, Labanan Kab, Labanan	Alert	
			Kota Tabanan, Kec. Tabanan, Kab. Tabanan Kota Negara, Kecamatan Negara, Kabupaten Jembrana	Alert S.a.a.	

No.	BNNP	ΠL	Drug-prone Region	Category	Rmrk
18.	East Nusa Tenggara	13	Kel. Labuan Bajo, Kec. Komodo, Kab. Manggarai Barat	Alert	
			Kel. Fatululi, Kecamatan Oebobo, Kota Kupang	Alert	2021
			Kel. Kota Uneng, Kec. Alok, Kab. Sikka	S.a.a.	
			Kel. Beirafu, Kec. Atambua Barat, Kab. Belu	S.a.a.	
			Kel. Matawai, Kec. Kota Waingapu, Kab. Sumba Timur	S.a.a.	
			Kel. Oebobo, Kec. Oebobo, Kota Kupang	S.a.a.	
			Desa Silawan, Kec. Tasifeto Timur, Kab. Belu	S.a.a.	
			Kel. Kota Atambua, Kec. Kota Atambua, Kab. Belu	S.a.a.	
			Desa Batu Cermin, Kec. Komodo, Kab. Manggarai Barat	S.a.a.	
			Desa Motongbang, Kec. Teluk Mutiara, Kab. Alor	S.a.a.	
			Kel. Waso, Kec. Langke Rembong, Kab. Manggarai	S.a.a.	
			Desa Mbay, Kec. Aesesa, Kab. Nagekeo	S.a.a.	
			Kel. Wali, Kec. Langke Rembong, Kab. Manggarai	S.a.a.	
19.	West Nusa Tenggara	29	Kec. Cakranegara (lingk. Karang Bagu Kel. Karang Taliwang)	Danger	
			Kec. Ampenan (Kel. Bintaro, Kel. Ampenan)	Alert	
			Kec. Selaparang (Kel. Dasan Agung)	Alert	
			Kec. Mataram (Kel. Abian Tubuh)	Alert	
			Kec. Batulayar (Senggigi, Batulayar dan Pusuk)	Danger	
			Kec. Gunungsari (Desa Sandik, Desa Ireng, dan Desa Gunungsari)	Alert	
			Kec. Lembar (Kel.Jembatan Kembar)	Alert	
			Kec. Labuapi (Kel. Bengkel)	Alert	
			Kec. Gerung(Desa Dasan Tapen Lingk. Tenges-Enges, Dsun Rincung)	Alert	
			Kec. Narmada (Ds. Narmada, Desa Golong)	Alert	
			Kec. Sekotong (Desa Sekotong Tengah, Desa Sekotong Barat)	Alert	
			Kec. Selong (Pancor, Kelayu)	Danger	2021
			Kec. Sukamulia	Alert	
			Kec. Labuhan haji (Tanjung)	Alert	
			Kec. Pemenang (Pemenang, Gili Indah (3 Gili))	Danger	
			Kec. Tanjung	Alert	
			Kec. Praya Timur (Ds.Beleka, Ds.Bilelando, Ds. Mujur)	Danger	
			Kec. Pujut (Kuta, Ketara)	Alert	
			Kec. Praya (Prapen, Renteng, Leneng)	Alert	
			Kec. Taliwang (Kel. Dalam, Kel. Sampir, Kec. Menala, Kel. Telaga Bertong)	Alert	
			Kec. Alas (Ds.Juranalas, Ds.Kalimango, Ds. Baru)	Alert	
			Kec. Labuhan Badas (Ds. Labuhan Badas, Dsn. Pasir)	Alert	
			Kec. Dompu (Ds. Potu, Karijawa)	S.a.a.	
			Kec. Belo (cenggu)	S.a.a.	
			Kec. Asakota(Kel. Melayu,	S.a.a.	
			Kec. Rasanae Barat (Ds. Paruga,Ds. Nae, Ds. Tanjung, Ds.Pane	S.a.a.	
			Kec. Raba (Ds. Raba Ngodu	S.a.a.	
			Desa Taman Ayu Kec. Gerung Kab. Lombok Barat	S.a.a.	
			Desa Pringgasela, Kec. Pringgasela Kab. Lombok Timur	Danger	

No.	BNNP	TTL	Drug-prone Region	Category	Rmrk
20.	South Kalimantan	29	Kel. Pasar lama, Kec Banjarmasin Tengah, Kota Banjarmasin	Alert	
			Gg. Jemaah Kel. Pekauman, Kec Banjarmasin Selatan, Kota Banjarmasin	S.a.a.	
			Kel. Sungai Tiung, Kec Cempaka, Kota Banjarbaru	BS.a.a.	
			Desa Kurau Kec. Kurau, Kab Tanah Laut	Danger	
			Desa Panangkalaan, Kecamatan Amuntai Utara, Kab Hulu Sungai Utara	Alert	
			Desa Asam Asam Kecamatan Jorong, Kab Tanah Laut	Danger	
			Kelurahan Sungai Besar Kecamatan Banjarbaru Kota, Kota Banjarbaru		
			Pulau Nagara, Kelurahan jambu hilir, Kecamatan kandangan. Kab Hulu Sungai Selatan	Alert	Nagara Island & Pasar Kan- dangan are the same region, 2021
			Pasar Kandangan, Kecamatan kandangan. Kab Hulu Sungai Selatan	Alert	
			Kelurahan Pelaihari Kecamatan pelaihari, Kab Tanah Laut	Danger	
			Desa Kintap Kecil Kecamatan kintap, Kab Tanah Laut	Danger	
			Kelurahan sungai Malang, Kecamatan Amuntai Tengah, Kab Hulu Sungai Utara	Alert	
			Desa Samuda, Kecamatan Daha Selatan, Kab Hulu Sungai Selatan	S.a.a.	
			Kelurahan Mabuun Kecamatan Murung Pudak, Kab Tabalong	S.a.a.	
			Kelurahan Sungai Andai, Kec Banjarmasin Utara, Kota Banjarmasin	S.a.a.	2021
			Kelurahan Alalak utara Kec Banjarmasin Utara, Kota Banjarmasin	S.a.a.	
			Desa Tunggul Irang Ilir Kecamatan Martapura Kota, Kab Banjar	S.a.a.	
			Kelurahan Sungai Lulut Kecamatan Sungai tabuk, Kab Banjar	S.a.a.	2021
			Desa Pulau Sewangi Kecamatan Alalak Kab Barito Kuala	S.a.a.	
			Desa Anjir Pasar Kota 1 Kecamatan Anjir Pasar Kab Barito Kuala	S.a.a.	
			Desa Padang Kecamatan Batibati, Kab Tanah Laut	Danger	
			Kelurahan Antasari Kec Amuntai Tengah, Kabupaten Hulu Sungai Utara	Alert	
			Desa Pandan Sari, Kecamatan Kintap, Kab. Tanah Laut	Danger	
			Desa Bentok, Kecamatan Bati-Bati, Kab. Tanah Laut	S.a.a.	2021
			Desa Nusa Indah, Kecamatan Bati-Bati, Kab. Tanah Laut	S.a.a.	2021
			Desa Tabanio, Kecamatan Takisung, Kab. Tanah Laut	S.a.a.	
			Desa Tambak Karya, Kecamatan Kurau, Kab. Tanah Laut	S.a.a.	
			Desa Batakan, Kecamatan Panyipatan, Kab. Tanah Laut	S.a.a.	
			Kel. Karang Taruna, Kec. Pelaihari, Kab. Tanah Laut	S.a.a.	

No.	BNNP	ΠL	Drug-prone Region	Category	Rmrk
21.	Central Kalimantan	5	Kel. Kereng Bangkirai Kec. Sabangau Kota Palangkaraya	Danger	2021
			Kel. Sabaru Kec. Sabangau Kota Palangka Raya	Alert	
			Jl. Mendawai Kel. Palangka Kec, Jekan Raya Kota Palangkaraya	Danger	
			Kel. Kumai Hilir Kec. Kumai Kab. Kotawaringin Barat	Danger	
			Kel. Madurejo Kec. Arut Selatan Kab. Kotawaringin Barat	Danger	
22.	North Kalimantan	10	Desa Sesayap Ilir, Kec. Sesayap, Kab. Tana Tidung	Alert	2021
			Desa Sekatak Buji, Kec. Sekatak, Kab. Bulungan	S.a.a.	
			Desa Salimbatu, Kec. Tanjung Palas Tengah, Kab.	S.a.a.	
			Bulungan		
			Kampung Arab, Kec. Tanjung Selor, Kab. Bulungan	S.a.a.	
			Desa Jelarai Selor, Tanjung Selor, Kab. Bulungan	S.a.a.	
			Desa Sekatak Bengara, Kab. Bulungan	S.a.a.	
			Kelurahan Tanjung Selor Hilir (Sabanar Lama) Kab. Bulungan	S.a.a.	
			Kec. Tanjung Palas, Kab. Bulungan	S.a.a.	
			Desa Tidung Pale Timur, Kec. Sesayap, Kab. Tana Tidung	S.a.a.	
			Desa Malinau Seberang, Kec. Malinau Utara, Kab. Malinau	S.a.a.	
	a. Tarakan	4	Kel. Pantai Amal, Kec. Tarakan Timur, Kota Kota Tarakan	S,a,a	2021
			Kel. Karang Anyar Pantai, Kec. Traakan Barat, Kota Tarakan	S.a.a.	
			Kel. Lingkas Ujung, Kec. Tarakan Timur, Kota Tarakan	S.a.a.	
			Kel. Juata Laut, Kec. Tarakan Utara, Kota Tarakan	Sa.a.	
	b. Nunukan	2	Desa Sungai Limau, Kec. Sebatik Tengah, Kab. Nunukan	S.a.a.	2022
			Desa Pembeliangan, Kec. Sebuku, Kab. Nunukan	S.a.a.	
23.	West Kalimantan	2	Desa Mubung, Kec. Hulu Gurung, Kab. Kapuas Hulu	S.a.a.	2021
			Desa Nanga Tepuai, Kec.Hulu Gurung, Kab.Kapuas Hulu	S.a.a.	2021
	a. Sanggau	5	Kecamatan Kapuas	Danger	2021
			Kecamatan Entikong	S.a.a.	
			Kecamatan Sekayam	S.a.a.	
			Kecamatan Kembayan	S.a.a.	
			Kecamatan Parindu	S.a.a.	
	b. Sintang	7	Desa Baning Kota - Kecamatan Sintang	S.a.a.	
			Kelurahan Kapuas Kanan Hilir - Kecamatan Sintang	S.a.a.	
			Kelurahan Kapuas Kanan Hulu - Kecamatan Sintang	S.a.a.	
			Kelurahan Menyumbung Tengah - Kecamatan Sintang	S.a.a.	
			Kelurahan Tanjung Puri - Kecamatan Sintang	S.a.a.	
			Desa Nanga Serawai - Kecamatan Serawai	S.a.a.	
	a Kulauraura	C	Kelurahan Balai Agung - Kecamatan Sungai Tebelian	S.a.a.	2021
	c. Kuburaya	5	Kecamatan Rasau Jaya	Danger	2021
			Kecamatan Sungai Raya Kecamatan Batu Ampar	S.a.a. S.a.a.	
			Kecamatan Sungai Ambawang	S.a.a.	
			Kecamatan Sungai Kakap	S.a.a.	
	d. Bengkayang	3	Desa Jagoi Babang - Kecamatan Jagoi Babang	S,a,a,	2021
	al beingite yeing		Desa Monterado - Kecamatan Monterado	S.a.a.	
			Desa Siding - Kecamatan Siding	S,a,a	
	e. Mempawah	1	Kelurahan Sungai Pinyuh, Kecamatan Sungai Pinyuh	S.a.a.	
	f. Pontianak	1	Kp Dalam Bugis / Kp Beting	S,a,a,	2021
	g. Singkawang	4	Kelurahan Sedau	S.a.a.	2021
	1995) STO 1975		Kelurahan Pasiran	S.a.a.	2022
			Kelurahan Condong	S.aa.	2023
			Kelurahan Roban	S.a.a.	2024

No.	BNNP	TTL	Drug-prone Region	Category	Rmrk
24.	East Kalimantan	181	Kel. Lok Tuan, Kec. Bontang Utara, Bontang	Danger	
			Kel.Baru Ulu, Kec. Balikpapan Barat, Balikpapan	S.a.a.	
			Kel. Pelita, Kec. Samarinda Ilir, Samarinda	S.a.a.	
			Ds. Bangun Rejo, Kec. Tenggarong Seberang, Kutai Kartanegara	S.a.a.	2021
			Kel. Tanjung Redeb, Kec. Tanjung Redeb, Berau	S.a.a.	
			Kp. Tanjung Batu, Kec. Pulau Derawan, Berau	S.a.a.	
			Kp. Labanan Jaya, Kec. Teluk Bayur, Berau	S.a.a.	
			Kp. Maluang, Kec. Gunung Tabur, Berau	S.a.a.	
			Kel. Karang Ambun, Kec. Tanjung Redeb, Berau	S.a.a.	
			Ds. Sangatta Utara, Kec. Sangatta Utara, Kutai Timur	S.a.a.	
			Ds. Sepaso Barat, Kec. Bengalon, Kutai Timur	S.a.a.	
			Ds. Wanasari, Kec. Muara Wahau, Kutai Timur	S.a.a.	
			Ds. Marga Mulya, Kec. Kongbeng, Kutai Timur	S.a.a.	
			Kp. Anggana, Kec. Anggana, Kutai Kartanegara	S.a.a.	
			Ds. Handil Terusan, Kec. Anggana, Kutai Kartanegara	S.a.a.	
			Kp. Kutai Lama, Kec. Anggana, Kutai Kartanegara	S.a.a.	
			Ds. Muara Pantuan, Kec. Anggana, Kutai Kartanegara	S.a.a.	
			Ds. Sungai Meriam, Kec. Anggana, Kutai Kartanegara	S.a.a.	
			Kp. Long Beleh Modang, Kec. Kembang Janggut, Kutai Kartanegara	S.a.a.	
			Kp. Tuana Tuha, Kec. Kenohan, Kutai Kartanegara	S.a.a.	
			Ds. Kedang Murung, Kec. Kota Bangun, Kutai Kartanegara	S.a.a.	
			Ds. Kota Bangun Seberang, Kec. Kota Bangun, Kutai Kartanegara	S.a.a.	
			Ds. Kota Bangun Ulu, Kec. Kota Bangun, Kutai Kartanegara	S.a.a.	
			Ds. Liang, Kec. Kota Bangun, Kutai Kartanegara	S.a.a.	
			Loa Janan Ulu, Kec. Loa Janan, Kutai Kartanegara	S.a.a.	
			Ds. Purwajaya, Kec. Loa Janan, Kutai Kartanegara	S.a.a.	
			Ds. Loa Kulu Kota, Kec. Loa Kulu, Kutai Kartanegara	S.a.a.	
			Ds. Badak Baru, Kec. Muara Badak, Kutai Kartanegara	S.a.a.	
			Ds. Tanjung Limau, Kec. Muara Badak, Kutai Kartanegara	S.a.a.	
			Kp. Muara Jawa Pesisir, Kec. Muara Jawa, Kutai Kartanegara	S.a.a.	
			Kp. Muara Jawa Tengah, Kec. Muara Jawa, Kutai Kartanegara	S.a.a.	
		Kp. Muara Jawa Ulu, Ke Kartanegara	Kp. Muara Jawa Ulu, Kec. Muara Jawa, Kutai	S.a.a.	
			Kp. Muara Kembang, Kec. Muara Jawa, Kutai	S.a.a.	
			Ds. Bunga Jadi, Kec. Muara Kaman, Kutai Kartanegara	S.a.a.	
			Ds. Handil Baru Darat, Kec. Samboja, Kutai Kartanegara	S.a.a.	
			Ds. Manunggal Daya, Kec. Sebulu, Kutai Kartanegara	Danger	
			Ds. Sebulu Modern, Kec. Sebulu, Kutai Kartanegara	S.a.a.	
			Kel. Loa Ipuh, Kec. Tenggarong, Kutai Kartanegara	S.a.a.	
			Kel. Melayu, Kec. Tenggarong, Kutai Kartanegara	S.a.a.	
			Kel. Timbau, Kec. Tenggarong, Kutai Kartanegara	S.a.a.	
			Kel. Barong Tongkok, Kec. Barong Tongkok, Kutai Barat	S.a.a.	
			Ds. Jambuk, Kec. Bongan, Kutai Barat	S.a.a.	
			Melak Ilir, Kec. Melak, Kutai Barat	S.a.a.	
			Waru, Kec. Waru, PPU	S.a.a.	
			Kel. Petung, Kec. Penajam, PPU	S.a.a.	
			Kel. Penajam, Kec. Penajam, PPU	S.a.a.	
			Ds. Babulu Darat, Kec. Babulu, PPU	S.a.a.	
			Kel. Tanjung Laut, Kec. Bontang Selatan, Bontang	S.a.a.	
			Kel.Api-Api, Kec. Bontang Utara, Bontang	S.a.a.	
			Kel.Berbas Pantai, Kec. Bontang Selatan, Bontang	S.a.a.	

No.	BNNP	TTL	Drug-prone Regions	Category	Rmrk
1		1	Kel. Temindung Permai, Kec. Sungai Pinang, Samarinda	Danger	
			Kel. Sungai Pinang Luar, Kec. Samarinda Kota, Samarinda	S.a.a.	
			Kel. Makroman, Kec. Sambutan, Samarinda	S.a.a.	
			Kel. Bandara, Kec. Sungai Pinang, Samarinda	S.a.a.	
			Kel. Karang Anyar, Kec. Sungai Kunjang, Samarinda	S.a.a.	
			Kel. Sungai Pinang Dalam, Kec. Sungai Pinang, Samarinda	S.a.a.	
			Kel. Karang Asam Ulu, Kec. Sungai Kunjang, Samarinda	S.a.a.	
			Kel. Mesjid, Kec. Samarinda Seberang, Samarinda	S.a.a.	
			Kel. Gunung Bahagia, Kec. Balikpapan Selatan, Balikpapan	S.a.a.	
			Kel. Sepinggan Baru, Kec. Balikpapan Selatan, Balikpapan	S.a.a.	
			Kel. Gunung Samarinda Baru, Kec. Balikpapan Utara, Balikpapan	S.a.a.	
			Kel. Baru Tengah, Kec. Balikpapan Barat, Balikpapan	S.a.a.	
			Kel. Baru Ilir, Kec. Balikpapan Barat, Balikpapan	S.a.a.	
			Kel. Mekar Sari, Kec. Balikpapan Tengah, Balikpapan	S.a.a.	
			Kel. Muara Rapak, Kec. Balikpapan Utara, Balikpapan	S.a.a.	
			Kel. Marga Sari, Kec. Balikpapan Barat, Balikpapan	S.a.a.	
			Kel. Gunung Sari Ulu, Kec. Balikpapan Tengah, Balikpapan	S.a.a.	
			Kel. Karang Joang, Kec. Balikpapan Utara, Balikpapan	S.a.a.	
			Kel. Klandasan Ilir, Kec. Balikpapan Kota, Balikpapan	S.a.a.	
			Kel. Damai Baru, Kec. Balikpapan Selatan, Balikpapan	S.a.a.	
			Kel. Damai Bahagia, Kec. Balikpapan Selatan, Balikpapan	S.a.a.	
			Kel. Sungai Nangka, Kec. Balikpapan Selatan, Balikpapan	S.a.a.	
			Kel. Telaga Sari, Kec. Balikpapan Kota, Balikpapan	S.a.a.	
			Kel. Tanah Grogot, Kec. Tanah Grogot, Paser	S.a.a.	
			Ds. Krayan Jaya, Kec. Long Ikis, Paser	S.a.a.	
			Ds. Laburan Baru, Kec. Pasir Belengkong, Paser	S.a.a.	
			Ds. Senaken, Kec. Tanah Grogot, Paser	S.a.a.	
			Ds. Muara Langon, Kec. Muara Komam, Paser	S.a.a.	
			Kp. Kuaro, Kec. Kuaro, Paser	S.a.a.	
			Ds. Tepian Batang, Kec. Tanah Grogot, Paser	S.a.a.	
			Ds. Batu Kajang, Kec. Batu Sopang, Paser	Alert	
			Kp. Talisayan, Kec. Talisayan, Berau	Alert	
			Kp. Batu-Batu, Kec. Gunung Tabur, Berau	S.a.a.	
			Kel. Gunung Panjang, Kec. Tanjung Redeb, Berau	S.a.a.	
			Kp. Biduk-Biduk, Kec. Biduk-Biduk, Berau	S.a.a.	
			Kp. Pilanjau, Kec. Sambaliung, Berau	S.a.a.	
			Ds. Rinding, Kec. Teluk Bayur, Berau	S.a.a.	
			Kp. Labanan Makmur, Kec. Teluk Bayur, Berau	Alert	
			Kel. Teluk Lingga, Kec. Sangatta Utara, Kutai Timur	S.a.a.	
			Ds. Swarga Bara, Kec. Sangatta Utara, Kutai Timur	S.a.a.	
			Kel. Singa Geweh, Kec. Sangatta Selatan, Kutai Timur	S.a.a.	
			Ds. Susuk Dalam, Kec. Sandaran, Kutai Timur	S.a.a.	
			Ds. Muara Bengkal Ilir, Kec. Muara Bengkal, Kutai Timur	S.a.a.	
			Ds. Bangun Jaya, Kec. Kaliorang, Kutai Timur	S.a.a.	
			Ds. Batu Timbau, Kec. Batu Ampar, Kutai Timur	S.a.a.	
			Ds. Beno Harapan, Kec. Batu Ampar, Kutai Timur	S.a.a.	
			Ds. Bukit Harapan, Kec. Kaliorang, Kutai Timur	S.a.a.	
			Ds. Diaq Lay, Kec. Muara Wahau, Kutai Timur	S.a.a.	
			Ds. Martadinata, Kec. Teluk Pandan, Kutai Timur	S.a.a.	
			Simpang Raya, Kec. Barong Tongkok, Kutai Barat	S.a.a.	
			Balok Asa, Kec. Barong Tongkok, Kutai Barat	S.a.a.	

No.	BNNP	ΠL	Drug-prone Region	Category	Rmrk
			Sumber Sari, Kec. Barong Tongkok, Kutai Barat	Alert	
			Ds. Suakong, Kec. Bentian Besar, Kutai Barat	S.a.a.	
			Ds. Jambuk Makmur, Kec. Bongan, Kutai Barat	S.a.a.	
			Melak Ulu, Kec. Kec. Melak, Kutai Barat	S.a.a.	
			Linggang Bigung, Kec. Linggang Bigung, Kutai Barat	S.a.a.	
			Long Iram Kota, Kec. Long Iram, Kutai Barat	S.a.a.	
			Gunung Bayan, Kec. Muara Pahu, Kutai Barat	S.a.a.	
			Kembang Janggut, Kec. Kembang Janggut, Kutai	S.a.a.	
			Kartanegara		
			Genting Tanah, Kec. Kembang Janggut, Kutai Kartanegara	S.a.a.	
			Kampung Kahala, Kec. Kenohan, Kutai Kartanegara	S.a.a.	
			Kota Bangun I, Kec. Kota Bangun, Kutai Kartanegara	S.a.a.	
			Ds. Liang Ulu, Kec. Kota Bangun, Kutai Kartanegara	S.a.a.	
			Loa Duri Ulu, Kec. Loa Janan, Kutai Kartanegara	S.a.a.	
			Loa Duri Ilir, Kec. Loa Janan, Kutai Kartanegara	S.a.a.	
			Kp. Jembayan Tengah, Kec. Loa Kulu, Kutai Kartanegara	S.a.a.	
			Kp. Jembayan Dalam, Kec. Loa Kulu, Kutai Kartanegara	S.a.a.	
			Santan Tengah, Kec. Marang Kayu, Kutai Kartanegara	S.a.a.	
			Teluk Dalam, Kec. Tenggarong Seberang, Kutai	5.0.0.	
			Kartanegara	s.a.a.	
			Ds. Sedulang, Kec. Muara Kaman, Kutai Kartanegara	S.a.a.	
			Kp. Batuq, Kec. Muara Muntai, Kutai Kartanegara	S.a.a.	
			Ds. Muara Leka, Kec. Muara Muntai, Kutai Kartanegara	S.a.a.	
			Muara Muntai Ulu, Kec. Muara Muntai, Kutai Kartanegara	S.a.a.	
			Amborawang Darat, Kec. Samboja, Kutai Kartanegara	S.a.a.	
			Samboja Kuala, Kec. Samboja, Kutai Kartanegara	S.a.a.	
			Kel. Sanipah, Kec. Samboja, Kutai Kartanegara	S.a.a.	
			Sanga-Sanga Dalam, Kec. Sanga-Sanga, Kutai Kartanegara	S.a.a.	
			Sanga-Sanga Muara, Kec. Sanga-Sanga, Kutai	S.a.a.	
			Kartanegara	6.0.0	
			Sebulu Ulu, Kec. Sebulu, Kutai Kartanegara	S.a.a.	
			Ds. Tabang Lama, Kec. Tabang, Kutai Kartanegara	S.a.a.	
			Kel. Loa Ipuh Darat, Kec. Tenggarong, Kutai Kartanegara	S.a.a.	
			Ds. Embalut, Kec. Tenggarong Seberang, Kutai Kartanegara	S.a.a.	
			Ds. Manunggal Jaya, Kec. Tenggarong Seberang, Kutai Kartanegara	S.a.a.	
			Desa Long Bagun Ilir, Kec. Long Bagun, Mahakam Ulu	S.a.a.	
			Kp. Long Keriok, Kec. Long Apari, Mahakam Ulu	S.a.a.	
			Kp. Laham, Kec. Laham, Mahakam Ulu	S.a.a.	
			Ds. Bangun Mulya, Kec. Waru, PPU	S.a.a	
			Ds. Api-Api, Kec. Waru, PPU		
				S.a.a.	
			Kel. Jenebora, Kec. Penajam, PPU	S.a.a.	
			Kel.Sotek, Kec. Penajam, PPU	S.a.a.	
			Ds. Rawa Mulia, Kec. Babulu, PPU	S.a.a.	
			Kel. Gunung Seteleng, Kec. Penajam, PPU	S.a.a.	
			Kel. Pantai Lango, Kec. Penajam, PPU	S.a.a.	
			Kel. Nipah-Nipah, Kec. Penajam, PPU	S.a.a.	
			Ds. Gunung Intan, Kec. Babulu, PPU	S.a.a.	
			Ds. Suko Mulyo, Kec. Sepaku, PPU	S.a.a.	
			Ds. Jone, Kec. Tanah Grogot, Paser	S.a.a.	
			Ds. Samuntai, Kec. Long Ikis, Paser	S.a.a.	
			Ds. Busui, Kec. Batu Sopang, Paser	S.a.a.	
			Ds. Kayungo, Kec. Long Ikis, Paser	S.a.a.	
			Ds. Muara Adang, Kec. Long Ikis, Paser	S.a.a.	
			Ds. Pait, Kec. Long Ikis, Paser	S.a.a.	

No.	BNNP	πι	Drug-prone Region	Category	Rmrk
		1	Ds. Muara Pasir, Kec. Tanah Grogot, Paser	S.a.a.	
			Ds. Muara Telake, Kec. Long Kali, Paser	S.a.a.	
			Ds. Lolo, Kec. Kuaro, Paser	S.a.a.	
			Ds. Klempang Sari, Kec. Kuaro, Paser	S.a.a.	
			Ds. Tapis, Kec. Tanah Grogot, Paser	S.a.a	
			Ds. Sungai Tuak, Kec. Tanah Grogot, Paser	S.a.a.	
			Kel. Berbas Tengah, Kec Bontang Selatan, Bontang	S.a.a.	
			Kel. Gunung Elai, Kec. Bontang Utara, Bontang	S.a.a.	
			Kel. Tanjung Laut Indah, Kec. Selatan, Bontang	S.a.a.	
			Kel. Gunung Telihan, Kec. Bontang Barat, Bontang	S.a.a.	
			Kel. Guntung, Kec. Bontang Utara, Bontang	S.a.a.	
			Kel. Lok Bahu, Kec. Sungai Kunjang, Samarinda	S.a.a.	
			Kel. Karang Mumus, Kec. Samarinda Kota, Samarinda	S.a.a.	
			Kel. Teluk Lerong Ilir, Kec Samarinda Ulu, Samarinda	S.a.a.	
			Kel. Air Putih, Kec. Samarinda Ulu, Samarinda	S.a.a.	-
			Kel. Sidodadi, Kec. Samarinda Ulu, Samarinda	S.a.a.	
			Kel. Air Hitam, Kec. Samarinda Ulu, Samarinda	S.a.a.	
			Kel. Sepinggan, Balikpapan Selatan, Balikpapan	S.a.a.	
			Kel Batu Ampar, Kec. Balikpapan Utara, Balikpapan	S.a.a.	
			Kel. Karang Jati, Kec. Balikpapan Tengah, Balikpapan	S.a.a.	
			Kel. Damai, Kec. Balikpapan Kota, Balikpapan	S.a.a.	
			Kel.Gunung Sari Ilir, Kec.Balikpapan Tengah Balikpapan	S.a.a.	
			Kel. Graha Indah, Kec. Balikpapan Utara, Balikpapan	S.a.a.	
			Kel. Teritip, Kec. Balikpapan Timur, Balikpapan	S.a.a.	
			Kel. Manggar, Kec. Balikpapan Timur, Balikpapan	S.a.a.	
			Kel. Manggar Baru, Kec. Balikpapan Timur, Balikpapan	S.a.a.	
			Kel. Sumber Rejo, Kec. Balikpapan Tengah, Balikpapan	S.a.a.	
			Kel. Kariangau, Kec. Balikpapan Barat, Balikpapan	S.a.a.	
			Kel. Lamaru, Kec. Balikpapan Timur, Balikpapan	S.a.a.	2024
25.	North Sulawesi	1	Kawasan Rawan Girian Atas Kecamatan Girian	S.a.a.	2021
	a. Manado	37	Kelurahan Bahu	Danger	
			Kelurahan Sario Kota Baru	Danger	
			Kelurahan Karombasan Selatan	S.a.a.	
			Kelurahan Ternate Tanjung	S.a.a.	
			Kelurahan Singkil Satu	S.a.a.	
			Kelurahan Wenang Selatan	S.a.a.	
			Kelurahan Ranotana	S.a.a.	
			Kelurahan Karame	S.a.a.	
			Kelurahan Wawonasa	S.a.a.	
			Kelurahan Ketang Baru	S.a.a.	
			Kelurahan Ternate Baru	S.a.a.	
			Kelurahan Tikala Ares	S.a.a.	
			Kelurahan Kombos Timur		
				S.a.a.	
			Kelurahan Titiwungen Utara	Danger	
			Kelurahan Singkil Dua	Danger	
			Kelurahan Kombos Barat	Danger	
			Kelurahan Perkamil	Alert	
			Kelurahan Kairagi I	Alert	
			Kelurahan Titiwungen Selatan	S.a.a.	
			Kelurahan Malalayang II	S.a.a.	
			Kelurahan Wenang Utara	S.a.a.	
			Kelurahan Istiglal	S.a.a.	
			Kelurahan.Meras	S.a.a.	
			Kelurahan Bunaken	S.a.a.	
			Kelurahan Winangun I		
			Neuranan Winangun	S.a.a.	
			a second s		
			Kelurahan Winangun II Kelurahan Malalayang I	S.a.a. S.a.a.	

ю.	BNNP	Π	Drug-prone Region	Category	Rmrk
			Kelurahan Malalayang Timur	Alert	
			Kelurahan Malalayang Barat	Alert	
			Kelurahan Lapangan	S.a.a.	
			Kelurahan Bumi Nyiur	S.a.a.	
			Kelurahan Teling Atas	S.a.a.	
			Kelurahan Wanea	S.a.a.	
			Kelurahan Calaca	S.a.a.	
			Kelurahan Kleak	S.a.a.	
			Kelurahan Banjer	S.a.a.	
	b. Bitung	4	Kelurahan Kairagi II Kecamatan Maesa	S.a.a.	
	D. Bitung	4	Kecamatan Girian	Danger Danger	
			Kelurahan Kadoodan	Alert	
			Kelurahan Bitung Barat I /Candi	Alert	
	c. Minahasa	8	Desa Sea Tumpengan Wen Win	Danger	
	ci minanasa		Desa Papakelan	Danger	
			Desa Mandolang	Alert	
			Desa Warembungan	S.a.a.	
			Desa Sea I	S.a.a.	
			Desa Sea II	S.a.a.	
			Desa Tanawangko	S.a.a.	
			Desa Pineleng	S.a.a.	
	d. Tomohon	6	Kelurahan Paslaten	Danger	
			Kelurahan Kakaskasen II	Alert	
			Kelurahan Pinaras	S.a.a.	
			Kelurahan Kinilow	S.a.a.	
			Kelurahan Kaaten	S.a.a.t	
			Kelurahan Woloan	S.a.a.	
	e. North Minahasa	5	Kecamatan Airmadidi	Danger	
			Desa Sukur	Alert	
			Desa Kalawat	S.a.a.	
			Desa Watutumow	S.a.a.	
			Kecamatan Likupang Timur	S.a.a.	
	f. South Minahasa	9	Desa Tompaso Baru I	Danger	
			Desa Tompaso Baru II	Alert	
			Desa Raanan	Alert	
			Desa Modoinding	S.a.a.	
			Desa Pinasungkulan	S.a.a.	
			Desa Motoling	S.a.a.	
			Desa Picuan	S.a.a.	
			Kecamatan Amurang	S.a.a.	
		10	Desa Tawaang	S.a.a.	
	g. Kotamobagu (City)	18	Kelurahan Gogagoman	Danger	
			Kelurahan Kotamobagu	Danger	
			Kelurahan Mongkonai	S.a.a.	
			Kelurahan Kota Bangun	S.a.a.	
			Kelurahan Poyowa Besar II	S.a.a.	
			Kelurahan Pombundayan	S.a.a.	
			Kelurahan Biga	S.a.a.	
			Kelurahan Sampana	S.a.a.	
			Kelurahan Kopandakan I	Alert	
			Kelurahan Mongondow	S.a.a.	
			Kelurahan Poyowa Besar I	S.a.a.	
			Kelurahan Poyowa Kecil	S.a.a.	
			Kelurahan Tabang	S.a.a.	
			Kelurahan Bungko	S.a.a.	
			Kelurahan Tomoboi	S.a.a.	
			Kelurahan Motoboi Besar	S.a.a.	
			Kelurahan Motoboi Kecil	S.a.a.	
			Kelurahan Genggulang	S.a.a.	

No.	BNNP	Π	Drug-prone Region	Category	Rmrk
	h. Kab. Bolaang Mongondow	4	Desa Imandi	Danger	
			Kecamatan Lolak	Alert	
	i Kab North		Kecamatan Dumoga Barat	S.a.a.	
			Desa Inobonto	S.a.a.	
	i. Kab. North Bolaang Mongondow	3	Kecamatan Bintauna	S.a.a.	
			Kecamatan Kaidipang	S.a.a.	
			Desa Boroko	S.a.a.	
	j. Kab. East Bolaang Mongondow	2	Kecamatan Tutuyan	S.a.a.	
			Kecamatan Kotabunan	S.a.a.	
	k. Kab. South Bolaang Mongondow	2	Desa Molibagu I	S.a.a.	
			Desa Molibagu II	S.a.a.	
	 Kab. South-East Minahasa 	13	Kecamatan Ratahan	S.a.a.	
			Desa Ratatotok I	S.a.a.	
			Desa Ratatotok II	S.a.a.	
			Desa Belang	S.a.at	
			Desa Tombatu	S.a.a.	
			Desa Silian	S.a.a.	
			Desa Ulu	S.a.a.	
			Desa Ondong	S.a.a.	
			Desa Buhias	S.a.a.	
			Kecamatan Tahuna	S.a.a.	
			Desa Petta	S.a.a.	
			Kecamatan Melonguane	S.a.a.	
		-	Kecamatan Lirung	S.a.a.	
26.	South Sulawesi	7	Sapiria Kec. Tallo Kota Makassar	S.a.a.	2020
			Dangko Kel. Balang Baru Kec. Tamalate Kota Makassar	S.a.a.	2021
			Kerung-Kerung Kel. Maccini Kec. Makassar Kota Makassar	S.a.a.	2022
			Libureng Kec. Libureng Kab. Bone	S.a.a.	2023
			Salekoe Kec. Wara Timur Kota Palopo	S.a.a.	2023
			Lappariaja Kec. Lappariaja Kab. Bone	S.a.a.	2024
			Bittuang Kec. Bittuang Kab. Tana Toraja	S.a.a.	2024
27.	Central Sulawesi	4	Kel. Tavanjuka, Kec. Tatanga, Kota Palu	S.a.a.	2024
	Central Salawest	4	Kel. Kayumalue, Kec. Palu Utara, Kota Palu	Be alert	2020
			Kel. Tatura Utara (Jl. Anoa), Kec. Palu Selatan, Kota	Danger	
			Palu		2022
			Kel. Bantaya, Kec. Parigi, Kab. Parigi Moutong	Be alert	2021
28.	Southeast Sulawesi	9	Kel Kadia, Kec. Kadia, Kota Kendari.	Danger	2021
			Kel. Bende, Kec. Kadia, Kota Kendari.	S.a.a.	
			Kel. Baruga, Kec. Baruga, Kota Kendari.	S.a.a.	
			Kel. Kemaraya, Kec. Kendari Barat, Kota Kendari.	S.a.a.	
			Kel. Sanua, Kec. Kendari Barat, Kota Kendari.	S.a.a.	
			Kel. Sodohoa, Kec. Kendari Barat, Kota Kendari.	S.a.a.	
			Kel. Mandonga, Kec. Mandonga, Kota Kendari.	S.a.a.	
			Kel. Korumba, Kec. Mandonga, Kota Kendari.	S.a.a.	
			Kel. Rahandouna, Kec. Poasia, Kota Kendari.	S.a.a.	

No.	BNNP	ΠL	Drug-prone Region	Category	Rmrk
29.	West Sulawesi	12	Desa Katumbangan, Kec. Campalagian, Kab. Polewali Mandar	Danger	
			Kelurahan Tinambung, Kecamatan Tinambung, Kab. Polewali Mandar	S.a.a.	
			Desa Sidorejo, Kecamatan Wonomulyo, Kab. Polewali Mandar	Danger	
			Kel. Polewali, Kec. Polewali, Kab. Polewali Mandar	S.a.a.	
			Kel. Lembang, Kec. Banggae Timur, Kab. Majene	S.a.a.	
			Desa Maliaya, Kecamatan Malunda, Kab. Majene	S.a.a.	
			Desa Sampaga, Kecamatan Sampaga, Kab. Mamuju	S.a.a.	
			Kelurahan Rimuku, Kecamatan Mamuju, Kab. Mamuju	S.a.a.	
			Kel. Sinyonyoi, Kec. Kalukku, Kab. Mamuju	S.a.a.	
			Desa Karossa, Kec. Karossa, Kab. Mamuju Tengah	S.a.a.	
			Kel. Baras, Kec. Baras, Kab. Pasangkayu	S.a.a.	
			Kel. Sumarorong, Kec. Sumarorong, Kab. Mamasa	S.a.a.	
30.	Gorontalo	13	Kel. Kayu Bulan Kec. Limboto Kab. Gorontalo	S.a.a.	2021
			Desa Suwawa Kab Bone Bolango	Alert	
			Limba U Kota Gorontalo	Alert	
			Kel Moodu, Kota Gorontalo	S.a.a.	
			Tanjung Kramat Kota Gorontalo	S.a.a.	
			Kel. Pulubala Kota Gorontalo	S.a.a.	
			Kel Pohe Kota Gorontalo	S.a.a.	
			Tamalate Kota Gorontalo	S.a.a.	
				S.a.a. S.a.a.	
			Kel Huangobotu Kota Gorontalo		
			Desa Dulomo Kota Gorontalo	S.a.a.	
			Dulalowo Kota Gorontalo	S.a.a.	
			JIn Raja Eyato Kota Gorontalo	S.a.a.	
		-	Batubarani Kota Gorontalo	S.a.a.	
31.	Maluku	6	Desa Kamarian, kec. Kairatu, Kab. Seram Bagian Barat	S.a.a.	
			Desa Kamal, Kec. Kairatu barat, Kab. Seram Bagian Barat	S.a.a.	2021
			Desa Batu Merah, kec. Sirimau, Kota Ambon	S.a.a.	
			Desa Benteng, kec. Nusaniwe, Kota Ambon	S.a.a.	
			Kel. Kudamati, kec. Nusaniwe, Kota Ambon	S.a.a.	
			Kel. Dullah Darat, Kota Tual	S.a.a.	
32.	North Maluku	7	Kel. Dufa-Dufa Kec. Ternate Utara Kota Ternate	S.a.a.	2021
			Desa Gufasa Kec. Jailolo Kabupaten Halmahera Barat	S.a.a.	
			Desa Yayasan Kec. Morotai Selatan Kab. Pulau Morotai	S.a.a.	
			Desa Amasing Kec. Bacan Kab. Halmahera Selatan	S.a.a.	
			Desa Fidijaya Kec. Buli Kabupaten Halmahera Tengah	Alert	
			Desa Buli Kec. Buli Kabupaten Halmahera Timur	S.a.a.	
			Desa Fugudu Kec. Sanana Kab. Kepulauan Sanana	S.a.a.	
33.	Papua	5	Kel. Hamadi Kota Jayapura	S.a.a.	2021
			Kel. Imbi Kota Jayapura	S.a.a.	
			Kel. Seringgu Kota Merauke	S.a.a.	
			Kel. Sriwini Kota Nabire	S.a.a.	
			Distrik Muaratami Kota Jayapura	S.a.a.	
34.	West Papua	4	Kel. Remu Selatan, Distrik Sorong Manoi, Kota Sorong	Danger	2021
			Kel. Malaingkedi, Distrik Sorong Manoi, Kota Sorong	Danger	
			Kel. Sanggeng, Distrik Manokwari Barat, Kab. Manokwari	S.a.a.	
			Kel. Malanu, Distrik Sorong Utara, Kota Sorong	S.a.a.	
	Total	933			

Table 2.3.Total Drug-prone Regions Based on the Category of Danger and Alert by
Province in Indonesia, Year 2020

	B erry in the	Cate	gory
No.	Province	Danger	Alert
1.	Aceh	49	42
2.	North Sumatera	53	2
3.	West Sumatera	11	0
4.	Bengkulu	8	0
5.	South Sumatera	0	8
6.	Riau Islands	0	9
7.	Bangka Belitung	5	1
8.	Riau	25	4
9.	Jambi	9	2
10.	Lampung	7	21
11.	Banten	1	18
12.	DKI Jakarta	1	75
13.	West Java	12	10
14.	Central Java	16	2
15.	DI Yogyakarta	0	6
16.	East Java	7	16
17.	Bali	4	29
18.	East Nusa Tenggara	0	13
19.	West Nusa Tenggara	6	23
20.	South Kalimantan	12	17
21.	Central Kalimantan	4	1
22.	North Kalimantan	0	16
23.	West Kalimantan	26	2
24.	East Kalimantan	81	100
25.	North Sulawesi	31	81
26.	South Sulawesi	0	7
27.	Central Sulawesi	3	1
28.	Southeast Sulawesi	9	0
29.	West Sulawesi	12	0
30.	Gorontalo	1	12
31.	Maluku	0	6
32.	North Maluku	0	7
33.	Рариа	0	5
34.	West Papua	4	0
	Total RNN Deputy of Community Empowerment, M	397	536

No.ProvinceTTLRegion1.Aceh23Gp Meunasah Bungo Kec. Peudada Kab. Desa Pepelah, Kec Pining Dan Desa Aguse Blangkejeren Gayo Lues Gp Pusong Lama, Kec. Banda Sakti, Kab. Lhoksemauwe Lamteuba, Kec. Seulimeum Kab Aceh Bes Gampong Alue Deah Teungoh, Kec. Meu Banda Aceh Desa Agusen Kec. Blangkejeren, Kab. Gay Kampung Sepang Kec. Blangkejeren Kab. Kampung Pertik Kec. Pining Kab. Gayo Lu Kampung Ulun Tanoh Kec. Kuta Panjang Lues Gampong Pusong Baro, Kec. Banda Sakti, Lhokseumawe Gp Jangka Masjid Kec. Jangka Kab. Bireu Gp Alue Buya Pasi Kec. Jangka Kab. Bireu	en Kec. sar raxa, Kota ro Lues Gayo Lues les Kab. Gayo , Kota
Desa Pepelah, Kec Pining Dan Desa Aguse Blangkejeren Gayo Lues Gp Pusong Lama, Kec. Banda Sakti, Kab. Lhoksemauwe Lamteuba, Kec. Seulimeum Kab Aceh Bes Gampong Alue Deah Teungoh, Kec. Meu Banda Aceh Desa Agusen Kec. Blangkejeren, Kab. Gay Kampung Sepang Kec. Blangkejeren Kab. Kampung Pertik Kec. Pining Kab. Gayo Lu Kampung Ulun Tanoh Kec. Kuta Panjang Lues Gampong Pusong Baro, Kec. Banda Sakti, Lhokseumawe Gp Jangka Masjid Kec. Jangka Kab. Bireue	en Kec. sar raxa, Kota ro Lues Gayo Lues les Kab. Gayo , Kota
Blangkejeren Gayo LuesGp Pusong Lama, Kec. Banda Sakti, Kab. LhoksemauweLamteuba, Kec. Seulimeum Kab Aceh BesGampong Alue Deah Teungoh, Kec. Meu Banda AcehDesa Agusen Kec. Blangkejeren, Kab. Gay Kampung Sepang Kec. Blangkejeren Kab. Kampung Pertik Kec. Pining Kab. Gayo Lu Kampung Ulun Tanoh Kec. Kuta Panjang LuesGampong Pusong Baro, Kec. Banda Sakti, LhokseumaweGp Jangka Masjid Kec. Jangka Kab. Bireue Gp Alue Buya Pasi Kec. Jangka Kab. Bireue	sar raxa, Kota /o Lues Gayo Lues es Kab. Gayo , Kota
Gp Pusong Lama, Kec. Banda Sakti, Kab. LhoksemauweLamteuba, Kec. Seulimeum Kab Aceh BesGampong Alue Deah Teungoh, Kec. MeuBanda AcehDesa Agusen Kec. Blangkejeren, Kab. GayKampung Sepang Kec. Blangkejeren Kab. Kampung Pertik Kec. Pining Kab. Gayo LuKampung Ulun Tanoh Kec. Kuta Panjang LuesGampong Pusong Baro, Kec. Banda Sakti, LhokseumaweGp Jangka Masjid Kec. Jangka Kab. BireueGp Alue Buya Pasi Kec. Jangka Kab. Bireue	raxa, Kota /o Lues Gayo Lues les Kab. Gayo , Kota
Lhoksemauwe Lamteuba, Kec. Seulimeum Kab Aceh Bes Gampong Alue Deah Teungoh, Kec. Meu Banda Aceh Desa Agusen Kec. Blangkejeren, Kab. Gay Kampung Sepang Kec. Blangkejeren Kab. Kampung Pertik Kec. Pining Kab. Gayo Lu Kampung Ulun Tanoh Kec. Kuta Panjang Lues Gampong Pusong Baro, Kec. Banda Sakti, Lhokseumawe Gp Jangka Masjid Kec. Jangka Kab. Bireue Gp Alue Buya Pasi Kec. Jangka Kab. Bireue	raxa, Kota /o Lues Gayo Lues les Kab. Gayo , Kota
Lamteuba, Kec. Seulimeum Kab Aceh Bes Gampong Alue Deah Teungoh, Kec. Meu Banda Aceh Desa Agusen Kec. Blangkejeren, Kab. Gay Kampung Sepang Kec. Blangkejeren Kab. Kampung Pertik Kec. Pining Kab. Gayo Lu Kampung Ulun Tanoh Kec. Kuta Panjang Lues Gampong Pusong Baro, Kec. Banda Sakti, Lhokseumawe Gp Jangka Masjid Kec. Jangka Kab. Bireu Gp Alue Buya Pasi Kec. Jangka Kab. Bireu	raxa, Kota /o Lues Gayo Lues les Kab. Gayo , Kota
Gampong Alue Deah Teungoh, Kec. Meu Banda Aceh Desa Agusen Kec. Blangkejeren, Kab. Gay Kampung Sepang Kec. Blangkejeren Kab. Kampung Pertik Kec. Pining Kab. Gayo Lu Kampung Ulun Tanoh Kec. Kuta Panjang Lues Gampong Pusong Baro, Kec. Banda Sakti, Lhokseumawe Gp Jangka Masjid Kec. Jangka Kab. Bireue Gp Alue Buya Pasi Kec. Jangka Kab. Bireue	raxa, Kota /o Lues Gayo Lues les Kab. Gayo , Kota
Banda Aceh Desa Agusen Kec. Blangkejeren, Kab. Gay Kampung Sepang Kec. Blangkejeren Kab. Kampung Pertik Kec. Pining Kab. Gayo Lu Kampung Ulun Tanoh Kec. Kuta Panjang Lues Gampong Pusong Baro, Kec. Banda Sakti, Lhokseumawe Gp Jangka Masjid Kec. Jangka Kab. Bireue Gp Alue Buya Pasi Kec. Jangka Kab. Bireue	/o Lues Gayo Lues les Kab. Gayo , Kota
Kampung Sepang Kec. Blangkejeren Kab. Kampung Pertik Kec. Pining Kab. Gayo Lu Kampung Ulun Tanoh Kec. Kuta Panjang Lues Gampong Pusong Baro, Kec. Banda Sakti, Lhokseumawe Gp Jangka Masjid Kec. Jangka Kab. Bireu Gp Alue Buya Pasi Kec. Jangka Kab. Bireu	Gayo Lues es Kab. Gayo , Kota
Kampung Pertik Kec. Pining Kab. Gayo Lu Kampung Ulun Tanoh Kec. Kuta Panjang Lues Gampong Pusong Baro, Kec. Banda Sakti, Lhokseumawe Gp Jangka Masjid Kec. Jangka Kab. Bireu Gp Alue Buya Pasi Kec. Jangka Kab. Bireu	ies Kab. Gayo , Kota
Kampung Ulun Tanoh Kec. Kuta Panjang Lues Gampong Pusong Baro, Kec. Banda Sakti, Lhokseumawe Gp Jangka Masjid Kec. Jangka Kab. Bireu Gp Alue Buya Pasi Kec. Jangka Kab. Bireu	Kab. Gayo , Kota
Lues Gampong Pusong Baro, Kec. Banda Sakti, Lhokseumawe Gp Jangka Masjid Kec. Jangka Kab. Bireu Gp Alue Buya Pasi Kec. Jangka Kab. Bireu	, Kota
Gampong Pusong Baro, Kec. Banda Sakti, Lhokseumawe Gp Jangka Masjid Kec. Jangka Kab. Bireu Gp Alue Buya Pasi Kec. Jangka Kab. Bireu	,
Gp Jangka Masjid Kec. Jangka Kab. Bireu Gp Alue Buya Pasi Kec. Jangka Kab. Bireu	en
Gp Alue Buya Pasi Kec. Jangka Kab. Bireu	201
	0.0
	2 m
Gp Meunasah Bungo Kec. Peudada Kab.	bireuen
Gp Kukue Kec. Peudada Kab. Bireuen	linguan
Gp Cot Geureundong Kec. Jeumpa Kab. E	
Gp Kuala Jeumpa Kec. Jeumpa Kab. Bireu	
Gp Balee Daka Kec. Peulimbang Kab. Bire	
Gp Blang Samagadeng Kec. Pandrah Kab.	
Gp Kuala Cerape Kec. Jangka Kab. Bireue	In the second
Gp Cureh Baroh Kec. Simpang Mamplam	
Gp Monkeulayu Kec. Gandapura Kab. Bir	
Gp Seunebok Plimbang Kec. Peulimbang	
Gampong Neusu Aceh, Kec, Baiturraman Aceh	, Kota Banda
2. North Sumatera 6 Kelurahan Lalang Kec. Medan Sunggal Ke	ota Medan
Kelurahan Babura, Kec. Medan Sunggal, Sumut	Kota Medan,
Kelurahan Gading Kec. Datuk Bandar Kot	а
Tanjungbalai	
Desa Pantai Labu Pekan, Kec. Pantai Labu Serdang	ı Kab. Deli
Desa Siobon Kec. Panyabungan Kab. Mar	ndailing Natal
Desa Pardomuan, Desa Huta Bangun, De	1.000
Tinggi, Desa Banjar Lancat Kecamatan Pa	
Timur Kabupaten Mandailing Natal	

Table 2.4.Total Drug-prone and Vulnerable Regions that are Invervened by Alternative
Empowerment Programs by Province, in 2020

3.West Sumatera1Kec. Padang Barat dan Kel. Pasir Nan Tigo Tangah Kota Padang4.Riau1Kampung Dalam, Kec. Senapelan, Kota Pe Provinsi Riau5.Jambi1Desa Unit 3 Kec. Sungai Bahar, Kab. Muar Kelurahan Sukarami Kecamatan Sukarami Lokalisasi kampung baru Palembang Desa Ibul Besar II Kec. Pemulutan, Kab Og Kelurahan Cereme Taba Kecamatan Lubu Timur II Kota Lubuklinggau7.Lampung6Kelurahan Jagabaya II Kecamatan Way Ha	kanbaru, o Jambi pada an Ilir klinggau
 4. Riau 1. Kampung Dalam, Kec. Senapelan, Kota Perovinsi Riau 5. Jambi 6. South Sumatera 7. South Sumatera 8. Kelurahan Sukarami Kecamatan Sukarami Lokalisasi kampung baru Palembang 7. Desa Ibul Besar II Kec. Pemulutan, Kab Og 7. Kelurahan Cereme Taba Kecamatan Lubul 7. Timur II Kota Lubuklinggau 	o Jambi pada jan Ilir klinggau
5.Jambi1Desa Unit 3 Kec. Sungai Bahar, Kab. Muar6.South Sumatera3Kelurahan Sukarami Kecamatan Sukarami Lokalisasi kampung baru Palembang Desa Ibul Besar II Kec. Pemulutan, Kab Og Kelurahan Cereme Taba Kecamatan Lubul Timur II Kota Lubuklinggau	pada jan Ilir klinggau
Lokalisasi kampung baru Palembang Desa Ibul Besar II Kec. Pemulutan, Kab Og Kelurahan Cereme Taba Kecamatan Lubu Timur II Kota Lubuklinggau	an Ilir klinggau
Kelurahan Cereme Taba Kecamatan Lubu Timur II Kota Lubuklinggau	klinggau
7. Lampung 6 Kelurahan Jagabaya II Kecamatan Way Ha	lim Kota
Bandar Lampung	
Kelurahan Kaliawi, Kec. Tanjungkarang Pu Bandar Lampung	sat, kota
Desa Adi Rejo, KEC.Jabung, Lampung Timu	ur
Desa Gunung Sugih Besar, Kec. Sekampur Lampung Timur	ng Udik,
Kelurahan Blambangan Umpu, Kec. Blamb Umpu, Kab. Way Kanan	bangan
Desa Merak Batin Kec. Atar Kab. Lampung	g Selatan
8. Bangka Belitung 1 Kel. Tanjung Kec. Muntok, Kota Bangka Ba	arat
9. Riau Islands 2 Kampung Selayang Kel. Muka Kuning, Kec Batam	. Sei Beduk,
Kel. Telukuma, Kec: Tebing, Karimun	
10. Bengkulu 1 Kel. Lempuing, Kecamatan Ratu Agung, Ke	
11.DKI Jakarta4Kel. Mangga Dua Selatan, Kec. Sawah Bes	and the second se
Kelurahan Manggarai, Kecamatan Setiabu Adm. Jakarta Selatan	ıdi, Kota
Kelurahan kayu Putih, Mardongan, Puloga Jaktim	adung,
Kebon Pisang RW 12 Kel/Kec. Tanjung Prio Utara	ok, Jakarta
12. Banten 1 Kel. Cipare, Kec. Kota Serang	
13. West Java 5 Desa Balongan, Kec Balongan, kab Indram	nayu
Desa Batulayang, Desa Jogjogan, Desa Leu Kecamatan Cisarua	uwimalang,
Desa Mundu Pesisir Kec. Mundu, Kab. Cire	ebon
Desa Kujang, Kecamatan Cikoneng, Kabup	oaten Ciamis
Kelurahan Pancoran Mas, Kecamatan Pan Kota Depok	coran Mas,
14. Central Java 2 Kelurahan/Kec. Banyumanik Kota Semara	ang
Desa Mertoyudan, Kec. Mertoyudan, Kab	. Magelang

No.	Province	TTL	Region
15.	D.I. Yogyakarta	1	Desa Sentolo, Kec. Sentolo, Kab. Kulonprogo
16.	East Java	4	Kelurahan Tunjung, Kec. Burneh, Kab. Bangkalan
			Desa Kolor, Kec. Kota, Kab. Sumenep
			Desa Ngunut Kecamatan Ngunut Kab. Tulungagung
			Kelurahan Tunjung, Kec. Burneh, Kab. Bangkalan
17.	West Kalimantan	2	Desa Jongkong Kanan, Kec. Jongkong Kabupaten Kapuas Hulu, Kalbar
			Kel. Kedamin Hilir, Kec. Putussibau Selatan, Kab. Kapuas Hulu, Kalbar
18.	Central Kalimantan	1	Kelurahan Pahandut, Kec. Pahandut Kota Palangka Raya
19.	South Kalimantan	2	Desa Tunggul Irang Ilir, Kecamatan Martapura Kota
			Kelurahan Pekauman, Kec. Banjarmasin Selatan, Kota Banjarmasin, Kalsel
20.	East Kalimantan	1	Kel. Loktuan, Kec. Bontang Utara, Bontang
21.	North Kalimantan	1	Kel. Nunukan Timur, Kec. Nunukan, Kota Nunukan
22.	North Sulawesi	1	Kelurahan Wawonasa Kecamatan Singkil Kota Manado
23.	Central Sulawesi	1	Kelurahan Tavanjuka, Kelurahan Palupi, Kecamatan Tatanga, Kota Palu
24.	South Sulawesi	3	Kampung Sapiria, Kel. Lembo, Kec Tallo, Kota Makasar
			Kelurahan Pampang, Kecamatan Panakukkang, Kota Makassar, Sulsel
			Kampung Tondon Mamullu dan Salubarani Kec. Makale Kab. Tana Toraja
25.	Southeast Sulawesi	1	Kelurahan Mandonga, Kec. Kendari/Kendari
26.	West Sulawesi	1	Kelurahan Baras dan Bambalamotu Kec. Baras Kab. Pasangkayu
27.	Maluku	1	Negeri Kamrian, Kec. Kairatu, Kab. Seram Bagian Barat
28.	North Maluku	1	Kelurahan Kalumpang Kec. Ternate Tengah
29.	Bali	1	Desa Beraban Kecamatan Kediri, Kabupaten Tabanan
30.	West Nusa	2	Kelurahan Monggonao Kec. Mpunda Kota Bima
	Tenggara		Desa Senggigi, Kec. Batu Layar, Lombok Barat, NTB
31.	East usa Tenggara	1	Kelurahan Alak, Kecamatan Alak, Kota Kupang Kupang
32.	Gorontalo	1	Kelurahan Biawu, Kelurahan Biawao, Kota Gorontalo
33.	Papua	1	Kelurahan Argapura Distrik Jayapura Selatan Kota Jayapura
34.	West Papua	1	Kelurahan Remu Utara- Kec. Sorong, Kota Sorong, West Papua
	Total	85	
			werment March 2021

B. PREVENTION

1. Data of Communication, Information and Education (CIE) P4GN Traveling Activies by BNNP in 2020

No.	Region	Total Activities	Total Participants
1.	Center	114	13,424
2.	Aceh	392	224,065
3.	North Sumatera	245	38,923
4.	West Sumatera	2,463	758,043
5.	Jambi	133	13,140
6.	Riau Islands	170	25,724
7.	Riau	225	14,208
8.	Bangka Belitung	306	81,134
9.	South Sumatera	111	19,152
10.	Bengkulu	341	72,635
11.	Lampung	168	58,600
12.	Banten	394	65,867
13.	DKI Jakarta	789	128,933
14.	West Java	116	18,962
15.	Central Java	260	29,907
16.	DI Yogyakarta	179	6,805
17.	East Java	13	1,698
18.	Bali	32	2,329
19.	North Kalimantan	753	586,764
20.	West Kalimantan	272	32,964
21.	South Kalimantan	52	2,951
22.	Central Kalimantan	164	13,962
23.	East Kalimantan	380	94,733
24.	West Nusa Tenggara	143	58,214
25.	East Nusa Tenggara	17	8,966
26.	West Sulawesi	16	840
27.	South Sulawesi	125	16,582
28.	Central Sulawesi	41	3,219
29.	Southeast Sulawesi	186	23,338
30.	North Sulawesi	175	379,957
31.	Gorontalo	229	14,733
32.	Maluku	125	13,244
.33	North Maluku	43	5,166
34.	Рариа	140	16,905
35.	West Papua	1,374	473,969
	Total	10,686	3,320,056

Table 2.5. Total Traveling CIE P4GN Activities by BNNP

Source: Drug Information System (SIN), March 2021

Table 2.6. Total Information Dissemination Activities (Printing, Broadcast, Online and Conventional by BNNP

No.	Province	Total Activities
1.	Center	30
2.	Aceh	48
3.	North Sumatera	296
4.	West Sumatera	71
5.	Jambi	9
6.	Riau	16
7.	Riau Islands	2
8.	Bangka Belitung	2
9.	South Sumatera	55
10.	Bengkulu	45
11.	Lampung	20
12.	Banten	5
13.	DKI Jakarta	8
14.	West Java	126
15.	Central Java	103
16.	DI Yogyakarta	103
10.	East Java	264
17.	Bali	53
19.	North Kalimantan	5
20.	West Kalimantan	39
20.	South Kalimantan	39
21.	Central Kalimantan	42
23.	East Kalimantan	87
24.	West Nusa Tenggara	37
25.	East Nusa Tenggara	8
26.	West Sulawesi	16
27.	South Sulawesi	3
28.	Central Sulawesi	19
29.	Southeast Sulawesi	52
30.	North Sulawesi	14
31.	Gorontalo	8
32.	Maluku	10
33. 34.	North Maluku Papua	8
34.	West Papua	5
	Total	1,543
	Total	1,545

Source: Drug Information System (SIN), March 2021

2. Anti-Drug Actitivist Data, Year 2020

Table 2.7. Total Number of Anti-Drug Activists by Province

No.	Region	Total Activists	Remarks
1.	Aceh	350	
2.	North Sumatera	421	
3.	West Sumatera	135	
4.	Riau	150	
5.	Jambi	110	
6.	Lampung	160	
7.	Riau Islands	120	
8.	South Sumatera	265	
9.	Bangka Belitung	60	
10.	Bengkulu	0	
11.	DKI Jakarta	0	
12.	Banten	0	
13.	West Java	450	
14.	Central Java	300	
15.	DI Yogyakarta	215	
16.	East Java	546	
17.	West Kalimantan	240	
18.	Central Kalimantan	0	
19.	South Kalimantan	230	
20.	East Kalimantan	129	
21.	West Nusa Tenggara	50	
22.	North Kalimantan	60	
23.	North Sulawesi	151	
24.	Central Sulawesi	188	
25.	South Sulawesi	98	
26.	Southeast Sulawesi	137	
27.	West Sulawesi	60	
28.	Maluku	117	
29.	North Maluku	105	
30.	Bali	188	
31.	East Nusa Tenggara	120	
32.	Gorontalo	137	
33.	Рариа	74	
34.	West Papua	30	
	Total	5,396	

Source: BNN Deputy of Prevention, March 2021

No.	Province/Executor	Total Activists	Remarks
1.	Center	1,245	Technical Guidance and Bangpas
2.	Aceh	1,592	Technical Guidance and Bangpas
3.	Bangka Belitung	1,552	Technical Guidance and Bangpas
4.	Bali	510	Technical Guidance and Bangpas
5.	Banten	205	Technical Guidance and Bangpas
6.	Bengkulu	319	Technical Guidance and Bangpas
7.	DI Yogyakarta	222	Technical Guidance and Bangpas
8.	DKI Jakarta	383	Technical Guidance and Bangpas
9.	Gorontalo	560	Technical Guidance and Bangpas
10.	West Java	1,308	Technical Guidance and Bangpas
11.	Jambi	1,130	Technical Guidance and Bangpas
12.	Central Java	1,337	Technical Guidance and Bangpas
13.	East Java	6,161	Technical Guidance and Bangpas
14.	West Kalimantan	523	Technical Guidance and Bangpas
15.	South Kalimantan	699	Technical Guidance and Bangpas
16.	North Kalimantan	241	Technical Guidance and Bangpas
17.	Central Kalimantan	172	Technical Guidance and Bangpas
18.	East Kalimantan	360	Technical Guidance and Bangpas
19.	Riau Islands	227	Technical Guidance and Bangpas
20.	Lampung	764	Technical Guidance and Bangpas
21.	Maluku	307	Technical Guidance and Bangpas
22.	North Maluku	365	Technical Guidance and Bangpas
23.	West Nusa Tenggara	695	Technical guidance and Bangpas
24.	East Nusa Tenggara	447	Technical Guidance and Bangpas
25.	Papua	207	Technical Guidance and Bangpas
26.	West Papua	92	Technical Guidance and Bangpas
27.	Riau	315	Technical Guidance and Bangpas
28.	West Sulawesi	118	Technical Guidance and Bangpas
29.	South ulawesi	327	Technical Guidance and Bangpas
30.	Central Sulawesi	572	Technical Guidance and Bangpas
31.	Southeast Sulawesi	250	Technical Guidance and Bangpas
32.	North Sulawesi	440	Technical Guidance and Bangpas
33.	West Sumatera	448	Technical Guidance and Bangpas
34.	South Sumatera	970	Technical Guidance and Bangpas
35.	North Sumatera	1,310	Technical Guidance and Bangpas
	Total	24,981	
1			

Table 2.8. Total Anti-Drug Acvitists Data by Province

3. Total Number of Urine Tests by Province, and Total Positive Results, in 2020

Table 2.9. Total Number of Urine Tests Conducted by BNN Deputy of Community Empowerment

No.	Agency	Total Agencies	Total Participants	Total Positive Results
1.	Government Agency	56	8,839	3
2.	Private Institution	14	1,765	25
3.	Educational Institution	5	1,425	4
4.	Community Neighbourhood	1	14	0
	Jumlah	76	12,043	32

Source: BNN Deputy of Community Empowerment, March 2021

Table 2.10. Total Number of Urine Tests Conducted by BNNP

Table	2.10. Total Number of Office	rests conducted	Sy Diata		
No.	Province	Total Urine	Total	Total Positive	
NO.	Flovince	Tests	Participants	Results	
1.	Aceh	166	4,850	93	
2.	Bangka Belitung	19	935	0	
3.	Bali	69	2,981	1	
4.	Banten	16	497	1	
5.	Bengkulu	26	905	0	
6.	DI Yogyakarta	10	1,231	0	
7.	DKI Jakarta	33	4,923	12	
8.	Gorontalo	37	1,604	0	
9.	West Java	170	10,402	21	
10.	Jambi	15	1,163	0	
11.	Central Java	98	6,886	18	
12.	East Java	320	13,439	35	
13.	West Kalimantan	41	2,785	15	
14.	South Kalimantan	144	6,968	70	
15.	North Kalimantan	24	1,296	17	
16.	Central Kalimantan	21	765	18	
17.	East Kalimantan	63	7,161	56	
18.	Riau Islands	41	1,441	10	
19.	Lampung	71	3,871	42	
20.	Maluku	27	1,583	11	
21.	North Maluku	30	1,272	1	
22.	West Nusa Tenggara	107	3,578	15	
23.	East Nusa Tenggara	20	1,638	0	
24.	Papua	50	1,395	10	
25.	West Papua	10	479	1	
26.	Riau	33	2,765	32	
27.	West Sulawesi	6	324	0	
28.	South Sulawesi	62	3,664	4	
29.	Central Sulawesi	50	1,929	19	
30.	Southeast Sulawesi	96	2,693	5	
31.	North Sulawesi	51	1,853	0	
32.	West Sumatera	21	962	7	
33.	South Sumatera	136	6,961	48	
34.	North Sumatera	2,867	3,2007	252	
	Total	5,026	14,9249	846	

Table 2.11. Total Number of Farmers Empowered at the Cannabis Cultivation A	Area
---	------

No.	Region	Total Farmers (Person)	Commodity	Cultivation Area (Ha)
1.	Aceh Besar	55	Corn	60
2.	Bireuen	35	Corn	30
3.	Gayo Lues	78	Corn	59
	Total	168		149

Table 2.12. Total Change of Profession (Handicraft) in City Drug-prone Areas

No.	Area	Total Persons	Rmrk	
1.	Kel. Babura, Kec. Medan Sunggal, Kota Medan, North Sumatera	50		
2.	Kel. Pekauman, Kec. South Banjarmasin, Kota Banjarmasin, South Kalimantan 50			
3.	Senggigi, Mataram, West Nusa Tenggara	50		
4.	Panakukkang, Kota Makassar, South Sulawesi	50		
5.	Kapuas Hulu, West Kalimantan	40		
6.	Jongkong, West Kalimantan	40		
7.	Desa Lamteuba, Seulimeum, Aceh Besar, Aceh	50		
8.	Balekada, Peulimbang Bireun, Aceh	50		
9.	Pepelah, Pining, Gayo Lues, Aceh	50		
10.	Kel. Babura, Kec. Medan Sunggal, Kota Medan, North Sumatera	50		
	Total	480		

Source: BNN Deputy of Community Empowerment, March 2021

Table 2.13. Total Intervention Programs Related to Alternative Empowerment in Drugprone Areas

No.	Province	Area	Training in	Executor	Total Partici- pants
1.	Aceh	Gp Pepelah, Kec. Pining Kab. Gayo Lues	Hydram pump instalation	Dit. Dayatif	50
		Desa Pepelah, Kec Pining Dan Desa Agusen Kec. Blangkejeren Gayo Lues	Making of soap packaging according to local wisdom	BNNP Aceh	15
		Gp. Pusong Lama, Kec. Banda Sakti, Kab. Lhoksemauwe	Aircon Service	BNNP Aceh	15
		Kemukiman Lamteuba Kec. Seulimeum Kab. Aceh Besar	Sewing	Dit. Dayatif	50
		Lamteuba, Kec. Seulimeum Kab Aceh Besar	Gabion wire	BNNP Aceh	15
		Gampong Alue Deah Teungoh, Kec. Meuraxa, Kota Banda Aceh Desa Agusen Kec. Blangkejeren, Kab. Gayo Lues	Electricity Installation	BNNP Aceh	15
			Making environmental friendly herbal soap	BNNK Gayo Lues	15
		Kampung Sepang Kec. Blangkejeren Kab. Gayo Lues	Making environmental friendly herbal soap	BNNK Gayo Lues	15
		Kampung Pertik Kec. Pining Kab. Gayo Lues	Making environmental friendly herbal soap	BNNK Gayo Lues	15

No.	Province	Area	Training in	Executor	Total Partici- pants
		Kampung Ulun Tanoh Kec. Kuta Panjang Kab. Gayo Lues	Making environmental friendly herbal soap	BNNK Gayo Lues	15
		Gampong Pusong Baro, Kec. Banda Sakti, Kota Lhokseumawe	The training may be crispy	BNNK Lhokseuma we	15
		Gp Jangka Masjid Kec. Jangka Kab. Bireuen	Making of fish feed	BNNK Bireuen	15
		Gp Alue Buya Pasi Kec. Jangka Kab. Bireuen	Making of liquid and solid soap	BNNK Bireuen	15
		Ring well and wind holes	Handicraft Making of creative cushion and sewing using quilting technique	BNNP Aceh	15
		Gp Meunasah Bungo Kec. Peudada Kab. Bireuen	Making of concrete brick, paving block, ring well and wind holes	BNNK Bireuen	15
		Gp Kukue Kec. Peudada Kab. Bireuen	Making of liquid and solid soap	BNNK Bireuen	15
		Gp Cot Geureundong Kec. Jeumpa Kab. Bireuen	Making of liquid and solid soap	BNNK Bireuen	15
		Gp Kuala Jeumpa Kec. Jeumpa Kab. Bireuen	Making of liquid and solid soap	BNNK Bireuen	15
		Gp Balee Daka, Kec. Peulimbang Kab. Bireuen	Training in sewing	Dit. Dayatif	50
		Gp Balee Daka Kec. Peulimbang Kab. Bireuen	Making of liquid and solid soap	BNNK Bireuen	15
		Gp Blang Samagadeng Kec. Pandrah Kab. Bireuen	Making of liquid and solid soap	BNNK Bireuen	15
		Gp Kuala Cerape Kec. Jangka Kab. Bireuen	Making of liquid and solid soap	BNNK Bireuen	15
		Gp Cureh Baroh Kec. Simpang Mamplam Kab. Bireuen	Making of liquid and solid soap	BNNK Bireuen	15
		Gp Monkeulayu Kec. Gandapura Kab. Bireuen	Making of liquid and solid soap	BNNK Bireuen	15
		Gp Seunebok Plimbang Kec. Peulimbang Kab. Bireuen	Making of liquid and solid soap	BNNK Bireuen	15
		Gampong Neusu Aceh, Kec, Baiturraman, Kota Banda Aceh	Making of liquid soap	BNNK Banda Aceh	15
2.	North Sumatera	Kelurahan Babura, Kecamatan Medan Sunggal, Kota Medan, Sumut	Handicraft (Creation of flower pots with Stones and with acrylic, Creation of Miniature Display from burlap material, Making Accessories from Clay, from knitted wool, and Batik	Dit. Dayatif	50
		Kelurahan Lalang Kecamatan Medan Sunggal Kota Medan	Handicraft in the making of mouth covers	BNNP Sumut	30
		Kelurahan Gading Kec. Datuk Bandar Kota Tanjungbalai	Catfish farming in Barrels and Buckets	BNNK Tanjung Balai	15
		Desa Pantai Labu Pekan, Kec. Pantai Labu Kab. Deli Serdang	Salting dry fish	BNNK Deli Serdang	15
		Desa Pardomuan, Desa Huta Bangun, Desa Huta Tinggi, Desa Banjar Lancat Kec. Panyabungan Timur Kabupaten Mandailing Natal	Training in the Technique of post harvest coffee beans stripping	Dit. Dayatif	50
		Desa Siobon Kec. Panyabungan Kab. Mandailing Natal	Chilli farming	BNNK Mandailing Natal	15

No.	Province	Name of Region	Training	Executor	Total Partici- pants
3.	West Sumatera	Kec. Padang Barat Dan Kel. Pasir Nan Tigo Kec. Koto Tangah Kota Padang	Training in Batik	BNNP Sumatera Barat	15
4.	Riau	Kampung Dalam, Kec. Senapelan, Kota Pekanbaru, Provinsi Riau	 Training in Songket Handicraft from Riau Training in the making of tissue box from Riau songket Training in the making of mouth covers and songket pouch 	BNNP Riau	15
5.	Jambi	Desa Unit 3 Kec. Sungai Bahar, Kab. Muaro Jambi	Handicraft	BNNP Jambi	11
6.	South Sumatera	Kelurahan Sukarami Kecamatan Sukarami Pada Lokalisasi Kampung Baru Palembang	Culinary	BNNP Sumatera Selatan	15
		Desa Ibul Besar Ii Kec. Pemulutan, Kab Ogan Ilir	Screen printing on Cups, Clothes and Shirts.	BNNK Ogan Ilir	15
		Kelurahan Cereme Taba Kecamatan Lubuklinggau Timur li Kota Lubuklinggau	Learning to know Batik, tools and material. Making of handmade batik, printing batik, batik combination, abstract batik, wax removing from batik, and batik colouring	BNNK Lubuk- linggau	15
7.	Lampung	Kelurahan Jagabaya li Kecamatan Way Halim Kota Bandar Lampung	Screen printing	BNNP Lampung	15
		Kelurahan Kaliawi, Kec. Tanjungkarang Pusat, Kota Bandar Lampung	Handicraft, Plate hood, tissue box, women's wallet, Mineral water cover	BNNP Lampung	15
		Desa Adi Rejo, Kec.Jabung, Lampung Timur	Tapis handicraft from Lampung	BNNP Lampung	15
		Desa Gunung Sugih Besar, Kec. Sekampung Udik, Lampung Timur	Handicraft, plate hoods, tissue box, women's wallet, mineral water cover	BNNP Lampung	15
		Kelurahan Blambangan Umpu, Kec. Blambangan Umpu, Kab.Way Kanan	Handicraft from coconut shell	BNNP Lampung	15
		Desa Merak Batin Kec. Atar Kab. Lampung Selatan	Lampung Tapis handicraft	BNNK Lampung Selatan	15
8.	Bangka Belitung	Kel. Tanjung Kec. Muntok, Kota Bangka Barat	Mushroom Cultivation BNNP Kepulaua Bangka Belitung		15
9.	Riau Islands	Kampung Selayang Kel. Muka Kuning, Kec. Sei Beduk, Batam.	Catfish farming in a Bucket.	BNNP Kepulauan Riau	15
		Kel. Telukuma, Kec: Tebing, Karimun	Frozen food culinary products, Mackerel Nugget, Epok-Epok Pie, Brownies	BNNK Karimun	15
10.	Bengkulu	Kel. Lempuing, Kecamatan Ratu Agung, Kota Bengkulu	Handicraft, Bags from rope, Cleaning Service and Aircon Service	BNNP Bengkulu	15

No.	Province	Region	Training	Executor	Total Partici- pants
11.	DKI Jakarta	Kel. Mangga Dua Selatan, Kec. Sawah Besar, Jakpus	Frozen Food and Handycraft	BNNP DKI Jakarta	14
		Kelurahan Manggarai, Kecamatan Setiabudi, Kota Adm. Jakarta Selatan	Soap making	BNNK Jakarta Selatan	15
		Kelurahan Kayu Putih, Mardongan, Pulogadung, Jaktim	Baking of Cakes/cookies	BNNK Jakarta Timur	15
		Kebon Pisang Rw 12 Kel/Kec. Tanjung Priok, Jakarta Utara	Cullinary art, baking sweet bread and pizza Handicraft Making of Totebag and Mouth cap from cloth Basic Marketing Technique	BNNK North Jakarta	15
12.	Banten	Kel. Cipare, Kec/Kota. Serang	Making of leather shoes and sandals	BNNP Banten	15
13.	West Java	Desa Balongan, Kec Balongan, Kab Indramayu	Making of Shrimp Feed	BNNP West Java	15
		Desa Batulayang, Desa Jogjogan, Desa Leuwimalang, Kecamatan Cisarua	Screen Printing and Designs	BNNK Bogor	15
		Desa Mundu Pesisir Kec. Mundu, Kab. Cirebon	Presto Bandeng (Milkfish)	BNNK Cirebon	15
		Desa Kujang, Kecamatan Cikoneng, Kabupaten Ciamis	Life Skill Training "Bread baking	BNNK Ciamis	15
		Kelurahan Pancoran Mas, Kecamatan Pancoran Mas, Kota Depok	Making of candles and Soap	BNNK Depok	15
14.	Central Java	Kelurahan/Kec. Banyumanik Kota Semarang	Training in Screen printing	BNNP Jawa Tengah	15
		Desa Mertoyudan, Kec. Mertoyudan, Kab. Magelang	Silkworm cultivation	BNN Kab. Magelang	15
15.	DI Yogyakarta	Desa Sentolo, Kec. Sentolo, Kab. Kulonprogo	Digital Screen orinting	BNNP D.I. Yogyakarta	15
16.	East Java	Kelurahan Tunjung, Kec. Burneh, Kab. Bangkalan	Manual and digital screen printing	BNNP East Java	15
		Desa Kolor, Kec. Kota, Kab. Sumenep	Haircut and beauty shop	BNNK Sumenep	15
		Desa Ngunut Kecamatan Ngunut Kab. Tulungagung	Making of herbal soap	BNNK Tulung- agung	15
		Desa Sitiarjo, Kec. Sumbermanjing, Kab. Malang	Makinga of Kokedama Kokedama	BNNK Malang	15
17.	West Kalimantan	Kel. Kedamin Hilir, Kec. Putussibau Selatan, Kab. Kapuas Hulu, Kalbar	Fish processing for food products (fish floss, Fish balls, nugget)	Dit. Dayatif	40
		Kec. Jongkong, Kab. Kapuas Hulu, Kalbar	Fish processing for food products (fish floss, fish balls, nugget)	Dit. Dayatif	40
		Desa Jongkong Kanan Kabupaten Kapuas Hulu	Sewing	BNNP West Kalimantan	10
18.	Central Kalimantan	Kelurahan Pahandut, Kec. Pahandut Kota Palangka Raya	Handycraft (rotan webbing)	BNNP Central Kalimantan	15
		Kelurahan Pekauman, Kec. Banjarmasin Selatan, Kota Banjarmasin, Kalsel	Batik, batik sasirangan creation, purun bag, brooch, sasirangan batik cover (Handicraft), Photography	Dit. Dayatif	50
		Desa Tunggul Irang Ilir, Kecamatan Martapura Kota	Making of Sasirangan batik	BNNP South Kalimantan	15

No.	Province	Region	Training	Executor	Total Partici- pants
20.	East Kalimantan	Kel. Loktuan, Kec. Bontang Utara, Bontang.	Processing of Sea Food	BNNP East Kalimantan	15
21.	North Kalimantan	Kel. Nunukan Timur, Kec. Nunukan, Kota Nunukan	Processing of seaweed, Handmade Batik, floor mat and pot decoration from polyester rope	BNNP North Kalimantan	10
22.	North Sulawesi	Kelurahan Wawonasa Kecamatan Singkil Kota Manado.	Cullinary/ Baking of cakes	BNNP North Sulawesi	15
23.	Central Sulawesi	Kelurahan Tavanjuka, Kelurahan Palupi, Kecamatan Tatanga, Kota Palu	Webbing from coconut leaf sticks	BNNP Central Sulawesi	15
24.	South Sulawesi	Kelurahan Pampang, Kecamatan Panakukkang, Kota Makassar, Sulsel	Sewing (Blouse, Mouth cap, wallet, key chain, table cloth)	Dit. Dayatif	50
		Kampung Sapiria, Kel. Lembo, Kec Tallo, Kota Makasar	Hydroponic	BNNP South Sulawesi	15
		Kampung Tondon Mamullu Dan Salubarani Kec. Makale Kab. Tana Toraja	Coffee beans processing	BNNK Tana Toraja	15
25.	Southeast Sulawesi	Kelurahan Mandonga, Kec. Kendari/Kendari	Sewing and screen printing	BNNP S,E, Sulawesi	15
26.	West Sulawesi	Kelurahan Baras Dan Bambalamotu Kec. Baras Kab. Pasangkayu.	Baking of bread	BNNP West Sulawesi	15
27.	Maluku	Negeri Kamrian, Kec. Kairatu, Kab. Seram Bagian Barat	Processing of sugar palm BNNP fruit Maluku		10
28.	North Maluku	Kelurahan Kalumpang Kec. Ternate Tengah	Making of Tote Bag souvenir and pouch	BNNP North Maluku	15
29.	Bali	Desa Beraban Kecamatan Kediri, Kabupaten Tabanan	Handicraft	BNNP Bali	15
30.	West Nusa Tenggara	Desa Senggigi, Kec. Batu Layar, Lombok Barat, Ntb	Processing of mackerel and tuna (Fish floss, fish balls, Pempek), Seaweed processing for the making of cookies.	Dit. Dayatif	50
		Kelurahan Monggonao Kec. Mpunda Kota Bima	Training in Entrepreneurship for the making of contemporary coffee.	BNNP West Nusa Tenggara	15
31.	East Nusa Tenggara	Kelurahan Alak, Kecamatan Alak, Kota Kupang Kupang	Training in the local type of weaving (Tenun ikat)	BNNP East Nusa East Tenggara	15
32.	Gorontalo	Kelurahan Biawu, Kelurahan Biawao, Kota Gorontalo	Artist Make up and Barber Shop	BNNP Gorontalo	15
33.	Papua	Kelurahan Argapura Distrik Jayapura Selatan Kota Jayapura	Hair cut BNNP Papua		15
34.	West Papua	Kelurahan Remu Utara- Kec. Sorong, Kota Sorong, Papua Barat	Knitting of Socks and Papua hat (Mambre)	BNNP West Papua	10
		Total			1.655

C. REHABILITATION

1. Data of Rehabilitated Patients (In- and Out-Patients) in the year 2020

a. Data on Drug Abusers who accessed Rehabilitation Services at Supported Community Component Rehabilitation Institutions

Table 2.14. Total Drug Abusers Based on Gender

No.	o. Gender Total	
1.	Males	947
2.	Females	277
	Total	1,224

Source: BNN Deputy of Rehabilitation, March 2021

Table 2.15. Total Drug Abusers Based on Age Group

No	Area Creating	Gend	ler	Tetal
No.	Age Group	Male	Female	Total
1.	< 18 Years	142	52	194
2.	> 18 Years	805	225	1.030
	Total	947	277	1,224

Source: BNN Deputy of Rehabilitation, March 2021

Table 2.16. Total Number of Drug Abusers Based on Level of Education

No	Education	Gen	Gender		
No.	Education	Males	Females	Total	
1.	Elementary School	79	47	126	
2.	Junior High School	121	65	186	
3.	Senior High School	681	152	833	
4.	College	66	13	79	
	Total	947	277	1,224	

Source: BNN Deputy of Rehabilitation, March 2021

Table 2.17. Total Number of Drug Abusers Based on Profession

No.	Profession	Gen	Gender		
NO.	Profession	Males	Females	Total	
1.	Civil Servant	8	0	8	
2.	Armed Force/Police	0	0	0	
3.	Private sector	389	62	451	
4.	School/College student	251	102	353	
5.	Unemployed	299	113	412	
	Total	947	277	1,224	

No	Turns of During	Gen	der	
No.	Type of Drug	Male	Female	Total
1.	Heroin	6	0	6
2.	Methadone/Buprenorphine	4	0	4
3.	Other opiates	2	19	21
4.	Sedative/ Hypnotic	102	43	145
5.	Cocaine	2	0	2
6.	Canabis	102	22	100
7.	Amphetamine	543	82	625
8.	Hallucinogen	18	4	22
9.	Barbiturate	5	0	5
10.	Inhalant	106	50	156
11.	Other drugs	223	66	285
	Total	1,113	286	1,371

Table 2.18.	Total Number of Drug Abu	isers Based on Type of Drug Used
-------------	--------------------------	----------------------------------

Source: BNN Deputy pf Rehabilitation, March 2021

b. Data on Drug Abusers Treated at BNN Rehabilitation Center, BNN Rehabilitation Hall, BNN Rehabilitation House, in 2020

Table 2.19.Total Number of Drug Abusers Treated at Rehabilitation Center, RehabilitationHall and Rehabilitation House Based on Gender

				Total P	atients			Total
No.	Admitted Residents	Lido Rehabilita tion Center, West Java	Rehabilita tion Hall, Makassar, South Sulawesi	Rehab Hall Tanah Merah East Kaliman- tan	Rehab House Batam Riau Islands	Rehab House Kalianda Lampung	Rehab House Deli Serdang	
1.	Males	361	260	259	156	143	117	1,296
2.	Females	27	11	11	7	1	0	57
	Jumlah	388	271	270	163	144	117	1,353

Source: BNN Deputy of Rehabilitation, March 2021

Table 2.20.Total Numberof Drug Abusers Treated at BNN Renabilitation Center, BNN
Rehabilitation Hall and BNN Rehabilitation House Based on Age Group

				Total P	atients			
No.	Age Group	Lido Rehab Center West Java	Baddoka Rehab Hall Makassar South Sulawesl	Rehab Hall Tanah Merah East Kaliman- tan	Rehab House Batam Riau Islands	Rehab House Kalianda Lampurrng	Rehab House Deli Serdang	Total
1.	< 12 Years	0	0	0	0	0	0	0
2.	12-18	35	50	41	14	14	10	164
3.	19-25	137	104	70	50	50	50	461
4.	26-30	78	39	78	43	25	26	289
5.	31-35	60	40	25	23	28	16	192
6.	36-40	41	23	33	18	18	14	147
7.	41-45	20	9	19	8	4	1	61
8.	>46	17	6	4	7	5	0	39
	Total	388	271	270	163	144	177	1,353

 Table 2.21. Total Number of Drug Abusers Treated at BNN Rehabilitation Center,

 Rehabilitation Hall, Rehabilitation House Based on Level of Education

				Jumlah	Pasien			
No.	Level of Education	Rehab Center Lido West Java	Baddoka Rehab Hall Makassar South Suaawesi	Rehab Hall Tanah MerahEast Kaliman- tan	Rehab House Batam Riau Islands	Rehab House Kalianda Lampung	House Rehab Deli Serdang	Total
1.	Elementary School	17	21	30	29	16	11	124
2.	Junior High School	58	54	64	29	23	31	259
3.	Senior High School	225	157	136	92	80	66	756
4.	Academy	25	4	3	4	5	2	43
5.	College	63	27	13	9	20	6	138
6.	Not Recorded	0	8	0	0	0	0	8
7.	No Schooling	0	-	2	0	0	0	2
8.	Not Finished Elementary	0	-	22	0	0	1	23
	Total	388	271	270	163	144	117	1,353

Source: BNN Deputy of Rehabilitation, March 2021

Table 2.22. Total Number of Drug Abusers Treated at BNN Rehabilitation Center, BNN Rehabilitation Hall, and BNN Rehabilitation House Based on Profession

				Total	Patients			1
No.	Profession	Rehab Center Lido West Java	Rehab Hall Baddoka Makassar Suouth Sulawesi	Rehab Hall Tanah Merah Kaltim	Rehab Hall Batam Riau Islands	Rehab House Kalianda Lampung	Rehab House Deli Serdang	Total
1.	School Student	20	26	13	3	10	8	80
2.	College Student	23	17	7	2	10	1	60
3.	Labour	4	10	0	1	8	1	24
4.	Civil Servant	14	12	9	5	9	1	50
5.	Armed Force/Police	6	6	2	-	8	1	23
6.	Private Sector Worker	40	4	21	18	17	6	106
7.	Entrepreneur	101	63	40	37	24	19	284
8.	Unemployed	158	30	158	95	41	74	556
9.	Not Recorded	0	93	0	0	8	0	101
10.	Teacher	1	0	0	0	0	0	1
11.	Physician	0	0	0	0	0	0	0
12.	Member of Regional People's Represen- tative Council (DPRD)	0	0	0	0	0	0	0
13.	Fisherman	0	1	0	1	0	1	3
14.	Seaman	0	1	0	0	0	0	1
15.	Odd job worker	0	1	0	0	2	0	3
16.	Honorary worker	1	7	2	1	7	1	19
17.	Artist	15	0	0	0	0	0	15
18.	Farmer	5	0	0	0	0	4	9
19.	House wife	0	0	3	0	0	0	3
20.	Others	0	0	15	0		0	15
	Total	388	271	270	163	144	117	1,353

Table 2.23. Total Number of Drug Abusers Treated at BNN Rehabilitation Center,
Rehabilitation Hall and Rehabilitation House Based on Marital Status

				Total	Patients		_	Total
No.	Status	Rehab Center Lido West Java	Rehab Hall Baddoka Makassar South Sulawesi	Rehab Hall Tanah Merah East Kaliman- tan	Rehab Hall Batam Riau Islands	Rehab House House Kalianda Lampung	Rehab House Deli Serdang	
1.	Married	133	97	81	56	73	33	473
2.	Single	216	156	153	99	64	79	767
3.	Widower/Widow	39	3	36	8	7	5	98
4.	Married, Not Registered	0	0	0	0	0	0	0
	Total	388	271	270	163	144	117	1,353

Source: BNN Deputy of Rehabilitation, March 2021

Table 2.24. Total Number of Drug Abusers Treated at BNN Rehabilitation Center,Rehabilitation Hall and Rehabilitation House Based on Type of Drug Abused

				Total Pa	tients			Total
No.	Main Drug Abused	Rehab Center Lido West Java	Rehab Hall Baddoka Makassar South Sulawesil	Reha Hall Tanah Merah East Kaliman- tan	Rehab House Batam Riau Islands	Rehab House Kalianda Lampung	Rehab House Deli Serdang	
1.	Heroine	2	0	0	0	0	0	2
2.	Methadone/Burprenor- phine	0	0	0	0	0	0	0
3.	Other Opiates/Analgesic	1	0	0	0	0	0	1
4.	Barbiturate	0	0	0	0	0	0	0
5.	Sedative Hypnotic	2	0	2	0	1	0	5
6.	Cocaine	0	0	0	0	0	0	0
7.	Amphetamine	205	234	253	88	125	98	1,003
8.	Canabis	15	37	2	1	8	1	64
9.	Halusinogens	0	0	0	60	2	2	64
10.	Inhalant	0	0	3	0	0	0	3
11.	Other Drugs/Substance	3	0	0	14	0	0	17
12.	NPS	12	0	0	0	0	0	12
13.	More Than 1 Drug/ Substance	148	0	10	0	8	16	182
	Total	338	271	270	163	144	117	1,353

2. Data of Community Component Rehabilitation Institutions with Supported Reinforcement, in 2020

a. List of Reinforcement Supported Community Component Rehabilitation Institutions in 2020

Table 2.25. Total Number of Reinforcement Supported Community Component Rehabilitation Institutions in 2020

No.	Province	Method	Total
1.	Aceh	Social treatment for Out-Patients	13
2.	North Sumatera	Social treatment, In- and Out-Patients	36
3.	West	Sosial treatment, Out-Patients	9
4.	Riau	Social treatment, In- and Out-Patients	12
5.	Jambi	Socia treatmentl, In- and Out-Patients	5
6.	South Sumatera	Social treatment, In-Patients	12
7.	Lampung	Social treatment, In- and Out-Patients	9
8.	Bangka Belitung	Social Rehabilitation, , Religious Rehab	9
9.	Riau Islands	Medical treatment, Out-patients	9
10.	Bengkulu	Social treatment, In- and Out-Patients	2
11.	DKI Jakarta	Social treatment, In- and Out-Patients	16
12.	Banten	Social treatment, In- and Out-Patients	5
13.	West Java	Social treatment, In-patients and Out- patients	54
14.	Central Java	Social treatment, In-Patients and Out- Patients	35
15.	DI Yogyakarta	In-Patients	16
16.	East Java	Social treatment, In-Patients and Out- Patients	39
17.	West Kalimantan	Social treatment, In- and Out-Patients	13
18.	Central Kalimantan	Social treatment, In-Patients	5
19.	South Kalimantan	Medical treatment, In-Patients	10
20.	East Kalimantan	Social treatment, In- and Out-Patients	1
21.	North Kalimantan	Medical treatment, Out-Patients	3
22.	North Sulawesi	Social treatment, In- and Out-Patients	4
23.	Central Sulawesi	Medical treatment, In-Patients	3
24.	South Sulawesi	Social treatment, In- and Out-Patients	13
25.	Southeast Sulawesi	Social Treatment, Out-Patients	1
26.	Bali	Social treatment, Out- and In-Patients	6
27.	West Nusa Tenggara	Social treatment, Out- and In-Patients	7
28.	East Nusa Tenggara	Rawat Jalan Sosial	7
29.	Gorontalo	Social treatment, Out-Patients	7
30.	Papua	Social treatment, Out-Patients	1
31.	West Papua	Social treatment, In- and Out-Patients	1
		Total	363

b. Total Number of Ex-Drug Abusers Having Attended the Post Rehabilitation Program on Nature Conservation and Performance in 2020

No.	Province	Met	hod	Total	
NO.	FIOVINCE	Males	Females	TOCAT	
1.	Aceh	141	0	141	
2.	West Sumatera	133	13	146	
3.	South Sumatera	38	1	39	
4.	North Sumatera	331	12	343	
5.	Bangka Belitung	67	6	73	
6.	Riau Islands	67	13	80	
7.	Riau	70	2	72	
8.	Lampung	64	8	72	
9.	Bengkulu	58	2	60	
10.	Jambi	40	0	40	
11.	Banten	50	2	52	
12.	DKI Jakarta	181	19	200	
13.	West Java	222	18	240	
14.	DI Yogyakarta	111	2	113	
15.	Central Java	281	21	302	
16.	East Java	205	21	226	
17.	West Kalimantan	80	0	80	
18.	North Kalimantan	18	0	18	
19.	Central Kalimantan	47	2	49	
20.	East Kalimantan	66	3	69	
21.	South Kalimantan	26	0	26	
22.	Bali	64	1	65	
23.	West Nusa Tenggara	74	1	75	
24.	East Nusa Tenggara	37	0	37	
25.	Gorontalo	38	2	40	
26.	West Sulawesi	36	4	40	
27.	South Sulawesi	73	7	80	
28.	Southeast Sulawesi	50	2	52	
29.	North Sulawesi	43	17	60	
30.	Central Sulawesi	41	10	51	
31.	North Maluku	33	0	33	
32.	Papua	11	1	12	
33.	West Papua	41	4	45	
	Total	2,837	194	3,031	

Table 2.26. Total Number of Ex-Drug Abusers Having Attended the Post RehabilitationProgram on Nature Conservation and Performance, in 2020

3. Data of the Recipient Institution for Compulsory Reporting (IPWL) from the Ministry of Social Affairs Republic of Indonesia in 2020

	.27. Total Number of Rec	Owned by	Owned by Minisstry of Social	Owwned by
No.	Province	Ministry of Social Affairs RI	Affairs RI Managed by Regional Administration	the Community
1.	Aceh	0	0	6
2.	North Sumatera	1	0	22
3.	Riau	0	0	6
4.	Riau Islands	0	0	3
5.	Bangka Belitung	0	0	3
6.	West Sumatera	0	0	6
7.	Jambi	0	1	2
8.	South Sumatera	0	1	7
9.	Bengkulu	0	0	3
10.	Lampung	0	0	1
11.	DKI Jakarta	1	0	12
12.	Banten	0	0	4
13.	West Java	1	0	32
14.	Central Java	1	0	15
15.	DI Yogyakarta	0	0	6
16.	East Java	0	0	15
17.	Bali	0	0	2
18.	West Nusa Tenggara	0	0	2
19.	East Nusa Tenggara	0	0	2
20.	West Kalimantan	0	1	5
21.	South Kalimantan	0	1	3
22.	Central Kalimantan	0	0	1
23.	East Kallimantan	0	0	4
24.	North Kalmantan	0	0	1
25.	West Sulawesi	0	0	1
26.	North Sulawesi	0	1	1
27.	South Sulawesi	1	0	6
28.	Central Sulawesi	0	0	1
29.	Southeast Sulawesi	0	0	1
30.	Gorontalo	0	0	1
31.	Maluku	0	0	1
32.	Papua	0	1	1
33.	West Papua	0	0	2
	Total	5	6	178

Table 2.27. Total Number of Recipient Institutions for Compulsory Reporting (IPWL)

Source: Ministry of Social Affairs Republic of Indonesia, March 2021

TabLe 2.28. Total Number of Drug Abusers Treated at the Ministry of Social Affairs Rehabilitation Institution Based on Gender

		Gend	er	Total	
No.	Main Drug used	Main Drug used Male Fei			
1.	Methamphetamine	5,986	1,740	7,726	
2.	Amphetamine	1,329	545	1,874	
3.	ТНС	5,211	897	6,108	
4.	Benzodiazepam	2,314	980	3,294	
5.	Synthetic/GorillaTobacco	1,617	265	1,882	
6.	Others	65	28	93	
	Jumlah	16,522	4,455	20,977	

Source: Ministry of Social Affairs RI, March 2021

Tale 2.29. Total Number of Drug Abusers Treated at Ministry of Social Affairs Rehabilitation Institution Based on Education Level

)	Education	ı			
No.	Main Drug Ussed	Not finish ed eleme ntary School	Eleme ntary School	Junior High School	Snior ?Vocat ional High School	Dip- Ioma	Bache Ior	Ot- hers	Total
1.	Metamphetamine	411	972	1,428	3,819	281	716	99	7,726
2.	Amphetamine	106	97	191	694	59	614	113	1,874
3.	тнс	993	1,011	763	1,906	208	1,212	15	6,108
4.	Benzodiazepam	292	351	447	1,463	287	426	28	3,294
5.	Synthetic/ Gorilla Tobacco	185	104	195	867	214	301	16	1,882
6.	Others	9	16	8	39	9	7	5	93
	Total	1,996	2,551	3,032	8,788	1,058	3,276	276	20.977

Source: Ministry of Social Affairs RI, March 2021

Table 2.30. Total Number of Drug Abusers Treated at Ministry of Social Affairs Rehabilitation Institution Based on Age Group

-	Main Drug Used		-		
No.		<18 Years	18-60 Years	>60 Years	Total
1.	Metamphetamine	3,253	4,469	4	7,726
2.	Amphetamine	335	1,539	0	1,874
3.	THC	2,403	3,703	2	6,108
4.	Benzodiazepam	1,176	2,118	0	3,294
5.	Synthetic/Gorilla Tobacco	524	1,358	0	1,882
6.	Others	59	31	3	93
	Jumlah	7,750	13,218	9	20,977

Source: Minisstry of Social Affairs RI, March 2021

4. Data of Recipient Institution for Compulsory Reporting (IPWL) (Source of Data from Comformable IPWL E-Claim System) in 2020 from Ministry of Social Affairs RI

Table 2.31. Total Number of Institutions for Patients Compulsory Reporting (Source of Data taken from Comformable IPWL E-Claim System) Based on the Patient's History

No.	History	Gender		Total
		Males	Females	TOLAI
1.	Number of patients with medical problems	68	5	73
2.	Number of patients having been tested for HIV	121	3	124
3.	Number of unemployed patients	554	11	565
4.	Number of patients having undergone rehabilitation therapy	295	6	301
5.	Number of patients with a criminal history	79	1	80
6.	Number of patients with a family at risk	260	11	271
7.	Number of patients with a psychiatric history	522	9	531
8.	Number of patients using with method IV	12	0	12
	Jumlah	1,911	46	1,957

Source: Ministry of Health RI, March 2021

Table 2.32.Total Number of Institutions for Patients Compulsory Reporting (Source
of Data taken from Comformable E-Claim System) Based on Level of
Education

No.	Education	Gender		Total
NO.		Males	Females	IOLAI
1.	No schooling/Not fimished Elementary School	57	0	57
2.	Finished Elementary School	271	9	280
3.	Finished Junior High	344	6	350
4.	Finished Senior High	573	10	583
5.	Finished Academy	28	1	29
6.	Finiished College	51	1	52
	Total	1,324	27	1,351

Source: Ministry of Health RI, March 2021

Table 2.33. Total Number of Institutions for Patients Compulsory Reporting (Source of Data taken from Comformable IPWL E-Claim System) Based on the Use of Narcotics

No.	Use of Narcotics	Gender		Total
NO.		Males	Females	TOLAI
1.	Alcohol	177	5	182
2.	Heroin	12	0	12
3.	Methadone	0	0	0
4.	Buprenorphine	0	0	0
5.	Other Opiates / Analgesics	19	1	20
6.	Barbiturate	2	0	2
7.	Sedative/ Hypnotic	87	2	89
8.	Cocaine	2	1	3
9.	Amphetamine	787	14	801
10.	Canabis	51	0	51
11.	Halusinogens	40	1	41
12.	Inhalant	46	0	46
13.	Multiple drugs	11	1	12
	Total	1,234	25	1,259

Source: Ministry of Health RI, March 2021

Table 2.34.Total Number of Institutions for Patients Compulsory Reporting (Source
of Data taken from Comformable IPWL E-Claim System) Based on
Follow-up Action

No.	Fallow on Astion	Ger	Gender	
	Follow-up Action	Males	Females	Total
1.	Out-Patients	513	15	528
2.	In-Patients	777	14	791
3.	Methadone Maintenance Therapy	0	0	0
4.	Buprenorphine Maintenance Therapy	0	0	0
	Jumlah	1,290	29	1,319

Source: Ministry of Health RI, March 2021

5. Data of AIDS Cases in 2020 from Ministry of Health RI

Table 2.35. Number of AIDS Cases Based on Gender

No.	Gender	Total
1.	Males	5,376
2.	Females	3,218
3.	Not known	6
	Total	8,639

Source: Ministry of Health RI, March 2021

Table 2.36. Total Number of AIDS Cases Based on Risk Factor

No.	Risk Factor	Total
1.	Use of unsterilized needles	506
2.	Heterosexual	6,016
3.	Homosexual (LSL)	1,558
4.	Bisexual	146
5.	Prenatal	171
6.	Transfusion	11
7.	Other factors	66
8.	Not known	165
	Total	8,639

Source: Ministry of Health RI, March 2021

Table 2.37. Total AIDS Cases Based on Age Group

No.	Age Group	Total
1.	< 1 Year	5
2.	1 – 4 Years	77
3.	5 - 14	106
4.	15 – 19	329
5.	20 – 29	2,679
6.	30 – 39	2,850
7.	40 – 49	1,626
8.	50 – 59	715
9.	≥ 60	213
10.	Not known	39
1	Total	8,639

Source: Ministry of Health RI, March 2021

No.	Province	Total
1.	Aceh	67
2.	North Sumatera	218
3.	West Sumatera	148
4.	Riau	139
5.	Jambi	99
6.	South Sumatera	228
7.	Bengkulu	40
8.	Lampung	124
9.	Bangka Belitung	32
10.	Riau Islands	306
11.	DKI Jakarta	231
12.	West Java	836
13.	Central Java	1,387
14.	DI Yogyakarta	71
15.	East Java	495
16.	Banten	107
17.	Bali	830
18.	West Nusa Tenggara	33
19.	East Nusa Tenggara	155
20.	West Kalimantan	88
21.	Central Kalimantan Tengah	44
22.	South Kalimantan	163
23.	East Kalimantan	162
24.	North Kalimantan	103
25.	North Sulawesi	328
26.	Central Sulawesi	77
27.	South Sulewesi	328
28.	Southeast Sulawesi	25
29.	Gorontalo	0
30.	West Sulawesi	2
31.	Maluku	30
32.	North Maluku	86
33.	West Papua	783
34.	Papua	874
	Total	8,639

Table 2.38. Total AIDS Cases By Province

Source: Ministry of Health RI, March 2021

D. COOPERATION/MOU AND COOPERATION OF AGREEMENT SIGNED BY AGENCY AND HEAD OF BNN IN 2020

MoUS AND Cooperation Agreements Signed by Agency and Head of BNN in 2020:

MoU/Cooperation Time Period of No. Scope of Cooperation Agreement MoU/Agreement 10 March 2020-Cooperation 1. Preparation of the study, covering 1. Agreement between literature, proposal drafting, preparation 10 March 2021 **BNN** Data and of study guidelnes, preparaton of inssruments, formulatiion of index Information Center and STIS Polytechnic calculations, testing of instruments. Statistics 2. Implementation of training for enumerators and local partners 3. Field Data Collection 4. Supervision on Field data collection 5. Study reporting includes data processing, and analysis, index calculation, and preparation of study reports and policy brief. 6. Use of data and information. 1. Dissemination of Information on the 2. MOU between BNN 16 April 2020and BASARNAS Prevention of Drug Abuse and Eradication 16 April 2025 of Illicit Trafficking in Narcotics and Narcotic Precursors 2. Increasing the Role of BASARNAS in carrying out Anti-Narcotic activities 3. Implementation of drug tests in the BASARNAS environment at the request of BASARNAS 4. Increase the capacity of human resources in accordance with the needs of BNN-BASARN 5. Exchange of data and information related to the effort of Prevention of Drug Abuse and Illicit Trafficking in Narcotics and Narcotic Precursors and in Search & Rescu 6. Utilization of resources owned by BNN-BASARNAS to support the program of Prevention and Eradication of Drug abuse and Illicit Trafficking in Narcotics and Narcotic Precursors, and in Search & Rescue in accordance with the provisions of legislation 7. Implementation of operations in Search & Rescue 8. Implementation in the training of Search & Rescue

1. MoU dan Cooperation Agreement

No.	MoU/Cooperation Agreement	Scope of Cooperation	Effective Date of MoU/Agreement
3.	Cooperation Agreement between BNN Deputy of Rehabilitation and LPEM FEB UI – ABDUL LATIF JPAL	 Evaluation by BNN Deputy of Rehabilitation – LPEM FEB UI – ABDUL LATIF JPAL related to the program of rehabilitation service and post rehabilitation conducted by BNN Deputy of Rehabilitation and rehabilitation institutions managed by the community in cooperation with BNN Deputy of Rehabilitation Utilization of data by BNN Deputy of Rehabilitation – LPEM FEB UI – ABDUL LATIF JPAL related to evaluation. 	20 May 2020 – 22 May 2022
4.	Cooperation Agreement between BNN and Bawaslu	 Dissemination of information on the Prevention of drug Abuse and Eradication of Illicit Trafficking in Narcotics and Narcotic Precursors Increase in the participation of Bawaslu in conducting Anti Narcotic activities in the work place. Infrastructure and facilitiesprasarana dan sarana Bawaslu. BNN early detection of drug abuse and illicit trafficikingin Narcotics and narcotic precursors in the work place and environment under the authority of Bawaslu Improvement of human resources capacity in accordance with the needs of BNN and Bawaslu Exchange of data and information related to the Prevention and Eradition of drug abuse and illicit trafficking in Narcotics and Narcotic Precursors while maintaining the confidentiality and interesssts of the state. Utilization of BNN and Bawaslu resources in accordance with the provisions of legislation. 	28 July 2020 – 28 July 2025

No.	MoU/Cooperation Agreement	Scope of Cooperation	Effective Date of MoU/Agreement
5.	MoU between BNN and BP2MI	 Dissemination of information on the Prevention of Drug Abuse and Eradication of Illicit Trafficking in Narcotics and Narcotic Precursors. 	8 July 2020– 8 July 2025
		 Increase in participation of BP2MI in carrying Anti Narcotic activities in the work place, infrastructure and facilities 	
		3. BNN early detection on drug abuse and illicit trafficking in narcotics and narcotic precursors in the work place and environment under the authority of BP2MI.	
		 Improvement in the capacity of resources in accordance with the needs of BNN and BP2MI. 	
		5. Exchange of data and information related to the prevention of drug abuse and illicit trafficking in Narcotics and Narcotic Precursors while maintaining the confidentiality and interests of the state.	
		 Utilizing resources owned by BNN and BP2MI in accordance with the provisions of legislation. 	
		7. Implementation of a joint supervision on prospective Indonesian migrant workers who are still in the country and Indonesian Migrant workers who are stationed abroad in the context of prevention of drug abuse and eradication of illicit trafficking in Narcotics and Narcotic Precursors.	
6.	MoU between BNN and ILUMI	 Dissemination of information on the prevention in drug abuse and illicit trafficking in narcotics and narcotic precursors. Enhance participation of ILUNI in carrying out Anti Narcotics activities in the work place, infrastructure and facilities of ILUNI Early detection by BNN on drug abuse and illicit trafficking in narcotics and narcotic precursors in the work place and the environment under ILUNI'S authority. 	24 July 2020 – 24 July 2022

No.	MoU/Cooperation Agreement	Scope of Agreement	Effective Date of MoU/Agreement
		 Improving the capacity of human resources to correspond with the needs of BNN and ILUNI Exchange of data and/or information related to the prevention of drug aabuse and eradcation of illicit trafficking in narcotics and narcotic precursors while maintaining confidentiality and the interest of the State. Conducting studies, development and making assessment in narcotics and narcotic precursors for the interest of research, science, innovation, technology and health services Publication of study results and assessment in the prevention of drug abuse and illicit trafficking in naarcotics and narcotic precursors. Utilizing resources owned by BNN and ILUNI to correspondd with the provisions of legislation. 	
7.	Cooperation agreement between BNN Deputy of Community Empowerment and ILUNI	 Dissemination of information on the prevention of drug abuse and eradication of illicit trafficking in narcotics and narcotic precursors Anti-Drug Volunteers 	24 July 2020 – 24 July 2022
8.	Cooperation Agreement between BNN Deputy of Community Empower- ment and ILUNI	 Regulasi P4GN di lingkungan ILUNI. Peningkatan peran serta ILUNI sebagai Penggiat Anti Narkoba. Pelaksanaan tes/uji Narkoba. Program P4GN. 	24 July 2020 – 24 July 2022
9.	Cooperation Agreement between BNN and Ministry of Social Affairs	 Implementation of social rehabilitation Formulate standards for social rehabilitation services and further national development as adapted to the Indonesian National Standar Integration of the information system on national social rehabilitation Disseminationn of information on prevention of drug abuse and eradication of illicit trafficking in narcotics, narcotic precursors and NPS Improvement in the participation of the Ministry of Social Affairs in the implementation of Anti Narcotics Activities 	10 July 2020 – 10 July 2023

No.	MoU/Cooperation Agreement	Scope of Agreement	Effective Date of MoU/Agreement
		6. Early detection on drug abuse and illicit trafficking in narcotics and narcotic precursors in the work place and environment under the authority of the Ministry of Social Affairs	10 July 2020 – 10 July 2023
		 Improvement in the capacity of human resources to correspond with the needs of BNN and Ministry of Social Affairs 	
		8. Exchange of data and/or information related to prevention of drug abuse and eradication of illicit trafficking in narcotics and narcotic precursors while maintaining confidentiality and interest of the State	
		 Utilizing resources owned by BNN and Ministry of Social Affairs in accordance with the provisions of legislation 	
10.	MoU between BNN and LIPI	 Dissemination of information on the prevention of drug abuse and illicit trafficking in narcotics and narcotic precursors. 	3 July 2020– 3 July 2023
		2. Enhance active participation in the implementation of anti-narcotics activities at the facilities and infracstructure in each work place	
		 Early detection of drug abuse and illicit trafficking in narcotics and narcotic precursors in each work place 	
		 Enhance human resources capacity in accordance with the needs of BNN and LIPI 	
		5. Exchange of data and/or information related to prevention in drug abuse and illicit trafficking in narcotics and narcotic precursors while maintaining the State's confidentiality and interest.	
		 Conduct research, development, assessment in narcotics and narcotic precursors for the purpose of research, science, technological innovation and health services. 	
		 Publication of results in research and studies related to the prevention and eradication of illicit trafficking in narcotics and narcotic precursors. 	
		 Scientific meetings, seminars and workshops 	
		 Utilization of resources owned by each Party. 	

No.	MoU/Cooperation Agreement	Scope of Cooperaation	Effective date of MoU/Agreement
11.	11. Memorandum of Understanding between BNN and PT PELINDO II	 Dissemination of information on the prevention of drug abuse and eradication of illicit trafficking in narcotics and narcotic precursors. 	3 July 2020– 3 July 2022
		2. To enhance PT PELINDO II participation in the implementation of anti-Narcotics activities in the work place, facilities and infrastructure owned by PT PELINDO II	
		 Earlly detection by BNN on the abuse and illicit trafficking in narcotics and narcotic precursors in the work place and environment of PT PRLINDO II 	
		 Enhance human resources capacity according to the needs of BNN and PT PELINDO II 	
		5. Exchange of data and/or information related to prevention of abuse and eradication of illicit trafficking in narcotics and narcotic precursors while maintaining the State's confidentiality and interests.	
		 Utilization of resources owned by BNN and PT PELINDO II in accordance with provisions of legislation. 	
		 Giving access to BNN to take actions in conducting investigation on criminal actions related to narcotic and narcotic precursors 	
12.	Understanding between BNN and University of Indonesia (UI)	 Education, Research and dedication to the Community. 	9 July 2020– 9 July 2025
		2. Dissemination of information on the prevention of abuse and eradication of illicit trafficking in narcotics and narcotic precursors	
		3. Increase participation of UI in the implementation of anti-narcotics activities in creating an Independent Campus	
		4. Early detection by BNN in the abuse and illicit trafficking in narcotics and narcotic precursors in the work place and environment under the authority of UI	

No.	MoU/Cooperation Agreement	Scope of Coopeeration	Effiective Date ofMoU/Agreement
		 Increasing human resources capacity according to the needs of BNN and UI. Exchange of data and/or information related to the prevention and eradication of abuse and illicit trafficking in narcotics and narcotic precursors while maintaining the State's confidentiality and interests. Conducting research, development and assessment in narcotics and narcotic precursors for the interest of research, science, innovation and technology Publication of results in research and assessment related to the prevention of abuse and illicit trafficking in naarcotics and narcotic precursors as agreed upon by BNN and UI Development of material about the danger of narcotics and narcotic precursors abuse to be integrated into the study. Utilization of resources owned by BNN and UI as provided in the legislation. Implementation of higher education programs, training, workshop, seminar and scientific activities in the prevention and eradication of abuse and illicit trafficking in narcotics precursors provided for BNN and Coaching/dedication and empowerment of the community in efforts to prevent abuse and illicit trafficking in narcotics and narcotic precursors. 	
13.	Cooperation agreement between BNN Laboratory Center with Directorate of BSN for the Strengthening of Application of Standards and Assessmenets of Conformity	Technical guidance/training in the Standardization and Conformity Assessment to facilitate the preparation of application for accreditation of the Laboratory in Organizing Proficienty Test based on SNI ISO/IEC 17043:2010 to the National Committee of Accreditation.	23 July 2020– 18 Dec 2022

No.	MoU/Cooperation Agreement	Scope of Cooperation	Effective Date of MoU/Agreement
14.	Memorandum of Understanding between BNN and University of Defense	1. Dissemination of information on the prevention and eradication of abuse and illicit trafficking in narcotics and narcotic precursors.	2 July 2020– 2 July 2025
		2. Enhance participation of Defense University (UNHAN) in the implementation of Anti Narcotics activities and in Defending the St	
		3. Early detection on the abuse and illicit trafficking in narcotics and narcotic precursors by BNN in the work place and environment under the authority of UNHAN.	
		4. Enhancement in the capacity of human resources in line with the needs of BNN and UNHAN.	
		5. Exchange of data and/or information related to the prevention and eradication of abuse and illicit trafficking in narcotics and narcotic precursors while maintaining confidentiality and interests of the State.	
		6. Research, development and study in narcotics and narcotic precursors for the interest of research, science, innovation and technology.	
		7. Publication of research results, and study in the prevention and eradication of abuse and illicit trafficking in precursors and narcotic precursors as agreed upon by BNN and UNHAN.	
		8. Development of material in the danger of abuse in narcotics and narcotic precursors to be integrated into the study.	
		9. Utilization of resources owned by BNN and UNHAN in accordance with the provisions of law and regulation.	
		10. Implementation of higher education program, training, workshop, seminars, and scientific activities in the prevention and eradication of aabuse and illicit trafficking in narcotics and narcotic precursors for BNN and UNHAN.	
		11. Guidance/dedication and community empowerment in the prevention of abuse and illicit trafficking in narcotics and narcotic precursors.	

No.	MoU/Coopeeration Agreement	Scope of Cooperation	Effective Date of MoU/Agreement
15.	Memorandum of 1 Understanding between BNN and Judicial Commission	 Dissemination of information on the prevention and eradication of abuse and illicit trafficking in Narcotics and Narcotic precursors. 	19 Augst 2020– 19 Augst 2025
		2. Enhance participation of Yudicial Commission in the implementation of Anti Narcotics activities within JC.	
		 Early detection on the supervision, abuse and illicit trafficking in narcotics and narcotic precursors by BNN within the work place and the whole judiciary under the authority of JC. 	
		 Enhancement and utilization of human resources according to the needs of BNN and JC. 	
	5	 Exchange of data and/or information related to supervision, prevention and eradication of illiit trafficking in narcotics and narcotic precursors. 	
16.	MoU between BNN and KDPDTTNota	1. Dissemination of information and education	22 Sept 2020– 22 Sept 2024
		2. Enhancing participation of BNN and KDPDTT in the implementation of abussse and illicit trafficking in narcotics and narcotic precursors within the work place and environment under the authority of KDPDTT.	
		 Enhancement of human resources according to the needs of BNN and KDPDTT. 	
		 Exchange of data and/or information related to the prevention and eradication of abuse and illicit trafficking in narcotics and narcotic precursors while maintaining the State's confidentiality and interes 	
		 Conduct research, development and study related to narcotics and narcotic precursors. 	
		 Utilization of resources owned by BNN and KDPDTT according to the provisions of legislation. 	

No.	MoU/Cooperaation Agreement	Scope of Cooperatopn	Effective Date of MoU/Agreement
17.	Cooperation Agreement between BNN Deputy of Prevention and Ministry of Trade	 Establish Anti Narcotics Volunteers. Dissemination of information on the prevention of abuse and eradication of illicit trqfficking in narcotics and narcotic precursors. 	2 Sept 2020– 30 Sept 2025
18.	Cooperation Agreement between BNN Deputy of Community Empowerment and Secretary General of Ministry of Trade	 Anti Narcotics Activists. Implementation of drug test. Marketing of <i>life skill</i> in vulnerable areas. 	2 Sept 2020– 30 Sept 2025
19.	Cooperation Agreement between BNN Principal Secretary – PT Bank Mandiri Tbk	 Employee shopping service. Provision and utilization of banking services according to regulations of Bank Mandiri. 	16 Sept 2020– 25 Oct 2022
20.	Cooperation Agreement between BNN and National Police	 Exchange of data and/or information. Compentency aassessment. Submission of compentency report. 	5 Oct 2020– 7 Oct 2020
21.	MoU between BNN and PT Pegadaian Tbk (Pesero) (Pawn Office Inc. (Persero)	 Dissemination of information on the prevention of abuse and illicit trafficking in narcotics and narcotic precursors. Increase participation of Pawn Office Inc (Pesero) in the implementation of Anti Narcotic activities in the work place, facilities and infrastructure of Pawn Office Inc (Pesero). Early detection in abuse and illicit trafficking in narcotics and narcotic precursors by BNN in the work place and environment under the authority of PT Pawn Office Inc (Pesero). Increase of human resources capacity in line with the needs of BNN and PT. Pegadaian (Pesero). Exchange of data and/or information related to prevention of abuse and eradication of illicit trafficking in narcotic precursors while maintaining confidentiality and interests of the State. 	22 Oct 2020– 22 Oct 2025

No.	MoU/Cooperation Agreement	Scope of cooperation	Effective Date of MoU/Agreement
		 6. Synergy of cooperation in socializing the introduction, utilization of products and services from PT Pegadaian (Pesero) (Pawn Agency Inc.) which is not limited to BNN employees in the form of cooperation, among others: a. Cooperation in the establishment of a pawn agent in accordance with the general agency guidelines determined by PT Pegadaian (Pesero) b. Cooperation in providing gold savings services for BNN employees c. Utilization of resources owned by BNN and PT Pegadaian (Pesero) 	
22.	Cooperation Agreement between BNN Deputy of Prevention and PT Pegadaian (Pesero)(Pawn Agency	 Dissemination of information and education on P4GN through utilization of facilities and infrastructure both electronic and non-electronic media owned by PT Pegadaian (Pesero) in the implementation of P4GN activities. Establishment of Anti Narcotics Volunteers at PT Pegadaian (Pesero). Support from PT Pegadaian (Pesero) for <i>Corporate Social Responsibility</i> in the prevention of drug abuse. 	22 Oct 2020– 22 Oct 2022
23.	Cooperation Agreement between BNN Principal Secretariat and PT Pegadaian (Pesero)	 Providing data on BNN employees who will collaborate through the provision of gold savings services and financing facilities. Assist in the smooth payment of financing and investment instalments through gold savings services by BNN for products and services provided by PT Pegadaian (Pesero) through recommendations given by BNN to employees who make use of PT Pegadaian (Pesero) products. Periodic socialization of PT Pegadaian products according to the needs of BNN and PT Pegadaian (Pesero). 	22 Oct 2020– 22 Oct 2023

No.	MoU/Cooperation Agreement	Scope of Cooperaation	Effective Date of MoU/Agreement
24.	MoU between BNN and Ministry of Finance	 Fulfill the needs of placement and appointment of prospective Civil Servants at BNN who are graduates from STAN State Finance Polytechnic. Monitoring the emlpoyee placement and guidance program for graduates from STAN State Finance Polytechnic. Fulfillment of the legal certainty aspect of the service bond and as the basic preparation of the regulations or policies of the agency and the official service bond agreement by each PARTY in accordance with the provisons of legislation. 	
25.	Cooperation Agreement between BNN and National Brain Center Hospital Prof. Dr. dr. Mahar Mardjono Jakarta	 Laboratory PCR swab test service by BNN at the Laboratory of the National Brain Center Hospital Dr. dr Mahar Mardiono, Jakarta. 	1 Augst 2020– 31 Dec 2020
26.	Cooperation Agreement between BNN Center of Data and Information with National Police Pusiknas	 Sharing of data and/or information Network installation and maintenanc 	12 Nov 2020– 24 May 2024
27.	MoU between BNN and BPS (National Statistics Agency)	 Dissemination of information and education. Enhance participation of BPS in the implementation of Anti Narcotics within BPS environment. Early detection by BNN on the abuse and illicit trafficking in narcotics and narcotic precursors at the work place, facilities and infrastructure of BPS. Provision and/or utilization of data and/ or information. Development of human resources according to he needs of BNN and BPS. Utilizaation of resources owned by BNN and BPS. Supporting activities for the sensus and survey. 	2 Des 2020– 2 Des 2025
28.	MoU between BNN and KPK, BPIP, BNPT	 Socialization and campaign Education and training Exchange of information and data Provision of resource persons 	8 Dec 2020– 8 Dec 2025
29.	Cooperation Agreement between BNN Principal Secretariaat and PT Bank Rakyat Indonesia (Persero)	 Preparation in the making of Multifunction ID Card Printing of Multifunction ID Card Utilization of Multifunction ID Card 	11 Dec 2020– 1 Feb 2023

No.	MoU/Cooperation Agreement	Scope of Agreement	Effective Date of MoU/Agreement
30.	MoU between BNN KPU (Commission of General Election)	 Dissemination of information and education on the prevention of abuse and illicit trafficking in Narcotics and Narcotic Precursors 	2 Dec 2020– 2 Dec 2025
		2. Increase participation of KPU in the implementation of Anti Narcoticsactivitie	
		3. Early detection by BNN on the abuse and illicit trafficking in Narcotcs and Narcotic Precursors in the work place and environment under the authority of KPU.	
		 Increase human resources capacity according to the needs of BNN and KPU 	
		5. Exchange of data and/or information related to the prevention and eradication of abuse and illicit trafficking in Narcotics and Narcotic Precursors while mainaining confidentiality and the interests of the state.	
		 Giving access to BNN in taking action in the investigation of criminal offenses in narcotics and narcotic precursors. 	
		 Utilization of reources owned by BNN and KPU as provided by legislation. 	
31.	MoU between BNN – Ministry of Finance	 Dissemination of informationon the prevention and eradication of abuse and illicit trafficking in Narcotics and Narcotic Precursors. 	22 Dec 2020– 22 Dec 2025
		 Increase participation of BNN and Ministry of Finance in the implementation of Anti Narcotic activities. 	
		3. Implementation of drug tests	
		 Increase and develop human resources capacity in accordance wih the needs of BNN and Ministry of Finance Republic of Indonesia. 	
		 Exchange of data and/or information in the prevention and eradication of abuse and illicit trafficking in Narcotics and Narcotic Precursors qhile maintaining confidentiality and interests of the State. 	

No.	MoU/Cooperation Agreement	Scope of Cooperation	Effective Date of MoU/Agreement
		 Handling of suspected criminal offense related to Narcotics and Narcotic Precursors at airports, sea ports, border crossing, and other places under supppervision of the Ministry of Finance RI. Managing seized goods including the 	
		assessment conducted according to the provisions of legislation.	
		 Socialization related to fulfilling of taxes and provisions of customs and excise and/or taxes regulated by the Ministry of Finance RI. 	
		9. Utilization of resources from BNN and Ministry of Finance RI in the support of prevention programs and eradication of abuse and illicit trafficking in Narcotics and Narcotic Precursors as provided by legislation	
32.	MoU between BNN and Pancasila	1. Dissemination of communication, information and education (KIE) on P4GN	17 Jan 2020– 17 Jan 2023
	University	2. Empowerment of academic community of Pancasila University in the context of P4GN through the participation of Volunteers and Anti Narcotics Activists in the environment of the University.	
		3. Strengthening and capacity development of human resources according to the needs of BNN and Pancasila University in the field of P4GN.	
		 Exchange of information and scientific data, also in holding scientific meetings. 	
		 Implementation of consultation on out- patient rehabilitation. 	
		 Implementation and utilization facilities and shared facilities owned by BNN and Pancasila University for the purpose of study, education, development of science and community service in the field of P4GN as agreed upon by BNN and Pancasila University. 	
		 Implementation of independent drug testing upon request of Pancasila University. 	

No.	MoU/Cooperation Agreement	Scope of Cooperation	Effective Date of MoU/Agreement
33.	Cooperation Agreement between BNN Deputy of Community Empowerment and Pancasila University	 Empower Community Participation covering: Strengthening and developing the capacity of Anti Narcotics Activists for the university community of Pancasila University Guide and enhance participation of Pancasila University as Anti Narcotics Activists, and Earlly detection on the abuse of Narcotics and Narcotic Precursors by implementing independent and periodical urine drug tests at the request of Pancasila University 	17 Jan 2020– 17 Jan 2023
34.	Cooperation Agreement between BNN Deputy of Eradication and Provider of Telecommunication Services	 Exchange of telecommunication data Instalment of investigation device Provide telecommunication data Implement operationalization Utilization of facilities and infrastructure Intensify human resources capacity 	27 Jan 2020– 13 June 2024
35.	MoU between BNN and PT. Citilink Indonesia	 Dissemination of information and education on P4GN Utilization of publication facilities owned by PT Citilink Inndonesia Establish Anti Narcotics Volunteers for PT Citilink Indonesia. Guide and increase participation of PT Citilink Indonesia as Anti Narcotics Activists Supervision on incoming and outgoing traffic of persons and luggage in the country as well as from overseas through domestic and international flights for investigation on the abuse of Narcotics and Narcotic Precursors including List of Wanted Persons Exchange of information data from the manifest of passengers list related to P4GN Allocation of <i>corporate rate</i> for BNN in the purchase tickets for the flight with Citilink. Provide easy access for BNN to take legal action against Narcotic criminal activities Taking drug tests Provide a discount of 30% (thirty percent) from the normal price for BNN in carrying <i>Direction Finder</i> for the purpose of investigation on criminal actions in Narcotics 	29 Jan 2020– 29 Jan 2022

No.	MoU/Cooperation Agreement	Scope of Agreement	Effective Date of MoU/Agreement
36.	MoU between BNN and PT. Alam Bumi Wisata Indah	 Outreach and accompany narcotic addicts Guidance for Drug addicts and drug abuse victims through therapy activities. Counseling on risk reduction as an adverse effect of narcotic abus Early detection on drug abuse and illicit trafficking in Narcotics and Narcotic Precursors through drug testing Continuous rehabilitation Conduct assessment based on drug testing. Increase capacity of PT Alam Bumi Wisata Indah by providing rehabilitation services. Conduct Research, development and study on narcotics, for the benefit of research, science, innovation, technology and health services 	18 Maret 2020 – 18 Maret 2023
37.	Cooperation Agreement between BNN Deputy of Communnity Empowerment and PT. Bank Rakyat Indonesia (Persero) Tbk	 Parties agree to cooperate in the field of services for receiving payments of goods and services <i>Internet Online Payment</i>. In connection with the statement as referred to in paragraph 1, the PARTIES concerned agree to implement <i>Payment Gateway</i> for connecting the official webspaymentsite merchant and payment engine. Parties are obliged to prepare and complete their computerization network system in order to be connected with each other and be able to make online payments. The parties concerned can jointly or individually carry out media publication (advertisement, promotion, socialization and education) on services as referred to above, and its implementation shall be further regulated and mutually agreed upon. 	
38.	Cooperation Agreement between BNN Deputy of Community Empowermenr and PT. Bank Rakyat Indonesia (Persero) Tbk	 The agreed cooperation is in the form of providing BRIVA services for Online Direct Settlement (BRIVA) THE PARTIES agree to carry out the best efforts in implementing socialization, promotion and BRIVA marketing services To Customers. 	24 July 2020– 24 July 2022

No.	MoU/Cooperation	Scope of cooperation	Effective Date of
39.	Agreement Cooperation Agreement BNN Deputy of Community Empowerment and PT. TIKI Jalur Nugraha Ekakurir	 BNN appoints PT TIKI Jalur Nugraha Ekakurir to carry out services in the transportation of Goods to the Recipients of Goods in question as instructed by BNN The type of Goods to be sent by PT TIKI Jalur Nugraha Ekakurir is in accordance with the needs of BNN. 	MoU/Cooperaation 24 July 2020– 24 July 2022
40.	Cooperation Agreement between BNN Deputy of Community Empoerment and PT. Nusa Satu Inti Artha (DOKU)	 Provision of Internet Payment Gateway services by PT. Nusa Satu Inti Artha to BNN Deputy of Community Empowerment and additional services are as follows: Back-office, that can be monitored by BNN Deputy of Community Empowerment related to all Transactions in the Website and/or Application in real time, including, but not limited to the date and time of the Transaction whether it is a success or failure; and Fraud Monitoring System, that is hereinafter becomes the authorization of BNN Deputy of Community Empowerment to instruct the Transaction to continue or to stop. PT Nusa Satu Inti Artha has the right to cancel the Transaction that has been identified as a Fraud. PT Nusa Satu Inti Artha provides support services to BNN Deputy of Community Empowerment every calender day for 24 hours by phone 021-29655555 and/or by email care@doku.com dan/atau support@doku.com. 	24 July 2020– 24 July 2022
41.	Cooperation Agreement between BNN Deputy of Prevention and Sobat Cyber Indonesia	 Communication management at REAN including the management of Online Activity, Offline Activity and REAN (Anti Narcotics Education House) Community in order to improve brand awareness of REAN. 	
42.	Cooperation Agreement between BNN Deputy of Rehabilitation and Association of Addiction Counselors Indonesia	 Guiding the competence of Addiction Counselors. Improve the competence capacity of Addiction Counselors. Supervision and enforce the ethics of Addiction Counselors. Socialization on the role and function of Addiction Counselors in Indonesia. 	23 June 2020– 23 June 2023

No.	MoU/Cooperation Agreement	Scope pf Cooperation	Effective Date of MoU/Agreement
43.	MoU between BNN and PT. BRI Syariah, Tbk	 Increase the participation of PT BRI Syariah, Tbk in supporting P4GN activities, which are: Dissemination of information and education on P4GN through utilization of facilities and infrastructure of PT. BRI Syariah, Tbk in the implementation of P4GN activities. Utilization of PT. BRI Syariah, Tbk <i>Corporate Social Responsibility</i> (CSR) in supporting P4GN activities. Provide data and information on the account of perpetrators in Money Laundering crimes from the proceeds of crimes related to narcotics and narcotic precursors in accordance with provisions of applicable laws. Support the establishment of Anti Narcotics Volunteers Assist in guiding and improve participation of PT. BRI Syariah Tbk as an Anti Narnotics Volunteer. Conduct independent drug tests at the request of PT. BRI Syariah, Tbk. Provide information and implement rehabilitation services PT BRI Syariah Tbk provides to BNN the utilization of its banking services and products. 	17 Sept 2020– 17 Sept 2025
44.	Cooperation Agreement between BNN Principal Secretariat and PT. BRI Syariah, Tbk	 Employee Shopping Service. Provide and make use of banking services 	17 Sept 2020– 17 Sept 2025
45.	Cooperation Agreement between BNN Deputy of Community Empowerment and PT Akur Dana Abadi	 PT Akur Dana Abadi provides facilitation to the community under guidance of BNN capital loan from PT. Akur Dana Abadi <i>platform</i> based on the qualifications provided by PT. Akur Dana Abadi. BNN provides information to PT Akur Dana Abadi in relation with data of the community under guidance that have passed qualifications. BNN assists PT. Akur Dana Abadi in monitoring BNN Community under Guidance that has received capital. 	24 July 2020– 24 July 2023

No.	MoU/Cooperation Agreement	Scope of Cooperation	Effective Date of MoU/Agreement
46.	Cooperation Agreement between BNN Deputy of Prevenetion and PT. Citilink Indonesia	1. PT. Citilink Indonesia will provide <i>plane</i> <i>livery</i> to be used as information and education medium for BNN to produce, install and maintain a medium of information and education according to the details and period of showing as follows:	15 Oct 2020– 15 Oct 2021
		 a. Number of plane: 1 (one) of the type: A320 Registration PK-GTI. 	
		 Showing period: 12 (twelve) months from the date 23 September 2020. 	
		2. PT. Citilink Indonesia shall provide time and place for BNN, inside as well outside the cabin of the plane to organize various information and education programs/activities, in particular related to drug information, in the form of interactions with the passengers, the minimum of 2(two) sessions in a period of 1 (one) year during the effective period of Cooperation Agreement	
		3. BNN will organize seminars on narcotic information for all employees of PT. Citilink Indonesia either face to face and/or through <i>webinar</i> with the minimum of 3 (three) times in 1 year during the period of Cooperation Agreement.	
		 BNN will conduct independent drug tests for employees of PT. Citilink Indonesia periodically by request of PT. Citilink Indonesia. 	
		5. BNN will organize socialization in the cargo area on actions related to P4GN.	
		 BNN will implement the program of information and education program as agreed upon by both Parties. 	

No.	MoU/Cooperation Agreement	Scope of Agreement	Effective Date of MoU/ Agreement
47.	Amendment I of MoU between BNN and PT. Japfa Comfeed Indonesia, Tbk	 Empowerment of Community participation covering: Strengthening and Developing P4GN Activists capacity for employees of PT. Japfa Comfeed Indonesia, Tbk in the framework of increasing participation of PT. Japfa Comfeed Indonesia, Tbk as Activists of P4GN in its work place. BNN facilitates the P4GN Program for PT Japfa Comfeed Indonesia Tb Empower the fields/garden of the community in Kabupaten Gayo (district) for corn cultivation under the support and guidance of BNN and PT. Japfa Comfeed Indonesia, Tbk. Implementaation of independent drug tests periodically for employees of PT. Japfa Comfeed Indonesia Tbk with the support of BNN analists. Support for farmers is issued with a decision letter (SK) for Candidate Farmer and Candidate Cultivation Field (CPCL) by PT Japfa Comfeed Indonesia Tbk To become a farmer under guidance of BNN and PT. Japfa Comfeed Indonesia, Tbk in the district of Gayo Lues for the cultivation of corn according to each capacity, including assistance in the provision of agriculture facilities from PT. Japfa Comfeed Indonesia, Tbk. Guidance to farmers given by BNN and PT. Japfa Comfeed Indonesia, Tbk. 	Agreement 27 Oct 2020– 15 July 2021

2. Regulations issued by BNN and Head of BNN in 2020

Several Regulations issued by BNN and Head of BNN that have been promulgated in 2020 :

No.	Title of Regulation	Number of Regulation	Date of Promulgation	Remarks
1.	BNN Regulation Number 1 of Year 2020 on Guidelines for the Formation of Functional Position for Addiction Counselors and Assistant Addiction Counselors	Number 1 Year 2020	11 March 2020	State Announcement RI Year 2020 No. 278 dated 26 March 2020
2.	BNN Regulation Number 2 of Year 2020 on the Technical Guidelines for the Implementation of Adjustment of the Functional Position of Addiction Counselor and Assistant Addiction Counselor	Number 2 Year 2020	11 March 2020	State Announcement RI Year 2020 No. 279 dated 26 March 2020
3.	BNN Regulation Number 3 of Year 2020 on Technical Guidelines for the Functional Position of Addiction Counselor and its credit score	Number 3 Year 2020	11 March 2020	State Announcement RI Year 2020 No. 321 dated 2 April 2020
4.	BNN Regulation Number 4 of Year 2020 on Technical Guidelines for the Functional Position of Addiction Counselors and its Credit Point	Number 4 of 2020	11 March 2020	State Announcement RI Tahun 2020 No. 322 dated 2 April 2020
5.	BNN Regulation Number 5 of Year 2020 on the Organization and Working Procedure of BNN	Number 5 of 2020	4 September 2020	State Announce- ment RI of 2020 No. 998 dated 7 September 2020
6.	BNN Regulation Number 6 of Year 2020 on the Organization and Working Procedure of BNN Province and BNN Regency/City	Numberr 6 of 2020	4 September 2020	State Announcement Rlofn 2020 No. 999 dated 7 September 2020
7.	BNN Regulation Number 7 of Year 2020 on the Organization and Work Procedure of BNN Technical Work Unit	Number 7 of 2020	4 September 2020	State Announcement RI of 2020 No. 1000 dated 7 September 2020

No.	Title of Regulation	Number of Regulationn	Date of Promulgation	Remark
8.	Head of BNN Regulation Num- ber 1 of 2020 on the Implemen- tation of Main Administration of Gender within BNN	Number 1 of 2020	14 January 2020	Bureau of Planning
9.	Head of BNN Regulation Number 2 of 2020 on the Standard of Competence for the Functional Position of Drug Instructor	Number 2 of 2020	24 March 2020	Deputy of Prevention
10.	Head of BNTask of N Regulation Number 3 of 2020 on Guidelines for the Implementation of Task of the Treasury Officer	Number 3 of 2020	2 April 2020	Bureau of Finance
11.	Head of BNN Number 4 of 2020 on Inventory Management	Number 4 of 2020	23 April 2020	Bureau of General Affairs
12.	Head of BNN Regulation Number 5 of 2020 on the Task of Study and Study Permit within BNN	Number 5 of 2020	24 April 2020	Bureau of HRD
13.	Head of BNN Regulation Number 6 of 2020 on BNN Strategic Plan in the period of 2020-2024	Number 6 of 2020	22 June 2020	Bureau of Planning
14.	Head of BNN Regulation Number 7 of 2020 on the Business Process Map	Number 7 of 2020	14 July 2020	Ortala of Staffing
15.	Head of BNN Regulation Number 8 of 2020 on the Guidelines of Implementing the Accountability System of Performance of the Government Ancy within the National Narcotics Board.	Number 8 of 2020	20 July 2020	Bureau of Planning
16.	Head of BNN Number 9 Tahun 2020 on the Standard of Service of the Central Narcotics Laboratory	Number 9 of 2020	21 September 2020	Central Laboratory
17.	Head of BNN Regulation Number 10 of 2020 on giving Rewards to BNN employees	Number 10 of 2020	21 September 2020	Head of Development and Welfare Division Bureau of HRD
18.	Head of BNN Regulation Number 11 of 2020 on the Procedures for Payment in the framework of Implementing the State Budget for Revenues and Expenditures	Number 11 Tahun 2020	21 September 2020	Bureau of Finance

No.	Title of Regulation	Number of Regulation	Date of Promulgation	Remarks
19.	Head of BNN Regulation Number 12 of 2020 on the BNN Road Map of Burocracy Reformation for the period 2020 - 2024	Number 12 of 2020	8 October 2020	Head of Deve- lopment and Welfare Division Bureau of HRD
20.	Head of BNN Regulation Number 13 of 2020 on Emplooyee Competence Assessment	Number 13 of 2020	27 October 2020	Head of Deve- lopment and Welfare Division Bureau of HRD
21.	Head of BNN Regulation Number 14 of 2020 on Archive Classification	Number 14 of 2020	27 October 2020	Head of Administration Division Bureau of General Affairs

Source: BNN Deputy of Law and Cooperation, March 2021

DATA ON SUPPLY REDUCTION OF THE YEAR 2020

A. DATA ON CASES OF DRUG CRIMES, IN 2020

1. By Province

Table 3.1. Rating of Succesful Disclosures Related to Cases of Narcotics,Psychotropic Substances and Other Addictive Substances by Regions

ALC: N		Total Case		-	
No.	Region	National Police	BNN	Total	Rating
1.	North umatera	7,291	62	7,353	1
2.	East Java	6,134	59	6,193	П
3.	DKI Jakarta	4,738	11	4,749	
4.	West Java	2,445	49	2,494	IV
5.	South Sulawesi	2,089	31	2,120	V
6.	Lampung	1,989	9	1,998	VI
7.	South Sumatera	1,851	29	1,880	VII
8.	Central Java	1,764	21	1,785	VIII
9.	Riau	1,747	37	1,784	IX
10.	Aceh	1,661	20	1,681	Х
11.	South Kalimantan	1,614	52	1,666	XI
12.	East Kalimantan	1,429	50	1,479	XII
13.	West Sumatera	966	19	985	XIII
14.	Jambi	758	44	802	XIV
15.	Bali	763	34	797	XV
16.	Banten	782	3	785	XVI
17.	West Kalimantan	764	7	771	XVII
18.	Central Kalimantan	627	18	645	XVIII
19.	DI Yogyakarta	619	18	637	XIX
20.	Central Sulawesi	517	36	553	XX
21.	West Nusa Tenggara	514	10	524	XXI
22.	Riau Islands	387	33	420	XXII
23.	Bangka Belitung	399	11	410	XXIII
24.	SOUTHEAST Sulawesi	392	11	403	XXIV
25.	Bengkulu	355	11	366	XXV
26.	Papua	326	19	345	XXVI
27.	North Kalimantan	278	16	294	XXVII
28.	West Sulawesi	251	15	266	XXVIII
29.	West Papua	183	6	189	XXIX
30.	North Sulawesi	178	5	183	XXX
31.	National Police HQ/BNN RI	124	59	183	XXX
32.	Maluku	143	12	155	XXXI
33.	Gorontalo	139	7	146	XXXII
34	North Maluku	138	6	144	XXXIII
35.	East Nusa Tenggara	43	3	46	XXXIV
	Total	44,398	833	45,231	

		Total	Cases	
No.	Type of Drug	National Police	BNN	Total
1.	Narcotics	41,168	831	41,999
	1. Cannabis	3,669	103	3,772
	2. Heroin	34	0	34
	3. Hashish	4	0	4
	4. Cocaine	10	0	10
	5. Carisoprodol	0	1	1
	6. Ecstasy	1,263	39	1,302
	7. Sabu	35,877	655	36,532
	8. Gorilla Tobacco/Synthetic Cannabis	311	28	339
	9. Plants/Plant powder	0	2	2
	10. Derivative of Cathinone	0	1	1
	11.Derivative of Triptamine	0	2	2
П.	Psychotropic Substance	1,553	1	1,554
	1. Dangerous Drugs/Medicines	1,012	1	1,013
	2. Type III	178	0	178
	3. Type IV	363	0	363
Ш.	Dangerous Substances	510	0	510
	1. Alcohol	488	0	488
	2. Traditional Jamu (Herbal drink)	13	0	13
	3. Cosmetics	9	0	9
IV.	NPS	325	0	325
	1. Synthetic Cannabinoid	298	0	298
	2. Ketamine	26	0	26
	3. Other substances	1	0	1
۷.	Medicines	842	0	842
	1. Potent/hard drugs	494	0	494
	2. Limited Hard Drugs	344	0	344
VI.	3. Oveer-the-counter drugs Clandestine Lab	4	0	4
VI.	Total	44,398	833	45,231
	Total	44,598	055	45,251

Table 3.2. Total Drug Cases Based on Type of Drug

Source: National Police and BNN, March 2021

4. Data of Money Laundering Crimes Handled by BNN

a. Data of Suspects of Money Laundering Crimes (TPPU)

Table 3.3. Total Suspects of Money Laundering Crimes Based on Nationality

No.	Nationality	Total Suspects
1.	Indonesians	25
2.	Foreign Nationality	0
	Total	25

Source: BNN, March 2021

Table 3.4. Total Suspects of Money Laundering Crimes Based on Gender

No.	Gender	Total Suspects
1.	Males	21
2.	Females	4
	Total	25

Source: BNN, March 2021

Table 3.5. Total Suspects of Money Laundering Crimes Based on Age Group

No.	Age Group	Total Suspects
1.	< 16 Years	0
2.	16-19 Years	0
3.	20-24 Years	0
4.	25-29 Years	3
5.	> 30 Years	22
	Total	25

Source: BNN, March 2021

Table 3.6. Total Suspects of Money Laundering Crimes Bassed on Education Level

No.	Education	Total Suspects
1.	Elementary School	3
2.	Junior High School	3
3.	Sennior High School	16
4.	College	2
5.	Not Registered	1
	Total	25

Source: BNN, March 2021

Table 3.7. Total Suspects of Mpney Laundering Crimes Based on Profession

No.	Professiom	Total Suspects
1.	Civil Servant	0
2.	Armed Forces/National Police	0
3.	Private	5
4.	Entrepreneur	13
5.	College Student	3
6.	Farmer	0
7.	Prisoner	2
8.	Unemployed	2
	Total	25

Source: BNN, March 2021

Table 3.8. Total Evidence Confiscated from Money Laundering Casws

No.	Evidence	Total	Remaarks
1.	Vehicles	43	Units
2.	Moto Cycles	26	Units
3.	Houses and Land	95	Units
4.	Jewelry	271,500,000	Conversion from Rupiah
5.	Bank Account	24,939,200,665	

Source: BNN, March 2021

INDONESIA DRUGS REPORT 2021

79

		Sus-	Evidence		Re-
No.	LKN	pects	Cash/Account (Rp.)	Goods (Rp.)	mark
1.	LKN/11-TPPU/II/2020/BNN Dated24 February 2020	1	0	11,723,000,000	
2.	LKN/24-TPPU/V/2020/BNN Dated 26 May 2020	1	0	558,000,000	
3.	LKN-TPPU/01/I/2020/BNNP JATENG Dated 08 Jan 2020	1	0	451,700,000	
4.	LKN-TPPU/02/I/2020/BNNP JATENG Dated 16 Jan 2020	1	108,000,456	8,300,000	
5.	LKN-TPPU/02/I/2020/BNNP JATENG Dated 16 Jan 2020	1	110,000,000	0	
6.	LKN-TPPU/02/I/2020/BNNP JATENG Dated 16 Jan 2020	1	61,000,000	270,000,000	
7.	LKN-TPPU/02/I/2020/BNNP JATENG Dated 16 Jan 2020	1	738,049,999	15,725,000	
8.	LKN/32-TPPU/VI/2020/BNN Dated 20 June 2020	1	1,004,180,318	5,462,000,000	
9.	LKN/33-TPPU/VI/2020/BNN Dated 24 June 2020	1	5,813,265,422	0	
10.	LKN/34-TPPU/VI/2020/BNN Dated 24 June 2020	1	80,000,000	250,000,000	
11.	LKN/38-TPPU/VII/2020/BNN Dated 10 July 2020	1	2,791,605,737	1,820,000,000	
12.	LKN/39-TPPU/VII/2020/BNN Dated 15 July 2020	1	5,094,961,979	581,600,000	
13.	LKN-TPPU/01-BRNTS/VII/2020/ BNNP-JATIM Dated 10 July 2020	1	0	480,000,000	
14.	LKN/43-TPPU/VII/2020/BNN Dated 28 July 2020	1	0	2,900,000,000	
15.	LKN/45-TPPU/VIII/2020/BNN Dated 7 Aug 2020	1	0	5,059,000,000	
16.	LKN/46-TPPU/VIII/2020/BNN Dated 10 Aug 2020	1	0	4,005,000,000	
17.	LKN/46-TPPU/VIII/2020/BNN Dated 13 Aug 2020	1	274,000,000	4,825,000,000	
18.	LKN-TPPU/01-Eradication/VII/ 2020/BNNP-KB Dated 29 July 2020	1	0	915,350,000	
19.	LKN/60-TPPU/X/2020/BNN Dated Oct 2020	1	23,670,020,906	3,020,000,000	
20.	LKN/01-TPPU/IX/2020/BNNP JBR Dated Oct 2020	1	0	729,000,000	
21.	LKN/63-TPPU/X/2020/BNN Dated 27 Oct 2020	1	229,729,292	652,349,937	
22.	LKN/64-TPPU/XI/2020/BNN Dated 06 Nov 2020	1	5,000,000	1,219,000,000	
23.	LKN/19-TPPU/XI/2020/BNNP SUMSEL Dated 16 Nov 2020	1	0	1,566,000,000	
24.	LKN/19-TPPU/XI/2020/BNNP SUMSEL Dated 16 Nov 2020	1	0	0	
25.	LKN-TPPU/01/XI/2020/BNNP RIAU Dated 27 Nov 2020	1	0	595,000,000	
	Total	25	39,979,814,109	47,106,024,937	

Table 3.9. Details Handled from Money Laundering Cases

Source : BNN Deputy of Eradication, March 2021

B. DATA OF SUSPECTS AND DETAINEES OF DRUG CRIME, IN 2020

1. Suspects of Drug Crimes

a. Suspects by Province.

Table 3.10. Rating of Successful Arrests of Suspects for Narcotics, Psychotropic Substances and Other Addictive Substances by Region

		Total A	Arrests		
No.	Region	National Police	BNN	Total	Rating
1.	North Sumatera	9,479	80	9,559	1
2.	East Java	7,585	76	7,661	П
3.	DKI Jakarta	5,836	20	5,856	111
4.	West Java	2,985	75	3,060	IV
5.	South Sulawesi	2,933	51	2,984	V
6.	Lampung	2,724	24	2,748	VI
7.	Riau	2,520	48	2,568	VII
8.	South Sumatera	2,372	34	2,406	VIII
9.	Aceh	2,273	30	2,303	IX
10.	South Kalimantan	2,127	86	2,213	Х
11.	Central Java	2,170	36	2,206	XI
12.	East Kalimantan	1,790	59	1,849	XII
13.	West Sumatera	1,271	26	1,297	XIII
14.	Jambi	1,088	77	1,165	XIV
15.	West Kalimantan	1,037	16	1,053	XV
16.	Banten	1,004	6	1,010	XVI
17.	Bali	921	48	969	XVII
18.	Central Kalimantan	756	25	781	XVIII
19.	Central Sulawesi	712	64	776	XIX
20.	West Nusa Tenggara	723	12	735	ХХ
21.	DI Yogyakarta	699	23	722	XXI
22.	Riau Islands	618	56	674	XXII
23.	Bangka Belitung	486	17	503	XXIII
24.	Bengkulu	468	31	499	XXIV
25.	SOUTHEAST Sulawesi	478	15	493	XXV
26.	North Kalimantan	412	33	445	XXVI
27.	West Sulawesi	412	28	440	XXVII
28.	Papua	377	19	396	XXVIII
29.	National Police HQ/BNN RI	220	134	354	XXIX
30.	North Sulawesi	208	9	217	XXX
31.	West Papua	193	8	201	XXXI
32.	Gorontalo	186	10	196	XXXII
33.	Maluku	174	18	192	XXXIII
34.	North Maluku	170	8	178	XXXIV
35.	East Nusa Tenggara	52	3	55	XXXV
	Total	57,459	1,305	58,764	

b. Suspects Based on Classification.

Table 3.11. Total Drug Suspects Based on Type of Drug	rug Used
---	----------

		Total St	uspects	
No.	Type of Drug	National Police	BNN	Total
I.	Narkotics	53,476	1,302	54,778
	1. Cannabis	4,143	150	4,293
	2. Heroin	54	0	54
	3. Hashish	4	0	4
	4. Cocaine	15	0	15
	5. Carisoprodol	0	1	1
	6. Extasy	1,671	64	1,735
	7. Sabu	47,167	1,057	48,224
	8. Gorilla Tobacco/Synthetic Cannabis	422	29	451
	9. Herbal/Herbal Powder	0	0	0
	10. Derivative of Cathinone	0	0	0
	11. Derivative of Triptamin	0	1	1
П.	Psychotropic Substances	2,036	1	2,037
	1. Potent/Hard Drugs (Medicines)	1,409	1	1,410
	2. Group III	216	0	216
	3. Group IV	411	0	411
Ш.	Dangerous Substances	480	0	480
	1. Alcohol	457	0	457
	2. Traditional Jamu (Herbal drink)	12	0	12
	3. Cosmetics	11	0	11
IV.	Psikoaktif Baru	485	0	385
	1. Synthetic Cannabinoid	441	0	441
	2. Ketamine	43	0	43
	3. Other Substances	1	0	1
٧.	Medicines	982	0	982
	1. Hard Drugs	607	0	607
	2. Limited Hard Drugs	371	0	371
	3. On-the-counter dtugs	4	0	4
VI.	Clandestine Lab	0	2	2
	Total National Police and BNN, March 2021	57,459	1,305	58,764

Source: National Police and BNN, March 2021

l

No.	Drug Classification	Total Susp	Total Suspects		
NO.		National Police	BNN	Total	
1.	Narcotics	53,476	1,302	54,753	
2.	Psychotropic Substances	2,036	1	2,037	
3.	Narcotic Precursors (Clan Labs)	0	2	2	
4.	Dangerous Substances	480	0	595	
5.	NPS	485	0	387	
6.	Medicines	982	0	982	
7.	Money Laundering/TPPU	0	25	25	
	Total	57,459	1,330	58,789	

Table 3.12. Total Drug suspects Based on Classification of Drug

Source: National Police and BNN, March 2021

Table 3.13. Total Drug Suspects Based on Type of Crime

N	Turner of Colores	Total Suspe	Total Suspects		
No.	Type of Crime	National Police	BNN	Total	
1.	Cultivation	31	0	31	
2.	Production	4	2	6	
3.	Distribution	39,588	1,303	40,883	
4.	Consumption	17,836	0	17,836	
	Total	57,459	1,305	58,764	

Source: National Police and BNN, March 2021

Table 3.14. Total Drug Suspects Based on Nationality

NIS	Nationality	Total Suspe	Total Suspects	
No.	Nationality	National Police	BNN	Totalh
1.	Indonesians	57,393	1,298	58,691
2.	Foreign Nationality	66	7	73
	Total	57,459	1,305	58,764

Source: National Police and BNN, March 2021

Table 3.15. Total Drug Suspects Based on Gender

	Constan	Total Suspe	ects	Total
No.	Gender	National Police	BNN	
1.	Males	54,487	1,227	55,714
2.	Females	2,972	78	3,050
		57,459	1,305	58,764

Source: National Police and BNN, March 2021

Table 3.16. Total Drug Suspects Based on Age Group

No	Ann Crown	Total Susp	Total	
No.	Age Group	National Police	BNN	Total
1.	<15 Years	132	1	133
2.	16-19 Years	2,780	5	2,785
3.	20-24 Years	10,197	22	10,219
4.	25-29 Years	16,362	32	16,394
5.	> 30 Years	27,988	89	28,077
6.	Not Known	0	1,156	1,156
	Total	57,459	1,305	58,764

			uspects	
No.	Education Level	National Police	BNN	Total
1.	Elementary School	8,135	127	8,262
2.	Junior High School	15,169	175	15,344
3.	Senior High School	32,236	554	32,790
4.	College	1,919	47	1,966
5.	Drop Out	0	30	30
6.	No Schooling	0	11	11
7.	Not Known	0	361	361
	Total	57,459	1,305	58,764

Table 3.17.Total Drug Suspects Based on Education Level

Source: National Police and BNN, March 2021

Table 3.18. Total Drug Suspects Based on Profession

		Total S		
No.	Profession	National Police	BNN	Total
1.	Civil Servant	291	11	302
2.	Armed Force	58	1	59
3.	National Police	497	9	506
4.	Private sector	19,057	297	19,354
5.	Entrepreneur	15,845	331	16,176
6.	Farmer	2,654	55	2,709
7.	Labourer	7,141	97	7,238
8.	College student	1,689	45	1,734
9.	Student	1,075	33	1,108
10.	Unemployed	9,152	120	9,272
11.	Prisoner	0	35	35
12.	Fisherman	0	30	30
13.	Driver	0	44	44
14.	Seaman	0	1	1
15.	Artist	0	1	1
16.	Housewife	0	1	1
17.	Not Known	0	194	194
	Total	57,459	1,305	58,764

	Nationality (Country)	Total Sus	Total Suspects		
No.	Nationality/Country	National Police	BNN	Total	
1.	Malaysia	21	2	23	
2.	Papua Nugini	7	0	7	
3.	Singapore	1	0	1	
4.	Philippines	0	1	1	
5.	Yaman	2	0	2	
6.	China	1	0	1	
7.	Iran	1	0	1	
8.	Arabia	-1	0	1	
9.	Japan	1	0	1	
10.	Russia	11	1	12	
11.	Ukraina	1	0	1	
12.	Germany	1	0	1	
13.	Brazil	1	0	1	
14.	Nigeria	3	0	3	
15.	Uganda	1	0	1	
16.	England	2	1	3	
17.	New Zealand	1	0	1	
18.	Ireland	1	0	1	
19.	Serbia	1	0	1	
20.	France	1	0	1	
21.	Portugal	1	0	1	
22.	Belgium	0	1	1	
23.	United States	3	1	4	
24.	Australia	3	0	3	
	Jumlah	66	7	73	

Table 3.19. Total Foreign Nationals Involved in Drug Crimes in Indonesia

Source: National Police and BNN, March 2021

Table 3.20. Total Indonesian Nationals Involved in Drug Crimes Abroad

No.	Crime Scene	Tot	Total		
NO.	Crime Scene	Males	Females		
1.	Malaysia	166	3		
2.	Taiwan	1	3		
3.	People's Republic of China	0	8		
4.	Japan	1	2		
5.	Portugal	1	0		
6.	India	0	1		
7.	Cambodia	1	0		
	Total	170	17		

Source: Minissstry of Foreign Affairs RI, March 2021

Table 3.21. Total Indonesian Nationals Involved in Drug Crimes Threatened with Capital Sentence

N	Crime Scene	Tota	Total		
No.		Males	Females		
1.	Malaysia	103	0		
2.	People's Republic of China	3	0		
3.	Laos	1	2		
4.	Myanmar	1	0		
5.	Vietnam	1	0		
	Total	109	2		

Source: Miniisstry of Foreign Affairs RI, March 2021

2. Prisoners and Detainees of Drug Crimes

Table 3.22. Total Prisoners and Detainees Involved in Drug Crimes in Indonesia as Syndicate/Dealers and Users up to December 2020

2. Bali 2,612 495 3,7 3. Bangka Belitung 1,018 158 1,7 4. Banten 5,665 804 6,4 5. Bengkulu 829 226 1,0 6. DI Yogyakarta 255 129 3 7. DKI Jakarta 7,838 3,209 11,0 8. Gorontalo 100 199 3 9. Jambi 2,176 391 2,5 10. West Java 8,885 2,932 11,6 11. Central Java 5,302 1,177 6,6 12. East Java 10,736 3,185 13,5 13. West Kalimantan 2,692 649 3,5 14. South Kalimantan 2,126 265 2,5 15. Central Kalimantan 2,126 265 2,5 16. East Kalimantan 2,126 235 3,6 17. Riau Islands 2,675 352 3,6 19. Maluku		Syndicate/Dealers and Ose	1	nd Detainees	
2. Bali 2,612 495 3,1 3. Bangka Belitung 1,018 158 1,1 4. Banten 5,665 804 6,4 5. Bengkulu 829 226 1,6 6. DI Yogyakarta 255 129 3 7. DKI Jakarta 7,838 3,209 11,1 8. Gorontalo 100 199 3 9. Jambi 2,176 391 2,5 10. West Java 8,885 2,932 11,8 11. Central Java 5,302 1,177 6,6 12. East Java 10,736 3,185 13,5 13. West Kalimantan 2,692 649 3,5 14. South Kalimantan 2,126 265 2,5 15. Central Kalimantan 2,126 265 2,5 16. East Kalimantan 2,126 265 2,5 16. East Kalimantan 2,126 265 2,5 17. Riau Islands </th <th>No.</th> <th>Regional Office</th> <th></th> <th>User</th> <th>Total</th>	No.	Regional Office		User	Total
3. Bangka Belitung 1,018 158 1,1 4. Banten 5,665 804 6,6 5. Bengkulu 829 226 1,0 6. DI Yogyakarta 255 129 3 7. DKI Jakarta 7,838 3,209 11,0 8. Gorontalo 100 199 2 9. Jambi 2,176 391 2,5 10. West Java 8,885 2,932 11,6 11. Central Java 5,302 1,177 6,49 12. East Java 10,736 3,185 13,5 13. West Kalimantan 2,692 649 3,5 14. South Kalimantan 2,126 265 2,5 15. Central Kalimantan 2,126 265 2,5 16. East Kalimantan 2,126 265 2,5 17. Riau Islands 2,675 352 3,0 17.	1.	Aceh	4,981	1,645	6,626
4. Banten 5,665 804 6,4 5. Bengkulu 829 226 1,0 6. DI Yogyakarta 255 129 3 7. DKI Jakarta 7,838 3,209 11,0 8. Gorontalo 100 199 2 9. Jambi 2,176 391 2,5 10. West Java 8,885 2,932 11,6 11. Central Java 5,302 1,177 6,4 12. East Java 10,736 3,185 13,5 13. West Kalimantan 2,692 649 3,5 14. South Kalimantan 6,675 831 7,5 15. Central Kalimantan 2,126 265 2,5 16. East Kalimantan 2,127 352 3,0 17. Riau Islands 2,675 352 3,0 18. Lampung 2,710 923 3,6 20.	2.	Bali	2,612	495	3,107
5. Bengkulu 829 226 1,0 6. DI Yogyakarta 255 129 3 7. DKI Jakarta 7,838 3,209 11,0 8. Gorontalo 100 199 3 9. Jambi 2,176 391 2,5 10. West Java 8,885 2,932 11,8 11. Central Java 5,302 1,177 6,4 12. East Java 10,736 3,185 13,5 13. West Kalimantan 2,692 649 3,2 14. South Kalimantan 2,692 649 3,2 15. Central Kalimantan 2,692 649 3,2 16. East Kalimantan 2,126 265 2,2 16. East Kalimantan 2,126 265 2,3 17. Riau Islands 2,675 352 3,6 18. Lampung 2,710 923 3,6 20. <td>3.</td> <td>Bangka Belitung</td> <td>1,018</td> <td>158</td> <td>1,176</td>	3.	Bangka Belitung	1,018	158	1,176
6. DI Yogyakarta 255 129 7. DKI Jakarta 7,838 3,209 11,0 8. Gorontalo 100 199 2 9. Jambi 2,176 391 2,5 10. West Java 8,885 2,932 11,8 11. Central Java 5,302 1,177 6,4 12. East Java 10,736 3,185 13,5 13. West Kalimantan 2,692 649 3,5 14. South Kalimantan 2,692 649 3,5 15. Central Kalimantan 2,692 649 3,5 15. Central Kalimantan 2,692 649 3,5 16. East Kalimantan 2,126 265 2,5 16. East Kalimantan 2,126 265 2,5 17. Riau Islands 2,675 352 3,6 19. Maluku 445 236 2 20. <	4.	Banten	5,665	1	6,469
7. DKI Jakarta 7,838 3,209 11,0 8. Gorontalo 100 199 2,5 9. Jambi 2,176 391 2,5 10. West Java 8,885 2,932 11,6 11. Central Java 5,302 1,177 6,6 12. East Java 10,736 3,185 13,6 13. West Kalimantan 2,692 649 3,5 14. South Kalimantan 6,675 831 7,5 15. Central Kalimantan 2,126 265 2,5 16. East Kalimantan 8,424 1,981 10,6 17. Riau Islands 2,675 352 3,6 18. Lampung 2,710 923 3,6 19. Maluku 45 236 2 20. North Maluku 253 46 2 21. West Nusa Tenggara 1,310 182 1,4 22. East Nusa Tenggara 60 39 3 3 23.<		Bengkulu			1,055
8. Gorontalo 100 199 9. Jambi 2,176 391 2,5 10. West Java 8,885 2,932 11,6 11. Central Java 5,302 1,177 6,4 12. East Java 10,736 3,185 13,6 13. West Kalimantan 2,692 649 3,7 14. South Kalimantan 6,675 831 7,5 15. Central Kalimantan 2,126 265 2,5 16. East Kalimantan 2,126 265 2,5 16. East Kalimantan 2,675 352 3,6 17. Riau Islands 2,675 352 3,6 18. Lampung 2,710 923 3,6 19. Maluku 45 236 2 20. North Maluku 253 46 2 21. West Nusa Tenggara 1,310 182 1,4 22. East					384
9. Jambi 2,176 391 2,5 10. West Java 8,885 2,932 11,6 11. Central Java 5,302 1,177 6,4 12. East Java 10,736 3,185 13,5 13. West Kalimantan 2,692 649 3,5 14. South Kalimantan 6,675 831 7,5 15. Central Kalimantan 2,126 265 2,5 16. East Kalimantan 2,675 352 3,6 17. Riau Islands 2,675 352 3,6 18. Lampung 2,710 923 3,6 19. Maluku 45 236 2 20. North Maluku 253 46 2 21. West Nusa Tenggara 1,310 182 1,4 22. East Nusa Tenggara 6017 237 5 23. Papua 617 237 5 24. West Papua 190 155 5 25. Riau					11,047
10. West Java 8,885 2,932 11,5 11. Central Java 5,302 1,177 6,4 12. East Java 10,736 3,185 13,5 13. West Kalimantan 2,692 649 3,5 14. South Kalimantan 6,675 831 7,5 15. Central Kalimantan 2,126 265 2,5 16. East Kalimantan 8,424 1,981 10,4 17. Riau Islands 2,675 352 3,6 18. Lampung 2,710 923 3,6 19. Maluku 45 236 2 20. North Maluku 253 46 2 21. West Nusa Tenggara 1,310 182 1,4 22. East Nusa Tenggara 601 39 3 23. Papua 617 237 5 24. West Papua 190 155 5 5 25. Riau 7,085 1,582 8,6 26.					299
11. Central Java 5,302 1,177 6,4 12. East Java 10,736 3,185 13,6 13. West Kalimantan 2,692 649 3,3 14. South Kalimantan 6,675 831 7,5 15. Central Kalimantan 2,126 265 2,3 16. East Kalimantan 8,424 1,981 10,4 17. Riau Islands 2,675 352 3,6 18. Lampung 2,710 923 3,6 19. Maluku 45 236 2 20. North Maluku 253 46 2 21. West Nusa Tenggara 1,310 182 1,4 22. East Nusa Tenggara 607 39 39 23. Papua 617 237 5 24. West Papua 190 155 5 25. Riau 7,085 1,582 8,6 26. West Sulawesi 4,10 145 5 27. South Sulawe					2,567
12. East Java 10,736 3,185 13,6 13. West Kalimantan 2,692 649 3,5 14. South Kalimantan 6,675 831 7,5 15. Central Kalimantan 2,126 265 2,5 16. East Kalimantan 8,424 1,981 10,4 17. Riau Islands 2,675 352 3,0 18. Lampung 2,710 923 3,6 19. Maluku 45 236 2 20. North Maluku 253 46 2 21. West Nusa Tenggara 1,310 182 1,4 22. East Nusa Tenggara 607 237 28 23. Papua 617 237 28 24. West Papua 190 155 5 25. Riau 7,085 1,582 8,6 26. West Sulawesi 410 145 5 27. South Sulawesi 608 268 28 30. North Sulawesi					11,817
13. West Kalimantan 2,692 649 3,5 14. South Kalimantan 6,675 831 7,5 15. Central Kalimantan 2,126 265 2,5 16. East Kalimantan 8,424 1,981 10,4 17. Riau Islands 2,675 352 3,6 18. Lampung 2,710 923 3,6 19. Maluku 45 236 2 20. North Maluku 253 46 2 21. West Nusa Tenggara 1,310 182 1,4 22. East Nusa Tenggara 617 237 5 23. Papua 617 237 5 24. West Papua 190 155 5 25. Riau 7,085 1,582 8,6 26. West Sulawesi 410 145 5 27. South Sulawesi 941 443 1,5 29. Southeast Sulawesi 608 268 8 30. North Sulawesi					6,479
14.South Kalimantan6,6758317,515.Central Kalimantan2,1262652,316.East Kalimantan8,4241,98110,417.Riau Islands2,6753523,018.Lampung2,7109233,619.Maluku45236220.North Maluku25346221.West Nusa Tenggara1,3101821,422.East Nusa Tenggara607237523.Papua617237524.West Papua190155525.Riau7,0851,5828,626.West Sulawesi410145527.South Sulawesi9414431,529.Southeast Sulawesi608268830.North Sulawesi10937331.West Sumatera2,9891,0464,032.South Sumatera7,7082,0289,7					13,921
15.Central Kalimantan2,1262652,316.East Kalimantan8,4241,98110,417.Riau Islands2,6753523,618.Lampung2,7109233,619.Maluku45236220.North Maluku25346221.West Nusa Tenggara1,3101821,422.East Nusa Tenggara6039223.Papua617237824.West Papua190155325.Riau7,0851,5828,626.West Sulawesi410145527.South Sulawesi4,2051,8286,028.Central Sulawesi608268830.North Sulawesi10937331.West Sumatera2,9891,0464,032.South Sumatera7,7082,0289,7	100255				3,341
16.East Kalimantan8,4241,98110,417.Riau Islands2,6753523,018.Lampung2,7109233,619.Maluku45236220.North Maluku25346221.West Nusa Tenggara1,3101821,422.East Nusa Tenggara607237823.Papua617237824.West Papua190155325.Riau7,0851,5828,626.West Sulawesi410145527.South Sulawesi4,2051,8286,028.Central Sulawesi608268830.North Sulawesi10937331.West Sumatera2,9891,0464,032.South Sumatera7,7082,0289,7	Concerns of the second s	NATION AND AND AND AND AND AND AND AND AND AN			7,506
17. Riau Islands 2,675 352 3,0 18. Lampung 2,710 923 3,6 19. Maluku 45 236 2 20. North Maluku 253 46 2 21. West Nusa Tenggara 1,310 182 1,4 22. East Nusa Tenggara 60 39 2 23. Papua 617 237 8 24. West Papua 190 155 3 25. Riau 7,085 1,582 8,6 26. West Sulawesi 410 145 5 27. South Sulawesi 4,205 1,828 6,6 28. Central Sulawesi 941 443 1,5 29. Southeast Sulawesi 109 37 3 30. North Sulawesi 109 37 3 31. West Sumatera 2,989 1,046 4,6 32. South Sumatera 7,708 2,028 9,7		No. and the second s			2,391
18. Lampung 2,710 923 3,6 19. Maluku 45 236 2 20. North Maluku 253 46 2 21. West Nusa Tenggara 1,310 182 1,4 22. East Nusa Tenggara 60 39 2 23. Papua 617 237 8 24. West Papua 190 155 3 25. Riau 7,085 1,582 8,6 26. West Sulawesi 410 145 5 27. South Sulawesi 941 443 1,3 28. Central Sulawesi 941 443 1,3 29. Southeast Sulawesi 608 268 8 30. North Sulawesi 109 37 3 31. West Sumatera 2,989 1,046 4,0 32. South Sumatera 7,708 2,028 9,7	20000000000000000000000000000000000000				10,405
19. Maluku 45 236 22 20. North Maluku 253 46 22 21. West Nusa Tenggara 1,310 182 1,4 22. East Nusa Tenggara 60 39 23 23. Papua 617 237 68 24. West Papua 190 155 33 25. Riau 7,085 1,582 8,6 26. West Sulawesi 410 145 55 27. South Sulawesi 410 145 55 28. Central Sulawesi 941 443 1,55 29. Southeast Sulawesi 608 268 8 30. North Sulawesi 109 37 57 31. West Sumatera 2,989 1,046 4,0 32. South Sumatera 7,708 2,028 9,7					3,027
20. North Maluku 253 46 27 21. West Nusa Tenggara 1,310 182 1,4 22. East Nusa Tenggara 60 39 6 23. Papua 617 237 88 24. West Papua 190 155 33 25. Riau 7,085 1,582 88 26. West Sulawesi 410 145 55 27. South Sulawesi 4,205 1,828 6,0 28. Central Sulawesi 941 443 1,35 29. Southeast Sulawesi 608 268 8 30. North Sulawesi 109 37 57 31. West Sumatera 2,989 1,046 4,0 32. South Sumatera 7,708 2,028 9,7					3,633
21. West Nusa Tenggara 1,310 182 1,4 22. East Nusa Tenggara 60 39 1 23. Papua 617 237 8 24. West Papua 190 155 3 25. Riau 7,085 1,582 8,6 26. West Sulawesi 410 145 5 27. South Sulawesi 4,205 1,828 6,0 28. Central Sulawesi 941 443 1,3 29. Southeast Sulawesi 608 268 8 30. North Sulawesi 109 37 5 31. West Sumatera 2,989 1,046 4,00 32. South Sumatera 7,708 2,028 9,7					281
22. East Nusa Tenggara 60 39 23. Papua 617 237 8 24. West Papua 190 155 5 25. Riau 7,085 1,582 8,6 26. West Sulawesi 410 145 5 27. South Sulawesi 4,205 1,828 6,0 28. Central Sulawesi 941 443 1,5 29. Southeast Sulawesi 608 268 8 30. North Sulawesi 109 37 5 31. West Sumatera 2,989 1,046 4,00 32. South Sumatera 7,708 2,028 9,7					299
23. Papua 617 237 88 24. West Papua 190 155 53 25. Riau 7,085 1,582 8,6 26. West Sulawesi 410 145 55 27. South Sulawesi 4,205 1,828 6,0 28. Central Sulawesi 941 443 1,3 29. Southeast Sulawesi 608 268 8 30. North Sulawesi 109 37 5 31. West Sumatera 2,989 1,046 4,0 32. South Sumatera 7,708 2,028 9,7	21.	West Nusa Tenggara	1,310	182	1,492
24. West Papua 190 155 3 25. Riau 7,085 1,582 8,6 26. West Sulawesi 410 145 5 27. South Sulawesi 4,205 1,828 6,0 28. Central Sulawesi 941 443 1,3 29. Southeast Sulawesi 608 268 8 30. North Sulawesi 109 37 3 31. West Sumatera 2,989 1,046 4,0 32. South Sumatera 7,708 2,028 9,7	22.	East Nusa Tenggara	60	39	99
25. Riau 7,085 1,582 8,6 26. West Sulawesi 410 145 9 27. South Sulawesi 4,205 1,828 6,0 28. Central Sulawesi 941 443 1,3 29. Southeast Sulawesi 608 268 8 30. North Sulawesi 109 37 31 31. West Sumatera 2,989 1,046 4,00 32. South Sumatera 7,708 2,028 9,7	23.	Рариа	617	237	854
26. West Sulawesi 410 145 5 27. South Sulawesi 4,205 1,828 6,0 28. Central Sulawesi 941 443 1,3 29. Southeast Sulawesi 608 268 8 30. North Sulawesi 109 37 5 31. West Sumatera 2,989 1,046 4,0 32. South Sumatera 7,708 2,028 9,7	24.	West Papua	190	155	345
27. South Sulawesi 4,205 1,828 6,0 28. Central Sulawesi 941 443 1,3 29. Southeast Sulawesi 608 268 8 30. North Sulawesi 109 37 37 31. West Sumatera 2,989 1,046 4,0 32. South Sumatera 7,708 2,028 9,7	25.	Riau	7,085	1,582	8,667
28. Central Sulawesi 941 443 1,3 29. Southeast Sulawesi 608 268 8 30. North Sulawesi 109 37 37 31. West Sumatera 2,989 1,046 4,0 32. South Sumatera 7,708 2,028 9,7	26.	West Sulawesi	410	145	555
29. Southeast Sulawesi 608 268 8 30. North Sulawesi 109 37 1 31. West Sumatera 2,989 1,046 4,0 32. South Sumatera 7,708 2,028 9,7	27.	South Sulawesi	4,205	1,828	6,033
30. North Sulawesi 109 37 7 31. West Sumatera 2,989 1,046 4,0 32. South Sumatera 7,708 2,028 9,7	28.	Central Sulawesi	941	443	1,384
31. West Sumatera 2,989 1,046 4,0 32. South Sumatera 7,708 2,028 9,7	29.	Southeast Sulawesi	608	268	876
32. South Sumatera 7,708 2,028 9,7	30.	North Sulawesi	109	37	146
	31.	West Sumatera	2,989	1,046	4,035
33. North Sumatera 16,641 6,707 23,3	32.	South Sumatera	7,708	2,028	9,736
	33.	North Sumatera	16,641	6,707	23,348
Total 118,870 34,530 153,4		Total	118,870	34,530	153,400

Source: Directorate General of PAS - SMS Gateway System, 2021

C. EVIDENCE OF DRUG CRIMES IN 2020

1. Total Evidence by Province.

Table 3.23. Rating of Successful Seized Narcotics Evidence by Region in the Year

		Evidence					
No.	Region		Cannabis (Gr)			Shabu (Gr)	
		National Police	BNN	Total	National Police	BNN	Total
1.	Center	357,214.56	1,859,525.08	2,216,739.64	834,423.18	697,892.83	1,532,316.01
2.	Aceh	1,579,223.36	0	1,579,223.36	469,500.44	347.88	469,848.32
3.	North Sum.	1,716,426.74	18,889.84	1,735,316.58	702,500.00	32,652.50	735,152.50
4.	West Sum.	1,061,570.00	5,407.64	1,066,978.00	12,840.00	26.51	12,866.51
5.	Bengkulu	47,821.94	56,652.38	104,474.32	1,109.13	2,927.24	4,036.37
6.	South Sum.	831,502.55	12.18	831,514.73	86,502.55	15,125.46	101,628.01
7.	Lampung	497,614.42	210,392.38	708,006.80	299,307.85	23,560.63	322,868.48
8.	Babel	1,882.91	4.94	1,887.85	212,821.91	4,106.78	216,928.69
9.	Jambi	62,845.97	0	62,845.97	120,612.27	16,865.86	137,478.13
10.	Riau Islands	23,184.67	3.75	23,188.42	196,056.12	93,022.30	289,078.42
11.	Riau	158,023.65	3,102.07	161,125.72	602,611.79	62,092.96	664,704.75
12.	Banten	308,262.19	0	308,262.19	19,278.56	9,000.00	28,278.56
13.	DKI Jakarta	1,399,610.13	4,858.96	1,404,469.09	1,705,350.05	3,213.04	1,708,563.09
14.	West Java	69,373.48	115,736.83	185,110.31	32,461.48	186.52	32,648.00
15.	Central Java	9,252.20	9,975.95	19,228.15	15,884.00	2,232.10	18,116.10
16.	D.I. Yogya	3,884.71	3,084.00	6,968.71	1,945.67	2,816.94	4,762.61
17.	East Java	61,776.00	4,696.19	66,472.19	350,908.18	16,912.78	367,820.96
18.	Bali	17,102.11	107,271.69	124,373.80	5,722.87	104,877.18	110,600.05
19.	West Nusa Tenggara	16,680.25	4,000.55	20,680.80	14,193.25	3,935.49	18,128.74
20.	East Nusa Tenggara	1,368.98	0	1,368.98	70.84	0.58	71.42
21.	North Kal.	0	0	0	49,711.79	19,101.71	68,813.50
22.	West Kal.	11,660.31	0	11,660.31	58,886.41	1,8406.90	77,293.31
23.	East Ka.	3,056.76	2,151.53	5,208.29	124,202.66	4,600.40	128,803.06
24.	Central Kal.	0	0	0	13,726.83	57,04.97	13,726.83
25.	South Kal.	645.84	5.00	650.84	712,873.83	44,40.03	712,873.83
26.	North Sul.	388.40	196.55	584.95	414.73	0	414.73
27.	West Sul.	0	0	0	5,708.06	265.03	5,973.09
28.	Gorontalo	97.88	3.12	101.00	104.26	139,993.00	140,097.26
29.	Central Sul.	4.39	1.15	5.54	57,869.51	796.54	58,666.05
30.	South Sul.	4,104.60	1,178.00	5,282.60	32,239.57	2,247.46	34,487.03
31.	Southeast Sul.	2,805.12	90.00	2,895.12	4,949.18	4,032.97	8,982.15
32.	Maluku	1,099.52	0	1,099.52	180.75	200.00	380.75
33.	North Mal.	11,378.16	488.81	11,866.97	401.53	19.78	421.31
34.	Papua	74,867.32	1,283.68	76,151.00	158.27	158.27	316.54
35.	West Papua	15,339.14	1,740.00	17,079.14	406.72	301.78	708.50
	Total	8,350,068.26	2,410,752.27	10,760,820.53	6,747,468.37	1,281,918.04	8,027,853.66

		Evidence						
No.	Region		Extasy(Tbl)		Gorilla Tobacco(Gr)			
		National Police	BNN	Total	National Police	BNN	Total	
1.	Center	95,097.00	254,595.00	349,692.00	11,437.61	275.39	11,713.00	
2.	Aceh	138,345.00	0	138,345.00	0	0	0	
3.	North Sumatera	222,570.00	145.50	222,715.50	0	0	0	
4.	West Sumatera	10,840.00	5.00	10,845.00	0	0	0	
5.	Bengkulu	84.50	0	84.50	62.56	0	62.56	
6.	South Sumatera	48,268.00	27,720.00	75,988.00	8.52	0	8.52	
7.	Lampung	71,633.00	15,935.00	87,568.00	509.88	0	509.88	
8.	Bangka Belitung	91.00	1,353.00	1,444.00	27.39	0	27.39	
9.	Jambi	8,813.00	4,833.50	13,646.50	0	0	0	
10.	Riau Islands	91,630.00	3,410.00	95,040.00	0	0	0	
11.	Riau	151,676.00	22,407.00	174,083.00	0	0	0	
12.	Banten	365.00	0	365.00	6,112.36	0	6,112.36	
13.	DKI Jakarta	129,133.00	274.00	129,407.00	109,831.29	0	109,831.29	
14.	West Java	5,160.00	31.00	5,191.00	149,672.35	3.17	149,675.52	
15.	Central Java	1,860.00	859.00	2,719.00	3,461.30	4.50	3,465.80	
16.	D.I. Yogyakarta	54.00	0	54.00	8,185.38	30.61	8,215.99	
17.	East Java	50,556.00	73.00	50,629.00	40,000.00	0	40,000.00	
18.	Bali	5,145.00	0	5,145.00	839.10	4.11	843.21	
19.	West Nusa Tenggara	207.00	489.00	696.00	0	0	0	
20.	East Nusa Tenggara	3.00	0	3.00	207.00	5.00	212.00	
21.	North Kalimantan	8.00	0	8.00	0	0	0,00	
22.	West Kalimantan	19,919.00	5,020.00	24,939.00	2,015.00	0	2,015.00	
23.	East Kalimantan	4,875.00	0	4,875.00	26.00	5.23	31.23	
24.	Central Kalimantan	171.00	0	171.00	0	25.88	25.88	
25.	South Kalimantan	129,670.00	34.00	129,704.00	9.28	0	9.28	
26.	North Sulawesi	31.00	0	31.00	0	0	0	
27.	West Sulawesi	0	0	0	0	0	0	
28.	Gorontalo	0	0	0	8.28	0	8.28	
29.	Central Sulawesi	2,990.00	0	2,990.00	48.26	0	48.26	
30.	South Sulawesi	12,088.00	4623.50	16,711.50	5,168.92	0	5,168.92	
31.	Southeast Sulawesi	0	0	0	160.38	0	160.38	
32.	Maluku	0	0	0	401.02	96.00	497.02	
33.	North Maluku	0	0	0	106.97	0	106.97	
34.	Papua	0	0	0	5.50	146.40	151.90	
35.	West Papua	0	0	0	0	0	0	
	Total	1,201,281.50	341,807.50	1,543,090.00	338,304.35	592.18	338,900.64	

Table 3.24. Rating of Successful Seizures of Narcotic Evidence by Region

Tabel 3.25. Total Seizures of Cannabis Evidence

No.	Evidence Seized	Total Ev	Total	
NO.	Evidence Seized	National Police	BNN	Total
1.	Cannabis Herbs (Gram)	51,143,246.20	81,711,271.95	132,854,518.15
2.	Area of Cannabis Cultivation (Ha)	87	30.50	117.50
3.	Cannabis Seeds (Gram)	0	190.50	190.50
	Cannabis Seeds (Seeds)	0	270.00	270,00

Source: National Police and BNN, March 2021

Table 3.26. Total Seizures of Narcotic Evidence

No.	Evidence	Total Ev	Total	
NO.	Evidence	National Police	BNN	TOTAL
1.	Heroin (Gram)	43,991.10	69.53	44,060.63
2.	Cocaine (Gram)	453.13	0	453.13
3.	Hashish (Gram)	64.59	0	64.59
4.	Ecstasy (Tablet)	1,201,281.00	342,055.50	1,543,336.50
5.	Ecstasy (Gram)	0	14,380.97	14,380.97
6.	Shabu (Gram)	6,747,468.37	1,158,196.88	7,905,665.25
7.	Shabu (Tablet)	0	0.34	0.34
8.	Amphetamine (Gram)	0	9.58	9.58
10.	Gorilla Tobacco (Gram)	338,304.35	1,543.00	339,847.35
11.	PCC/Carisoprodol (Tablet)	0	400,000.00	400,000.00
12.	DMT (Gram)	0	1,992.49	1,992.49

Source: National Police and BNN, March 2021

Table 3.27. Total Seizures of Psychotropic Substances

No.	Evidence	Total Ev	Total	
NO.	Evidence	National Police	BNN	TOTAL
1.	Barbiturate (Tablet)/Group III	554,512.00	0	554,512.00
2.	Benzodiazepine (Tablet)/Group IV	65,774.00	10,010.00	75,784.00
3.	Happy Five	9,890.00	0	9,890.00
4.	Ketamine (Gram)	8,198.33	0	8,198.33
5.	Hard/Potent Drugs (Tablet)/Strip	3,885,414.00	4.00	3,885,414.00

Source: National Police and BNN, March 2021

Table 3.28. Total Seizures of Dangerous Drugs

No.	Public and	Total Evidence		Total	
	Evidence	National Police	BNN	Total	
1.	Alcohol (Botle)	5,999.00	0	5,999.00	
2.	Alcohol (Liter)	255,157.85	0	255,157.85	

	Land	Downards	
No.	From	Destination	Remark.
1.	Lhokseumawe	Medan	
2.	Medan	Pekanbaru	
3.	Pekanbaru	Jambi	
4.	Jambi	Palembang	
5.	Palembang	South Bengkulu	
6.	South Bengkulu	Lampung	
7.	Lampung	Jakarta	
8.	Palembang	Bangka	
9.	Bangka	Jakarta	Route of Shabu
10.	Palembang	Lampung	Route of Shabu
11.	Lampung	Jakarta	
12.	Serawak-Singkawang Border	Pontianak	
13.	Tarakan	Samarinda	
14.	Samarinda	Pontianak	
15.	Pontianak	Tanah Bumbu	
16.	Tanah Bumbu	Palangkaraya	
17.	Makassar	Pare-Pare	
18.	Pare-Pare	Palu	
19.	Banda Aceh	Pekanbaru	
20.	Pekanbaru	Jambi	
21.	Jambi	Palembang	
22.	Palembang	South Bengkulu	Cannabis Route
23.	South Bengkulu	Lampung	Cannabis Route
24.	Lampung	Jakarta	
25.	Bangka	Jakarta	
26.	Bangka	Palembang	

Table 3.29. Total Smuggling Land Routes from Overseas Entering Indonesia

Source: BNN Deputy of Eradication, March 2021

Table 3.30. Drug Smuggling Sea Routes from Overseas Entering Indonesia

No.	Sea Ro	Demonto		
	From	Destination	Remarks	
1.	Mumbai	Lakadewa Sea		
2.	Lakadewa Sea	Andaman Sea		
3.	Andaman Sea	Sabang	Iron Dekisten Sundiente	
4.	Mumbai	Lakadewa Sea	Iran-Pakistan Syndicate	
5.	Lakadewa Sea	West Coast of Sumatera		
6.	West Coast of Sumatera	Banten Harbour in West Java		
7.	Hong Kong	Singapore		
8.	Sinagapore	Belitung	China-Taiwan Syndicate	
9.	Belitung	Jakarta		
10.	Tawau	Tarakan		
11.	Tawau	Derawan		
12.	Tarakan	Bontang	Malaysia-Kalimantan	
13.	Tarakan	Makassar	Syndicate	
14.	Tarakan	Pare-Pare		
15.	Tarakan	Palu		

Source: BNN Deputy of Eradication, March 2021

	Delivery Service					
No.	From	Destination	From	Destination		
1.	America	DKI Jakarta	Malaysia	Jambi		
2.	America	West Java	Malaysia	South Sulawesi		
3.	America	Bali	Malaysia	DKI Jakarta		
4.	America	West Kalimantan	Malaysia	East Kalimantan		
5.	America	East Java	Malaysia	Banteng		
6.	America	North Sumatera	Belanda	DKI Jakarta		
7.	China	Banten	Belanda	Bali		
8.	China	DKI Jakarta	Belanda	West Java		
9.	China	West Java	Australia	Bali		
10.	China	Central Java	Spanyol	Bali		
11.	Canada	Bali	Taiwan	Bali		
12.	Canada	Central Java	Jerman	Bali		
13.	England	North Sumatera	Vietnam	West Java		
14.	England	DKI Jakarta				

Table 3.31. Drug Smuggling Routes from Overseas to Indonesia Sent by Delivery Service

Source: BNN Deputy of Eradication, March 2021

2. Prosecution of Narcotics by Ministry of Finance RI in 2020

Table 3.32. Total Natural Narcotics Evidence Seized at Airports in 2020

No.	Evidence	In 2020
1.	Khat Herbs (Gram)	9,380.00
2.	Cannabis (Gram)	3,704.99
3.	Hashish (Gram)	3.18

Source: Directorate of Customs & Excise, Ministry of Finance RI, March 2021

Table 3.33. Total and Ranking of Khat Herb Seized Evidence at Airports in 2020

No.	Duraulinas	A :	Year	Describe	
	Province	Airport	Total (Gr)	Ranking	Remark
1.	Banten	Soekarno Hatta International Airport	9,380.00	1	

Source: Directorate of Customs & Excise Ministry of Finance RI, March 2021

Table 3.34. Total and Ranking of Seized Cannabis at Airports in 2020

Nin	Destrings		Year	Describ	
No.	Province	Airport	Total (Gr)	Ranking	Remark
1.	Banten	Soekarno Hatta International Airport	3.363.70	1	
2.	Bali	Ngurah Rai International Airport	322.99	2	
3.	West Nusa Tenggara	Lombok International Airport	18.30	3	

Table 3.35. Total and Ranking of Hashish Seized Evidence at Airports in 2020

No.	Province	A :	Year 2020		
		e Airpport	Total (Gr)	Ranking	Remark
1.	Bali	Ngurah Rai International Airport	3.18	1	

Source: Directorate General of Customs & Excise Ministry of Finance RI, March 2021

Table 3.36. Total Seized Synthetic Narcotic Evidence at Airports in 2020

No.	Evidence	Year 2020
1.	Methamphetamine/Shabu (Gram)	23,024.35
2.	MDMA/Extasy (Gram)	24.00
3.	Dihydrocodeine (Gram)	22.76
4.	Codeine (Gram)	16.00
5.	Tenamphetamine/MDA (Gram)	0.64

Source: Directorate General of Customs & Excise Ministry of Finance RI, March 2021

Table 3.37. Total and Ranking of Seized Extasy at Airports in 2020

No.	Province	Airport	Year 2020		Demente
			Total (Gr)	Ranking	Remark
1.	Riau Islands	Hang Nadim International Airport	24.00	1	

Source: Directorate General of Customs & Excise Ministry of Finance RI, March 2021

Table 3.38. Total and Ranking of Seized Shabu at Airports in 2020

NIS	Province	Airmont	Year 2020		Remark
No.	Province	Airport	Total (Gr)	Ranking	Remark
1.	Riau	Hang Nadim International	12,546.40	1	
	Islands	Airport			
2.	East Java	Juanda Int'nl Airport	6,010.00	2	
3.	Banten	Soekarno Hatta Int'nl Airport	2,904.20	3	
4.	DI Yogya	Adi Sutjicto Int'nl Airport	1,058.00	4	
5.	Bali	Ngurah Rai Int'nl Airport	291.71	5	
6.	West Nusa Tenggara	Lombok Int'nl Airport	209.08	6	
7.	West Java	Husein Sastranegara Int'nl Airport	3.96	7	
8.	West Kaliman- tan	Supadio Int'nl Airport	1.00	8	

Table 3.39. Total and Ranking of Seized Dihydricodeine at Airports in 2020

No.	Province	nce Airport	Year 2020		
			Total (Gr)	Ranking	Remark
1.	Banten	Soekarno Hatta Int'nl Airport	20.40	1	
2.	Bali	Ngurah Rai Int'nl Airport	2.76	2	

Source: Directorate General of Customs & Excise Ministry of Finance RI, March 2021

Table 3.40. Total and Ranking of Seized Codeine at the Airport in 2020

Duraulinas	Airport	Year 2020		
Province		Total (Gr)	Ranking	Remark
Bali	Ngurah Rai Int'nl Airport	16.00	1	
	Province Bali		Province Airport Total (Gr)	Province Airport Total (Gr) Ranking

Source: Directorate General of Customs & Excise Ministry of Finance RI, March 2021

Table 3.41. Total and Ranking of Seized Tenamphetamine/MDA at the Airport in 2020

No.	Province	Province Airport	Year 2020		Domosile
			Total (Gr)	Ranking	Remark
1.	Bali	Ngurah Rai Int'nl Airport	0.64	1	

Source: Directorate General of Customs & Excise Ministry of Finance RI, March 2021

Table 3.42. Total and Ranking of Seized Cannabis at Seaport in 2020

No.	Province	Seaport	Year 2020		
			Total (Gr)	Ranking	Remark
1.	Riau Islands	Parit Rempak	504.00	1	

Source: Directorate General of Customs & Excise Ministry of Finance RI, March 2021

Table 3.43. Total and Ranking of Seized Shabu at Seaport in 2020

No	Province Seaport	Sconart	Year 2020		Remark
No.	Province	Seaport	Total(Gr)	Ranking	Remark
1.	East Java	Tanjung Perak Int'l Seaport	41,166.00	1	
2.	Riau Islands	Batu Ampar	5,393.60	2	
3.	Bangka Belitung	Tanjung Kalian	2,000.00	3	
4.	Riau Islands	Batam Ferry Internasional Center	897.00	4	
5.	Riau Islands	Sri Bayintan Kijang	550.00	5	
6.	Riau Islands	Sri Bintan Pura Int'l	544.00	6	
7.	Riau Islands	Tanjung Balai Karimun Int'l	12.00	7	

No. Provin	Drowinso	Seaport	Year 2020		Remark
	Province		Total (Gr)	Ranking	Kemark
1.	Riau Islands	Ferry International Harbour Bay	30,037.00	1	
2.	Bangka Belitung	Tanjung Kalian	750.00	2	
3.	Riau	Dumai Ferry International Port	0.43	3	

Table 3.44. Total & Ranking of Seized Extasy at Seaport at 2020

Source: Directorate General of Customs & Excise Ministry of Finance RI, March 2021

Table 3.45. Total & Ranking of Seized Cannabis at Border Crossing in 2020

No.	Duquinas	Province Border Crossing	Year 2020		Dement
NO	. Province		Total (Gr)	Ranking	Remark
1.	Papua	Papua	1,948.40	1	

Source: Directorate General of Customs & Excise Ministry of Finance RI, March 2021

Table 3.46. Total & Ranking of Seized Shabu at Border Crossing in 2020

No.	Province	Border Crossing	Year 2020		Domosik
			Total (Gr)	Ranking	Remark
1.	West Kaliman- tan	West Kalimantan	14,905.22	1	

Source: Directorate General of Customs & Excise Ministry of Finance RI, March 2021

Table 3.47. Total & Ranking of Seized Narcotics at Jumlah dan Ranking Barang Bukti Narkotika PJT/Post in 2020

No.	Seized Evidence	Year 2020
1.	Synthetic Cannabinoid (Gram)	175,021.48
2.	Methamphetamine/Shabu (Gram)	60,234.53
3.	Cannabis (Gram)	48,480.93
4.	MDMA/Extasy (Gram)	32,556.36
5.	THC/Tetrahydrocannabinol (Gram)	3,224.13
6.	Cannabinol (Gram)	1,557.00
7.	MDPV (Gram)	1,543.70
8.	Ketamine (Gram)	1,261.30
9.	DMT/Dimethyltryptamine (Gram)	1,092.00
10.	Amphetamine (Gram)	821.46

No.	Country/Nationality	Total
1.	Indonesia	498
2.	Malaysia	9
3.	United States	6
4.	France	5
5.	Spain	5
6.	Australia	4
7.	England	4
8.	Nigeria	4
9.	India	3
10.	Russia	3
11.	Netherland	2
12.	Japan	2
13.	Germany	2
14.	Canada	2
15.	Sierra Leone	2
16.	Switzerland	2
17.	Thailand	2
18.	Belgium	1
19.	Brazil	1
20.	Philippines	1
21.	Ireland	1
22.	Korea	1
23.	New Zealand	1
24.	Norwegia	1
25.	Puerto Rico	1
26.	Serbia	1
27.	Singapore	1
28.	Taiwan	1
29.	Ukraina	1
30.	Yaman	1
	Total	568

Table3.48. Total Narcotics Suspects Based on Nationality

Source: Directorate General of Customs & Excise Ministry of Finance RI, March 2021

Table 3.49. Total Narcotics Suspects Based on Gender

No.	Gender	Total Suspects	Remark
1.	Males	515	
2.	Females	53	
	Total	568	

3. Destroyed Evidence

No.	Evidence	Destroyed Evidence	Remark
1.	DMT	1,538.00	Gram
2.	Eutilon	48.00	Gram
3.	Heroine	68.24	Gram
4.	Precursor (Powder)	6,805.60	Gram
5.	Shabu	676,850.46	Gram
6.	Gorilla Tobacco	211.00	Gram
	Total	685,521.30	Gram

Table 3.50. Total Evidence of Powder/Crystaline Destroyed

Source: BNN Deputy of Eradication, March 2021

Table 3.51. Total Destroyed Evidence (Tablet)

No.	Evidence	Destroyed Evidence	Remark
1.	Extasy	243,583.00	Tablet
	Total	243,583.00	Tablet

Source: BNN Deputy of Eradication, March 2021

Table 3.52. Total Destroyed Evidence in Liquid Form

No.	Evidence	Destroyed Evidence	Remark
1.	Liquid Precursor	62,283.00	ML
	Total	62,283.00	ML

Source: BNN Deputy of Eradication, March 2021

Table 3.53. Total Destroyed Evidence (Herbs)

No.	Evidence	Destroyed Evidence	Remark
1.	Cannabis Seeds	56.56	Gram
2.	Cannabis	1,870,264.89	Gram
	Total	1,870,321.45	Gram

Source: BNN Deputy of Eradication, March 2021

4. Perkiraan Harga Narkoba

Table 3.54. Estimated Price of Cannabis, Shabu and Extasy in Indonesia

No.	Region	Price	Price per Gram (in Rupiah)					
NO.	Kegion	Cannabis	Shabu	tasyi				
1.	Aceh	3,000	900,000	300,000				
2.	North Sumatera	1,300	1,000,000	200,000				
3.	Riau Islands	4,500	1,100,000	475,000				
4.	Riau	2,750	1,200,000	185,000				
5.	West Sumatera	1,750	1,100,000	215,000				
6.	Jambi	3,500	1,300,000	300,000				
7.	Bengkulu	4,500	1,500,000	400,000				
8.	Bangka Belitung	4,000	1,400,000	350,000				
9.	South Sumatera	3,250	1,250,000	250,000				

N	Desian	Price Per Gram (in Rupiah)				
No.	Region	Cannabis	Shabu	Extasy		
10.	Lampung	2,500	1,100,000	175,000		
11.	Banten	6,500	1,350,000	400,000		
12.	DKI Jakarta	6,500	1,350,000	400,000		
13.	West Java	6,000	1,050,000	350,000		
14.	Central Java	4,500	1,350,000	400,000		
15.	DI Yogyakarta	2,500	1,100,000	175,000		
16.	East Java	4,500	1,450,000	417,500		
17.	Bali	4,250	1,650,000	550,000		
18.	West Nusa Tenggara	5,000	1,500,000	300,000		
19.	East Nusa Tenggara	6,500	1,850,000	1,250,000		
20.	West Kalimantan	6,000	550,000	225,000		
21.	Central Kalimantan		2,250,000	425,000		
22.	South Kalimantan	3,500	1,900,000	425,000		
23.	East Kalimantan	5,500	1,150,000	475,000		
24.	North Kalimantan	Nihil	1,150,000	350,000		
25.	Central Sulawesi	3,250	1,400,000	425,000		
26.	West Sulawesi	Nihil	1,450,000	Nihil		
27.	South Sulawesi	3,250	1,250,000	250,000		
28.	SOUTHEAST Sulawesi	6,000	1,600,000	375,000		
29.	North Sulawesi	1,000	3,150,000	850,000		
30.	Gorontalo	1,800	2,750,000	1,250,000		
Orth	North Maluku	1,000	2,750,000	500,000		
32.	Maluku	7,500	3,250,000	Nihil		
33.	West Papua	1,000	2,550,000	700,000		
34.	Papua	6,500	2,900,000	Nihil		

Source: BNN Deputy of Eradication BNN, March 2021

5. Results of Tested Evidence of Narcotics, Psychotropic Substances and Other Dangerous Substances by BNN in 2020

Table 3.55. Results of Laboratory Test on Narcotic Samples by National Narcotic Board in 2020

		Narco	otics	Psychot Substa		Precu	sors	NP	s	Negat	tive	
No.	Month	Raw Mate- rial	Uri- ne	Total								
1.	January	2,018	132	1	0	0	0	0	0	10	23	2,184
2.	February	2,245	160	0	0	0	0	13	0	8	32	2,458
3.	March	378	11	0	0	10	0	2	0	76	11	488
4.	April	1,210	142	0	0	0	0	0	0	11	30	1,393
5.	May	462	16	0	0	0	0	0	0	1	4	483
6.	June	1,083	123	0	0	0	0	6	0	19	44	1,275
7.	July	2,423	132	0	1	0	0	1	0	26	34	2,617
8.	August	1,446	132	1	0	0	0	8	0	70	37	1,694
9.	September	1,626	117	0	0	0	0	1	0	6	19	1,769
10.	October	1,393	113	2	0	0	0	191	2	11	26	1,738
11.	November	1,724	124	5	0	2	0	0	0	4	18	1,877
12.	December	919	46	4	0	1	0	0	0	16	2	988
	Total	16,927	1,248	13	1	13	0	222	2	258	280	18,964

Source: BNN Narcotics Laboratory Center, March 2021

6. Recommendations Issued by BNN for Non-Pharmaceutical Precursors

No.	Company	Application	Precursor	Import/Export
1.	PT. AIK Moh	SPI(Import)	Acetone	40 Ton
	Chemical Indonesia		Toluene	14.5 Ton
			MEK	5 Ton
			Hydrochloric Acid	16 Ton
2.	PT. Nabelin Indonesia	IT Application	IT Application	IT Application
3.	PT. Merck Chemical	SPI	Anhydride Acetate	1,000 Liter
	And Life Science		Acetone	30,000 Liter 250 Kg
			Antranilat Acid	5 Kg
			Dietil Ether	30,000 Liter
			MEK	500 Liter
				350 Kg
			Hydrochloric Acid	90,000 Liter
				300 Kg
				3,500 Ampul
			Fenilasetat Acid	100 Liter
				200 Kg
			Piperonal	350 Kg
			Piperidine	20 Liter
				351 Kg
			Potassium Permanganate	200 Liter
			U.S. S.	700 Kg
				300 Ampu
			Sulphuric Acid	75,000 Liter
				120 Kg
				900 Ampu
			Toluena	15,000 Liter
4.	PT. Prochem	SPI	Hydrocloric Acid	115,551 Kg
	Tritama		Acetone	26,510 Kg
			MEK	1,112 Kg
5.	PT. Rukun Persada Makmur	SPI	Potassium Permanganate	45,000 Kg
6.	PT. EDF	SPI	MEK	3,000 Liter
7.	PT. Smelting Indonesia	PEN	Sulphuric Acid	25,000 MT
8.	PT. Karunia Jasindo	SPI	Toluene	6,544 Liter
			Hydrochloric Acid	775 Liter
			Sulphuric Acid	775 Liter
			Methyl Ethyl Ketone	800 Liter
			Pseudoephedrine Hydrocloride	1,750 Liter
			Ephedrine Sulfate	2,500 Mg
			Acetone	1,200 Liter
			Acetic Anhydride	400 Liter
			Ethyl Ether Anhydrous/ Diethyl Ether	800 Liter
			Phenylpropanolamine Hydrochoride	1,000 Mg
9.	PT. Indochemical	SPI	Toluene	50,000 MT
	Citra Kimia		Acetone	10,000 MT
			MEK	21,000 MT
10.	PT. Indofa Utama Multicore	IT Extension	IT Extension	IT Extension
11.	PT. Rukun Persada Makmur	SPI	Heliotropine 99% MIN	500 Kg
12.	PT. Halim Sakti Pratama	SPI	Potassium Permanganate BP 2000	22.5 MT

Table 3.56. Total Recommendations issued by BNN for Nor	-Pharmaceutical Precursors
---	----------------------------

No.	Company	Application	Precursor	Import/Export
13.	PT. Nagase Impor Ekspor Indonesia	SPI	Hydrocloric Acid 36%	1,600 Kg
14.	PT. Sari Sarana	SPI	Toluene	6,000 MT
	Kimiatama		Acetone	300 MT
			MEK	2,000 MT
15.	PT. Sinar Berkat Abadi	IT Etension	IT Extension	IT Extension
16.	PT. PKG Lautan Indonesia	SPI	Toluene	6,000 Ton
			Acetone	2,000 Ton
			MEK	2,000 Ton
17.	PT. Smelting	SPE	Sulphuric Acid	13,000 MT
18.	PT. Sinar Berkat Anugrah	SPI	Potassium Permanganate	20,000 Kg
19.	PT. Smelting	PEN	Sulphuric Acid	13,000 MT
20.	PT. Indofa Utama Multicore	SPI	Toluene	500 Liter
			Acetone	500 Liter
			Sulphuric Acid	6,250 Liter
			Hydrocloric Acid	3,550 Liter
21.	PT. Udaya Anugerah Abadi	SPI	Toluene	8,000 MT
			Acetone	1,000 MT
			MEK	2,000 MT
22.	PT. Samchem	SPI	Toluene	5,000 MT
	Prasandha		Acetone	72 MT
			MEK	2,500 MT
23.	PT. Jatika Nusa	SPI	Potassium Permanganate BP 2000	85,000 Kg
			Piperonal	10,000 Kg
24.	PT. Aik Moh Chemicals Indonesia	SPI	Toluene	30 Ton
			Acetone	10 Ton
			МЕК	10 Ton
25.	PT. Mulya Adhi Paramitha	SPI	Toluene	25,000 MT
25.			Acetone	6,000 MT
			MEK	8,500 MT
26.	PT. Itochu Indonesia	SPI	Toluene	9,000 Ton
20.			Acetone	6,000 Ton
			MEK	5,400 Ton
27.	PT. Halim Sakti Pratama	IT Extension	IT Extension	IT Extension
28.	PT. Multiredjeki Kita	SPI	Toluene	8,000 Liter
20.			Acetone	8,000 Liter
			Ether	3,200 Liter
			Hydrocloric Acid	7,500 Liter
			Sulphuric Acid	7,500 Liter
29.	PT.Merck Chemicals and Life Sciences	IT Extension	IT Extension	IT Extension
30.	PT. Elang Kurniasakti	IT Extension	IT Extension	IT Extension
31.	PT. Printechnindo Raya Utama	Change of SIUP	Change of SIUP	Change of SIUP
32.	PT. Indhochemical Citra Kimia	SPI	Toluene	50,000 MT
			Acetone	10,000 MT
			MEK	21,000 MT
33.	PT. Makro Jaya	IT Extension	IT Extension	IT Extension
34.	PT. Karunia Jasindo	SPI	Toluene	4,000 Liter
			Hydrocloric Acid	2,575 Liter
			Sulfuric Acid	1,275 Liter
			Methyl Ethyl Ketone	800 Liter
			Pseudoephedrine Hydrochloric	1,75 Gram
			Ephedrine Sulfate	1 Gram
			Acetone	1,200 Liter
			Acetic Anhydride	400 Liter
			Ethyl Ether	4,800 Liter

No.	Company	Application	Precursor	Import/Export
35.	PT. Rukun Persada Makmur	SPI	Potassium Permanganate	6.,5 Ton
36.	PT. EDF System Integration	SPI	Methyl Ethyl Ketone	2,772 Liter
37.	PT. Purytek Tunggal Prima	SPI	Methyl Ethyl Ketone	30,000 Liter
38.	PT. PKG Lautan Indonesia	IT Extension	IT Extension	IT Extension
39.	PT. Aik Moh	SPI	Toluene	23 Ton
	Chemical Indonesia		Acetone	40 Ton
			Methyl Ethyl Ketone	13,5 Ton
40.	PT. Sari Sarana	SPI	Toluene	6,000 Ton
	Kimiatama		Acetone	300 Ton
			Methyl Ethyl Ketone	2,000 Ton
41.	PT. Fanindo Chiptronic	IT Extension	IT Extension	IT Extension
42.	PT. Merck	SPI	Asetat Anahidrida	1,000 Liter
	Chemicals and Life Sciences		Acetone	30,000 Liter
	Sciences		Asetat Anhidrida	1,000 Liter
			Methyl Ethyl Ketone	500 Liter
			Hydrocloric Acid	90,000 Liter
			Sulfuric Acid	75,000 Liter
			Toluena	15,000 Liter
			Kalium Permanganate	300 Liter
			Piperidine	20 Liter
43.	PT. Printechnindo Raya Utama	SPI	Methyl Ethyl Ketone	22,464 Liter
44.	PT. Prochem Tritama	Extension of IT	Extension of IT	Extension of IT
45.	PT. PKG Lautan	SPI	Toluene	6,000 Ton
	Indonesia		Acetone	2,000 Ton
			Methyl Ethyl Ketone	2,000 Ton
46.	PT.Nagase Impor- Ekspor Indonesia	SPI	Hydrocloric Acid	1,600 Kg
47.	PT. Rukun Persada Makmur	SPI	Heliotropine 99% MIN	1,000 Kg
48.	PT. Multi Eka Chemicalindo	IT Extension	IT Extension	IT Extension
49.	PT. Udaya Anugerah	SPI	Toluene	8,000 Ton
	Abadi		Acetone	1,000 Ton
			Methyl Ethyl Ketone	2,000 Ton
50.	PT. Fanindo Chiptronic	SPI	Toluene	160 Liter
51.	PT. Samchem	SPI	Toluene	5,000 Ton
	Prasandha		Acetone	72 Ton
			Methyl Ethyl Ketone	2,500 Ton

Source: BNN Deputy of Eradication, March 2021

Remarks :

- : Recommendation for Approval of Precursor Chemicals Importationr : Recommendation for Approval of Precursor Chemicals Exportation 1. SPI
- 2. SPE
- 3. PEN : Pre Eksport Notification
- 4. IT Appointment : Recommendation for Appointment as Registered Improter of Non-Pharmaceutical Precursors

5. IT Appointment Extension

: Recommendation for Extension as Registered Importer of Non-Pharmaceutical Precursos

NEW PSYCHOACTIVE SUBSTANCES

Talel 4.1. List of NPS and their Derivatives Circulating in Indonesia

No.	Name of Chemical Substance (Lupac)	Effect	General Name	Type of Substance
Regula	ated and put in the Attachment of Ministe	r of Health Regulation No	. 4 and No. 2 of the	year 2020
1.	2-methylamino-1-(3,4- methylenedioxyphenyl)propan-1-one	Stimulant, haluci- nogen, insomnia and sympathomimetic	Methylone (MDMC)	Derivative Cathinone
2.	(RS)-2-methylamino-1-(4- methylpenhyl)propan-1-one	Stimulant, haluci- nongen, insomnia and sympathomimetic	Mephedrone (4- MMC)	Derivative of Cathinone
3.	(±)-1-phenyl-2-(methylamino)pentan- 1-one	Stimulant, haluci- nogen, insomnia and sympathomimetic	Pentedrone	Derivative of Cathinone
4.	(RS)-2-ethylamino-1-(4- methylphenyl)propan-1-one	Stimulant, haluci- nogen, insomnia and sympathomimetic	4-MEC	Derivative of Cathinone
5.	(RS)-1-(benzo[d][1,3]dioxol-5-yl)-2- (pyrrolidin-1-yl)pentan-1-one	Stimulant, haluci- nogen, insomnia and sympathomimetic	MDPV	Derivative of Cathinone
6.	(RS)-2-ethylamino-1-phenyl-propan-1- one	Stimulant, haluci- nogen, insomnia and sympathomimetic	Ethcathinone (N- ethylcathinone)	Derivative of Cathinone
7.	(RS)-1-(4-methylphenyl)-2-(1- pyrrolidinyl)-1-hexanone	Stimulant, haluci- nogen, insomnia and sympathomimetic	МРНР	Derivative of Cathinone
8.	(1-pentyl-1H-indol-3-yl)-1- naphthalenyl-methanone	Halucinogen, effect from cannabinoid and toxic	JWH-018	Synthetic Cannabinoid
9.	(1-(5-fluoropentyl)-1H-indol-3- yl)2,2,3,3-tetramethylcyclopropyl)- methanone	Halucinogen, effect from cannabinoid and toxic	XLR-11	Synthetic Cannabinoid
10.	N,N-2-dimethyl-1-phenylpropan-2- amine	Stimulant, empathogenic	DMA (Dimethyl- amphetamine)	Derivative of Phenethylamine
11.	5-(2-aminopropyl)benzofuran	Stimulant, empathogenic	5-APB	Derivative of Phenethylamine
12.	6-(2-aminopropyl)benzofuran	Stimulant, empathogenic	6-APB	Derivative of Phenethylamine
13.	1-(4-methoxyphenyl)-N-methyl- propan-2-amine	Stimulant, empathogenic	PMMA	Derivative of Phenethylamine
14.	2-(4-Bromo-2,5- dimethoxyphenyl)ethanamine	Stimulant, empathogenic	2С-В	Derivative of Phenethylamine
15.	1-(4-chloro-2,5-dimethoxy- phenyl)propan-2-amine	Stimulant, empathogenic	DOC	Derivative of Phenethylamine
16.	2-(4-lodo-2,5-dimethoxyphenyl)-N-[(2- methoxypehyl)methyl]ethanamine	Stimulant, empathogenic	25I-NBOMe	Derivative of Phenethylamine
17.	2-(4-Bromo-2,5-dimethoxyphenyl)-N- [(2-methoxypehyl)methyl]ethanamine	Stimulant, empathogenic	25B-NBOMe	Derivative of Phenethylamine
18.	2-(4-Chloro-2,5-dimethoxyphenyl)-N- [(2-methoxypehyl)methyl]ethanamine	Stimulant, empathogenic	25C-NBOMe	Derivative of Phenethylamine
19.	Catha edulis mengandung cathinone dan cathine	Stimulant, halucinogen, insomnia and sympathomimetic	Khat Plant contains Cathinone and Cathine	Cathinone and cathine
20.	5-fluoro AKB48	Halucinogen, effect from cannabinoid and toxic	5-fluoro AKB 48	Synthetic Cannabinoid
21.	MAM 2201	Halucinogen, effect ofcannabinoid and toxic	MAM 2201	Synthetic Cannabinoid
22.	1-benzofuran-4-yl-propan-2-amine	Stimulant, empathogenic	4 APB	Derivative of Phenethylamine
23.	1-Benzylpiperazine	Euphoria, increase of heart rate, dilatation pupil & toxic	BZP	Derivative of Piperazine

No.	Name of Chemical Substance (Lupac)	Effect	General Name	Type of Substance
24.	1-(3-Chlorophenyl)piperazine	Euphoria, increase of heart rate, dilatation of pupil & toxic	mCPP	Derivative of Piperazine
25.	1-(3-Trifluoromethylphenyl)piperazine	Euphoria, increase of heart rate, dilatation of pupil, and Toxic	TFMPP	Derivative of Piperazine
26.	2-(1H-indol-3-yl)-1-methyl-ethylamine	Euphoria, empathy, psychedelic, stimulant, and anxiety	α-MT	Derivative of Tryptamine
27.	3,4-Methylenedioxy-N-ethylchatinone	Stimulant, haluci- nogen, insomnia and sympathomimetic	Ethylone (bk- MDEA, MDEC)	Derivative of Cathinone
28.	4-methyl buphedrone	Stimulant, haluci- nogen, insomnia and sympathomimetic	Buphedrone	Derivative of Cathinone
29.	5-methoxy N,N- methylisopropyltryptamine	Euphoria, empathy, psychedelic, stimulant, and anxiety	5-MeO-MiPT	Derivative of Tryptamine
30.	(1-(4-fluorobenzyl)-1H-indol-3-yl) (2,2,3,3-tetramethylcyclopropyl) methanone	Halucinogen, effect of cannabinoid and toxic	FUB-144	Synthetic Cannabinoid
31.	N-[(1S)-1-(aminocarbonyl)-2- methylpropyl)]-1-(cyclohexylmethyl)- 1H-indazole-3-carboxamide	Halucinogen, effect of cannabinoid and toxic	AB-CHMINACA	Synthetic Cannabinoid
32.	N-[(1S)-1-(aminocarbonyl)-2- methylpropyl]-1-[(4- fluorophenyl)methyl]-1H-indazole-3- carboxamide	Halucinogen, effect of cannabinoid and toxic	AB-FUBINACA	Synthetic Cannabinoid
33.	Naphthalen-1-yl-(-4- pentyloxynaphthalen-1-yl) methanone	Halucinogen, effect of cannabinoid and toxic	CB 13	Synthetic Cannabinoid
34.	1-(4-Chlorophenyl)-2- (methylamino)propan-1-one	Stimulant, haluci- nogen, insomnia and sympathomimetic	4-chloro metchatinone	Derivative of Cathinone
35.	Methyl 2-({1-[(4-fluorophenyl)methyl]- 1H-indazole-3-carbonyl}amino)-3- methylbutanoate	Halucinogen, effect of cannabinoid and toxic	FUB-AMB	Synthetic Cannabinoid
36.	N-(1-amino-3-methyl-1-oxobutan-2-yl)- 1-pentyl-1H-indazole-3-carboxamide	Halucinogen, effect of cannabinoid and toxic	AB-PINACA	Synthetic Cannabinoid
37.	[1-(5-fluoropentyl)-1H-indazol-3- yl](naphthalen-1-yl)methanone	Halucinogen, effect of cannabinoid and toxic	THJ-2201	Synthetic Cannabinoid
38.	1-naphthalenyl(1-pentyl-1H-indazol-3- yl)-methanone	Halucinogen, efek cannabinoid dan toxic	THJ-018	Synthetic Cannabinoid
39.	N-(1-Amino-3,3-dimethyl-1-oxobutan- 2-yl)-1-(4-fluorobenzyl)-1H-indazole-3- carboxamide	Halucinogen, effect of cannabinoid and toxic	ADB-FUBINACA	Synthetic Cannabinoid
40.	N-(1-amino-3,3-dimethyl-1-oxobutan- 2-yl)-1-(cyclohexylmethyl)-1H-indazole- 3-carboxamide	Halucinogen, effect of cannabinoid and toxic	ADB-CHMINACA	Synthetic Cannabinoid
41.	Methyl 2-{[1-(cyclohexylmethyl)-1H- indol-3-yl]formamido}-3,3- dimethylbutanoate	Halucinogen, effect of cannabinoid and toxic	MDMB-CHMICA	Synthetic Cannabinoid
42.	Methyl (S)-2-[1-(5-fluoropentyl)-1H- indazole-3-carboxamido]-3,3- dimethylbutanoate	Halucinogen, effect of cannabinoid and toxic	5 - Fluoro ADB	Synthetic Cannabinoid
43.	(RS)2-(3-methoxyphenyl)-2- (ethylamino)cyclohexanone	Stimulatn, haluci- nogen, insomnia and sympathomimetic	Methoxetamin	Derivative of Ketamin
44.	(±)-1-(4-methylphenyl)-2- (benzylamino)propan-1-one	Stimulant, haluci- nogen, insomnia and sympathomimetic	Benzedron	Derivative of Cathinone
45.	3-Methoxy-2-(methylamino)-1-(4- methylphenyl)propan-1-one	Stimulant, haluci- nogen, insomnia and sympathomimetic	MEXEDRON	Derivative of Cathinone

No.	Name of Chemical Substance (Lupac)	Effect	General Name	Type of Substance
46.	1-(1,3-benzodioxol-5-yl)-2- (methylamino)pentan-1-one	Stimulant, haluci- nogen, insomnia and sympathomimetic	PENTYLONE	Derivative of Cathinone
47.	1-(2H-1,3-benzodioxol-5-yl)-2- (ethylamino)pentan-1-one	Stimulant, haluci- nogen, insomnia and sympathomimetic	N-ETHYLPENTY- LONE	Derivative of Cathinone
48.	(1-Butyl-1H-indol-3-yl)(naphthalen-1- yl)methanone	Halucinogen, effect of cannabinoid and toxic	JWH-073	Synthetic Cannabinoid
49.	(4-methylnaphthalen-1-yl)(1-pentyl- 1H-indol-3-yl)methanone	Halucinogen, effect of cannabinoid and toxic	JWH-122	Synthetic Cannabinoid
50.	2-(4-iodo-2,5- dimethoxyphenyl)ethanamine	Stimulant, empathogenic	2C-I	Derivative of Phenethylamine
51.	1-(4-chlorophenyl)-2- (ethylamino)propan-1-one	Stimulant, haluci- nogen, insomnia and sympathomimetic	4-Chloro- ethcathinone	Derivative of Cathinone
52.	N-(Adamantan-1-il)-1-(5-kloropentil)- 1H-Indazol-3-karboksamida	Halucinogen, effect of cannabinoid and toxic	5-Chloro AKB 48	Synthetic Cannabinoid
53.	methylN-{[1-(5-fluoropentyl)-1H- indazol-3-yl]carbonyl}valinate	Halucinogen, efek cannabinoid dan toxic	5-Fluoro-AMB	Synthetic Cannabinoid
54.	Naphthalen-1-yl 1-(5-fluoropentyl)-1H- indole-3-carboxylate	Halucinogen, effect of cannabinoid and toxic	SDB-005	Synthetic Cannabinoid
55.	N-(1-amino-3,3-dimethyl-1-oxobutan- 2-yl)-1-(5-fluoropentyl)-1H-indole-3- carboxamide	Halucinogen, effect of cannabinoid and toxic	5-Fluoro-ADBICA	Synthetic Cannabinoid
56.	ethyl (1-(4-fluorobenzyl)-1H-indazole- 3-carbonyl)valinate	Halucinogen, effect of cannabinoid and toxic	EMB-Fubinaca	Synthetic Cannabinoid
57.	N-ethyl-1-(4-methoxyphenyl)propan-2- amine	Stimulant, empathogenic	PMEA	Derivative of Phenetylamine
58.	Methyl N-[1-(cyclohexylmethyl)-1H- indole-3-carbonyl]valinate	Stimulant, empathogenic	MMB-CHMICA	Derivative of Phenetylamine
59.	2-(4-Chloro-2,5- dimethoxyphenyl)ethanamine	Stimulant, empathogenic	2C-C	Derivative of Phenetylamine
60.	2-(2,5-dimethoxyphenyl)ethanamine	Stimulant, empathogenic	2С-Н	Derivative of Phenetylamine
61.	Mimosa Tenuiflora	Halucinogen, efek cannabinoid dan toxic	Mengandung DMT	Plant Based Substance
62.	Ayahuasca (Banisteriopsis Caapi dan Psychotria viridis)	Halucinogen, effect ofcannabinoid and toxic	Mengandung DMT	Plant Based Substance
63.	1-(4-chlorophenyl)-2-(pyrrolidin-1- yl)pentan-1-one	Stimulant, haluci- nogen, insomnia and Sympathomimetic	4-Chloro-Alpha- PVP	Derivative of Cathinone
64.	α-ethylaminocaprophenone, N- ethylnorhexedrone, hexen and NEH	Stimulant, haluci- nogen, insomnia and sympathomimetic	N- Ethylhexedrone	Derivative of Cathinone
65.	Naphthalen-1-yl 1-[(4- fluorophenyl)methyl]-1H-indole-3- carboxylate	Halusinogen, effect of cannabinoid and toxic	FDU-PB-22	Synthetic Cannabinoid
66.	1-[1-(2-methoxyphenyl)-2- phenylethyl]piperidine	Stimulant, haluci- nongen, insomnia and sympathomimetic	Methoxpheni- dine	Pencyclidine type substances
67.	1-(1,3-Benzodioxol-5-yl)-2- (ethylamino)butan-1-one	Stimulant, haluci- nongen, insomnia and sympathomimetic	Eutylone	Derivative of Cathinone
68.	1-(2H-1,3-benzodioxol-5-yl)-2- (dimethylamino)butan-1-one	Stimulant, haluci- nogen, insomnia and sympathomimetic	bk-DMBDB / Dibutylone	Derivative of Cathinone
69.	1-(1,3-benzodioxol-5-yl)-2- (benzylamino)propan-1-one	Stimulant, haluci- nogen, insomnia and sympathomimetic	3,4-Methyle- nedioxy-N- benzylcathinone	Synthetic Cathinone
70.	Methyl 2-[[1-5-Fluoropentyl) indole-3- carbonyl] amino]-3,3- dimethyl- butanoate	Halusinogen, effect of cannabinoid and toxic	5-Fluoro-MDMB- PICA	Synthetic Cannabinoid

No.	Name of Chemical Substance (Lupac)	Effect	General Name	Type of Substance
71.	1-(4-cyanobutyl)-N-(1-methyl-1- phenylethyl)-1H-indazole-3- carboxamide	Halucinogen, effect of cannabinoid and toxic	4-cyano CUMYL- BUTINACA	Synthetic Cannabinoid
72.	Methyl (2S)-2-{[1-(4- fluorobutyl)-1H- indazole-3- carbonyl]amino}-3,3- dimethylbutanoate)	Halucinogen, effect of cannabinoid dandtoxic	4-Fluoro-MDMB- BINACA	Synthetic Cannabinoid
73.	methyl (S)-3,3-dimethyl-2-(1-(pent-4- en-1-yl)-1H-indazole-3- carboxamido)butanoate	Halucinogen, effect of cannabinoid and toxic	MDMB-4en- PINACA	Synthetic Cannabinoid
74.	2-(2-Fluorophenyl)-2- (methylamino)cyclohexan-1-one	Disosiatifve Effect (halusinogen)	2-Fluoro- deschloroketami ne	Ketamine & PCP- type substances
75.	1-(4-fluorophenyl)-2- (methylamino)pentan-1-one, monohydrochloride	Halucinogen, effect of cannabinoid dan toxic	4-Fluoro- Pentedrone	Synthetic Cannabinoid
Not Ye	t Regulated in the Attachement of Ministr	y of Health RI Regulation		
76.	Mitragyna speciosa mengandung mitragynine dan speciogynine	Halucinogen, effect of cannabinoid and toxic	Kratom contains mitragynine and speciogynine	Pland-based, plant- based powder
77.	1-phenyl-2-(propylamino)-1-pentanone	Stimulant, haluci- nogen, insomnia and sympathomimetic	Alpha- Prophylaminope ntiophenone	Derivative of Cathinone
78.	2-(2-chlorophenyl)2- (methylamino)cyclohexan-1-one	Stimulant, haluci- nogen, insomnia dan sympathomimetic	Ketamin	Ketamin
79.	methyl (S)-2-(1-(4-fluorobutyl)-1H- indole-3-carboxamido)-3,3- dimethylbutanoate	Halucinogen, effect of cannabinoid and toxic	4-Fluoro-MDMB- BUTICA/4- Fluoro-MDMB- BICA	Synthetic Cannabinoid
80.	ethyl (1-(5-fluoropentyl)-1H-indole-3- carbonyl)-L-valinate	Halucinogen, effect of cannabinoid and toxic	5-Fluoro-EMB- PICA	Synthetic Cannabinoid
81.	methyl (S)-2-(1-(4-fluorobutyl)-1H- indazole-3-carboxamido)-3,3- dimethylbutanoate	Halucinogen, effect of cannabinoid dan toxic	4-Fluoro- ABUTINACA/ N- (4-Fluorobutyl) APINACA	Synthetic Cannabinoid
82.	ethyl (S)-2-(1-(5-fluoropentyl)-1H- indole-3-carboxamido)-3,3- dimethylbutanoate	Halucinogen, effect of cannabinoid and toxic	5-Fluoro-EDMB- PICA	Synthetic Cannabinoid
83.	1-(2,5-Dimethoxy-4-ethylphenyl)-2- aminoethane	Stimulant, empathogenic	2-CE	Derivative of Phenetylamine

Source: BNN Narotics Laboratory Center, March 2021

Tabel 4.2. Total NPS in Circulat	ion i	n Ind	onesia.
----------------------------------	-------	-------	---------

No.	Type of NPS	Total			
1.	Synthetic Cannabinoid	33			
2.	Derivative of Cathinone	20			
3.	Derivative of Phenethylamine	16			
4.	Derivative of Piperazine	3			
5.	Derivative of Tryptamine	2			
6.	Plant Based Substance	2			
7.	Cathinone and Cathine	1			
8.	Turunan Ketamin	1			
10.	Pencyclidine Type Substances	1			
11.	Synthetic Cathinone	1			
12.	Ketamine & PCP- Type Substances	1			
13.	Ketamin	1			
14.	Plant-based, plant-based powder	1			
	Total 83				

Source: BNN Narcotics Laboratory Center, March 2021

BNN DATA OF SEMESTER | 2021

1. Data on Supply Reduction

a. Data on Drug Crimes Cases by National Police and BNN Semester I 2021

Table 5.1. Distribution Drugs Crimes Cases by National Police and BNN by Region

NT-ST	Desting	Total	Cases	Tetel
No.	Region	Polri	BNN	Total
1.	North Sumatera	3,568	29	3,597
2.	East Java	3,265	28	3,293
3.	DKI Jakarta	1,840	13	1,853
4.	Lampung	1,060	5	1,065
5.	South Sumatera	1,039	14	1,053
6.	West Java	1,354	29	1,383
7.	Central Java	1,078	11	1,089
8.	South Sulawesi	986	12	998
9.	Riau	926	16	942
10.	South Kalimantan	790	27	817
11.	Aceh	716	14	730
12.	East Kalimantan	682	20	702
13.	West Sumatera	597	14	611
14.	West Kalimantan	476	4	480
15.	Bali	427	24	451
16.	Jambi	402	24	426
17.	Banten	416	5	421
18.	Central Sulawesi	380	27	407
19.	Central Kalimantan	376	4	380
20.	DI Yogyakarta	345	16	361
21.	Southeast Sulawesi	280	10	290
22.	West Nusa Tenggara	277	5	282
23.	Bangka Belitung	236	7	243
24.	Riau Islands	181	13	194
25.	Bengkulu	178	11	189
26.	West Sulawesi	146	13	159
27.	North Kalimantan	154	5	159
28.	Papua	141	9	150
29.	North Sulawesi	118	4	122
30.	Maluku	110	6	116
31.	Maluku Utara	86	4	90
32.	Gorontalo	84	3	87
33.	National Polie/BNN	48	33	81
34.	West Papua	53	4	57
35.	East Nusa Tenggara	14	1	15
	Total	22,829	464	23,293

		Total Suspect		
No.	Region	National Police	BNN	Total
1.	North Sumatera	4,620	40	4,660
2.	East Java	3,934	29	3,963
3.	DKI Jakarta	2,165	15	2,180
4.	West Java	1,645	32	1,677
5.	South Sulawesi	1,495	19	1,514
6.	Lampung	1,441	12	1,453
7.	Riau	1,360	15	1,375
8.	South Sumatera	1,351	21	1,372
9.	Central Java	1,350	14	1,364
10.	South Kalimantan	1,037	38	1,075
11.	Aceh	1,010	26	1,036
12.	East Kalimantan	829	22	851
13.	West Sumatera	826	13	839
14.	Jambi	584	39	623
15.	West Kalimantan	595	15	610
16.	Bali	535	33	568
17.	Banten	547	4	551
18.	Central Sulawesi	469	41	510
19.	Central Kalimantan	447	11	458
20.	DI Yogyakarta	387	20	407
21.	West Nusa Tenggara	373	9	382
22.	Southeast Sulawesi	329	15	344
23.	West Sulawesi	277	29	306
24.	Bangka Belitung	286	11	297
25.	Riau Islands	270	22	292
26.	North Kalimantan	231	9	240
27.	Bengkulu	206	19	225
28.	National Police/BNN	103	79	182
29.	Papua	170	9	179
30.	North Sulawesi	137	7	144
31.	Maluku	122	10	132
32.	North Maluku	114	9	123
33.	Gorontalo	99	3	102
34.	West Papua	55	6	61
35.	Esat Nusa Tenggara	19	1	20
	Total	29,418	697	30,115

Table 5.2.	Distribution	Drugs	Crimes	Suspect	by	National	Police	and	BNN	by
	Region									

		Total		
No.	Drugs Classification	National Police	BNN	Total
1.	Narcotics	20,784	447	21,231
	a. Cannabis	1,590	47	1.637
	b. Heroine	5	0	5
	c. Hashish	0	0	0
	d. Cocaine	3	0	3
	e. PCC	0	0	0
	f. Ecstasy	377	4	381
	g. Sabu	18,580	306	18,886
	h. Gorilla Tobacco	227	32	259
	i. Amfetamina	0	58	58
	j. Mushroom	2	0	2
2.	Psychotropic Substances	1,051	0	1,051
	a. List G	758	0	758
	b. Group III	73	0	73
	c. Group IV	220	0	220
3.	Hazardous Material	201	1	202
	a. Alcohol	192	0	192
	b. Traditional Herbal Medicine	5	0	5
	c. Cosmetics	4	0	4
4.	New Psychoactive Substances	211	4	215
	a. Synthetic Cannabinoid	209	0	209
	b. Synthetic Cathinone	0	0	0
	c. Piperrazine	0	0	0
	d. Ketamine	2	0	2
	e. Plant Powder	0	2	2
	f. Phenethylamines	0	0	0
	g. Triptamine Drivatives	0	2	2
5.	Drugs	582	9	591
	a. Potent Drug	424	0	424
	b. Limited Over the Counter Drugs	158	0	158
	c. Free Medicine	0	0	0
6.	Money Laundering	0	3	3
	Total	22,829	464	23,293

Table 5.3. Number of Cases of Drug Crimes by National Police and BNN Based on Drugs Classification

Table 5.4.Number of Suspects of Drug Crimes by National Police and BNN Based on
Drugs Classification

		Total S	uspect	
No.	Drugs Classification	National Police	BNN	Total Cases
1.	Narcotics	26,906	674	27,580
	a. Cannabis	1,923	65	1,988
	b. Heroine	5	0	5
	c. Hashish	0	0	0
	d. Cocaine	5	0	5
	e. PCC	0	0	0
	f. Ecstasy	527	5	532
	g. Sabu	24,146	494	24,640
	h. Gorilla Tobacco	298	38	336
	i. Amfetamina	0	72	72
	j. Mushroom	2	0	2
2.	Psychotropic Substances	1,357	0	1,357
	a. List G	1,014	0	1,014
	b. Group III	94	0	94
	c. Group IV	249	0	249
3.	Hazardous Material	212	3	215
	a. Alcohol	200	0	200
	b. Traditional Herbal Medicine	6	0	6
	c. Cosmetics	6	0	6
4.	New Psychoactive Substances	269	6	275
	a. Synthetic Cannabinoid	265	0	265
	b. Synthetic Cathinone	0	0	0
	c. Piperrazine	0	0	0
	d. Ketamine	4	0	4
	e. Plant Powder	0	4	4
	f. Phenethylamines	0	0	0
	g. Triptamine Drivatives	0	2	2
5.	Drugs	674	11	685
	a. Potent Drug	494	0	494
	b. Limited Over the Counter Drugs	180	0	180
	c. Free Medicine	0	0	0
6.	Money Laundering	0	3	3
	Total	29,418	697	30,115

		Total E		
No.	Evidence	National Police	BNN	Total
1.	Narcotics			
	a. Cannabis (Gram)	3,005,622.00	952,080.61	3,957,702.61
	b. Heroine (Gram)	164.00	0	164.00
	c. Hashish (Gram)	977.00	0	977.00
	d. Cocaine (Gram)	1,157.00	0	1,157.00
	e. PCC (Tablet)	0	0	0
	f. Ecstasy (Tablet)	294,108.00	173,571.00	467,679.00
	g. Sabu (Gram)	4,095,299.00	7,652,937.71	11,748,236.71
	h. Gorilla Tobacco (Gram)	235,805.00	340.30	236,145.30
	i. Amfetamina (Gram)	0	2,379.39	2,379.39
	j. Mushroom (Gram)	3.00	0	3.00
2.	Psychotropic Substances			
	a. List G (Tablet)	1,889,677.00	2,022.00	1,891,699.00
	b. Group III (Tablet)	116,252.00	0	116,252.00
	c. Group IV (Tablet)	23,104.00	0	23,104.00
3.	Hazardous Material			
	a. Alcohol (Botol)	83,416.00	0	83,416.00
	b. Traditional Herbal	7 159 00	0	7 159 00
	Medicine (Sachet)	7,158.00	0	7,158.00
	c. Cosmetics (Box)	20,012.00	0	20,012.00
4.	New Psychoactive Substances			
	a. Synthetic Cannabin (Gram)	41,475.00	0	41,475.00
	 b. Synthetic Cathinone (Gram) 	0	0	0
	c. Piperrazine (Gram)	0	0	0
	d. Ketamine (Gram)	2,849.00	0	2,849.00
	e. Plant Powder	0	0	0
	f. Phenethylamines	0	0	0
	g. Triptamine Drivatives	0		0
5.	Drugs (Butir)	2,004.00		2,004.00
	a. Potent Drug (Tablet)	478,367.00	0	478,367.00
	b. Limited Over the Counter Drugs	162,252,00	0	162,252.00
	c. Free Medicine	0	0	0

Table 5.5. Number of Evidence of Drug Crimes by National Police and BNN Based on Drugs Classification

b. Data on Detainees and Convicts of Drug Cases from the Directorate General of Corrections at the Ministry of Law and Human Rights of the Republic of Indonesia by Region in Semester I 2021

Nie	Destan	Total			
No.	Region	Detainees	Convicts		
1.	Aceh	1,001	408		
2.	Bali	232	173		
3.	Banten	800	655		
4.	Bengkulu	145	144		
5.	D. I. Yogyakarta	217	38		
6.	DKI Jakarta	1,327	775		
7.	Gorontalo	46	6		
8.	Jambi	527	189		
9.	West Java	1,705	639		
10.	Central Java	833	687		
11.	East Jawa	2,873	2,002		
12.	West Kalimantan	465	244		
13.	South Kalimantan	811	715		
14.	Central Kalimantan	343	183		
15.	East Kalimantan	840	628		
16.	Bangka Belitung	219	82		
17.	Riau Islands	278	308		
18.	Lampung	900	840		
19.	Maluku	116	30		
20.	North Maluku	7	58		
21.	West Nusa Tenggara	238	40		
22.	East Nusa Tenggara	22	2		
23.	Papua	108	33		
24.	West Papua	60	24		
25.	Riau	1,256	583		
26.	West Sulawesi	157	46		
27.	South Sulawesi	1,262	561		
28.	Central Sulawesi	194	109		
29.	Southeast Sulawesi	183	148		
30.	North Sulawesi	46	28		
31.	West Sumatera	620	483		
32.	South Sumatera	967	485		
33.	North Sumatera	4,010	2,555		
	Total	22,808	13,901		

Table 5.6. Distribution of Detainees and Convicts in Drug Cases by Region

Source: Directorate General of Corrections, Ministry of Law and Human Rights, July 2021

2. Data on Demand Reduction

a. Data on Prevention for Semester I 2021

Table 5.7. Distribution of Advocacy Activities at BNN by Region

No.	Basian	Total			
NO.	Region	Activity	Participant		
1.	North Sumatera	989	250,882		
2.	Bangka Belitung	121	327,051		
3.	Bali	1,262	177,914		
4.	Aceh	264	58,929		
5.	DKI Jakarta	118	48,070		
6.	East Java	413	36,945		
7.	Central Sulawesi	142	32,409		
8.	West Java	342	28,894		
9.	South Sumatera	166	19,373		
10.	West Kalimantan	138	14,226		
11.	Gorontalo	52	11,161		
12.	East Kalimantan	50	10,747		
13.	Banten	147	10,219		
14.	Bengkulu	77	9,856		
15.	Central Java	156	9,827		
16.	Riau	175	8,780		
17.	Lampung	100	8,207		
18.	South Kalimantan	112	7,923		
19.	DI Yogyakarta	464	7,867		
20.	North Sulawesi	98	7,632		
21.	West Nusa Tenggara	193	6,073		
22.	Southeast Sulawesi	129	5,057		
23.	South Sulawesi	111	4,889		
24.	Jambi	61	3,893		
25.	Riau Islands	146	3,590		
26.	Рариа	49	2,793		
27.	North Maluku	57	2,392		
28.	North Kalimantan	219	1,787		
29.	East Nusa Tenggara	27	1,083		
30.	Central Kalimantan	7	970		
31.	West Papua	10	491		
32.	Maluku	11	314		
33.	BNN	12	281		
34.	West Sumatera	12	252		
35.	West Sulawesi	6	235		
	Total	6,436	1,12,.012		
	· Drug Information System (SIN) July 2021				

b. Data on Community Empowerment Semester I 2021

Table 5.8. Distribution of Activist Training Activities at BNN by Region

Activity Participant 1. DKI Jakarta 2 1,5: 2. East Java 30 88 3. Aceh 28 44 4. South Kalimantan 19 44 5. Riau Islands 12 11 6. North Sumatera 10 220 7. Central Java 7 11 8. BNN 5 110 9. West Papua 44 11 10. North Sulawesi 7 11 11. West Ralimantan 6 11 12. West Java 5 11 13. Bangka Belitung 4 11 14. Southeast Sulawesi 5 11 15. Central Kalimantan 8 11 16. Central Kalimantan 8 11 17. Gorontalo 6 11 18. North Maluku 5 9 <	No.	Region	Total			
2. East Java 30 88 3. Aceh 28 44 4. South Kalimantan 19 44 5. Riau Islands 12 10 6. North Sumatera 10 22 7. Central Java 7 11 8. BNN 5 10 9. West Papua 4 11 10. North Sulawesi 7 11 11. West Kalimantan 6 11 12. West Java 5 11 13. Bangka Belitung 4 11 14. Southeast Sulawesi 5 11 15. Central Kalimantan 8 10 16. Central Kalimantan 8 10 17. Gorontalo 6 10 18. North Maluku 5 9 19. Lampung 5 9 20. DI Yogyakarta 8 2 21. Bali 2 2 22.	NO.	Region	Activity	Participant		
3. Aceh 28 44 4. South Kalimantan 19 44 5. Riau Islands 12 19 6. North Sumatera 10 20 7. Central Java 7 11 8. BNN 5 10 9. West Papua 4 11 10. North Sulawesi 7 11 11. West Papua 4 11 10. North Sulawesi 7 11 11. West Kalimantan 6 11 12. West Java 5 11 13. Bangka Belitung 4 11 14. Southeast Sulawesi 5 11 15. Central Kalimantan 8 10 16. Central Kalimantan 8 10 17. Gorontalo 6 10 18. North Maluku 5 9 19. Lampung 5 9 20. DI Yogyakarta 8 9 <t< td=""><td>1.</td><td>DKI Jakarta</td><td>2</td><td>1,515</td></t<>	1.	DKI Jakarta	2	1,515		
4. South Kalimantan 19 44 5. Riau Islands 12 19 6. North Sumatera 10 20 7. Central Java 7 11 8. BNN 5 10 9. West Papua 4 11 10. North Sulawesi 7 13 11. West Kalimantan 6 11 12. West Kalimantan 6 11 13. Bangka Belitung 4 11 14. Southeast Sulawesi 5 11 15. Central Sulawesi 4 11 16. Central Kalimantan 8 10 17. Gorontalo 6 10 18. North Maluku 5 9 19. Lampung 5 9 20. DI Yogyakarta 8 6 21. Bali 2 6 22. West Nusa Tenggara 2 6 23. Papua 3 6 <t< td=""><td>2.</td><td>East Java</td><td>30</td><td>864</td></t<>	2.	East Java	30	864		
5. Riau Islands 12 19 6. North Sumatera 10 20 7. Central Java 7 11 8. BNN 5 16 9. West Papua 4 19 10. North Sulawesi 7 11 11. West Papua 4 11 10. North Sulawesi 7 11 11. West Kalimantan 6 11 12. West Java 5 11 13. Bangka Belitung 4 11 14. Southeast Sulawesi 5 11 15. Central Sulawesi 4 11 16. Central Kalimantan 8 10 17. Gorontalo 6 10 18. North Maluku 5 9 19. Lampung 5 9 20. DI Yogyakarta 8 6 21. Bali 2 6 22. West Nusa Tenggara 2 6	3.	Aceh	28	490		
6. North Sumatera 10 20 7. Central Java 7 11 8. BNN 5 11 9. West Papua 4 11 10. North Sulawesi 7 11 11. West Papua 4 11 12. West Kalimantan 6 11 13. Bangka Belitung 4 11 14. Southeast Sulawesi 5 11 15. Central Sulawesi 4 11 16. Central Kalimantan 8 10 17. Gorontalo 6 10 18. North Maluku 5 9 19. Lampung 5 9 20. DI Yogyakarta 8 6 21. Bali 2 6 22. West Nusa Tenggara 2 6 23. Papua 3 6 24. South Sumatera 5 9 25. Banten 8 9 26.	4.	South Kalimantan	19	427		
7. Central Java 7 11 8. BNN 5 16 9. West Papua 4 11 10. North Sulawesi 7 13 11. West Kalimantan 6 17 12. West Kalimantan 6 17 13. Bangka Belitung 4 11 14. Southeast Sulawesi 5 11 15. Central Sulawesi 4 11 16. Central Kalimantan 8 10 17. Gorontalo 6 10 18. North Maluku 5 5 19. Lampung 5 5 20. DI Yogyakarta 8 6 21. Bali 2 6 22. West Nusa Tenggara 2 6 23. Papua 3 6 24. South Sumatera 5 6 25. Banten 8 5 26. East Kalimantan 2 5 27.	5.	Riau Islands	12	191		
8. BNN 5 16 9. West Papua 4 11 10. North Sulawesi 7 11 11. West Kalimantan 6 11 12. West Java 5 11 13. Bangka Belitung 4 11 14. Southeast Sulawesi 5 11 15. Central Sulawesi 4 11 16. Central Kalimantan 8 10 17. Gorontalo 6 10 18. North Maluku 5 5 19. Lampung 5 5 20. DI Yogyakarta 8 6 21. Bali 2 6 22. West Nusa Tenggara 2 6 23. Papua 3 6 24. South Sumatera 5 6 25. Banten 8 5 26. East Kalimantan 2 5 27. North Kalimantan 3 5 28.	6.	North Sumatera	10	200		
9.West Papua41110.North Sulawesi71111.West Kalimantan61112.West Java51113.Bangka Belitung41114.Southeast Sulawesi51115.Central Sulawesi41116.Central Kalimantan81017.Gorontalo61018.North Maluku5919.Lampung5920.DI Yogyakarta8621.Bali2622.West Nusa Tenggara2623.Papua3624.South Sumatera5625.Banten8926.East Kalimantan3928.South Sulawesi2329.West Sumatera2330.Jambi3331.Bengkulu11	7.	Central Java	7	170		
10. North Sulawesi 7 13 11. West Kalimantan 6 13 12. West Java 5 13 13. Bangka Belitung 4 13 14. Southeast Sulawesi 5 13 15. Central Sulawesi 4 13 16. Central Kalimantan 8 10 17. Gorontalo 6 10 18. North Maluku 5 9 19. Lampung 5 9 20. DI Yogyakarta 8 6 21. Bali 2 6 22. West Nusa Tenggara 2 6 23. Papua 3 6 24. South Sumatera 5 9 25. Banten 8 9 26. East Kalimantan 2 9 27. North Kalimantan 3 9 28. South Sulawesi 2 3 29. West Sumatera 2 3	8.	BNN	5	162		
11.West Kalimantan61112.West Java51113.Bangka Belitung41114.Southeast Sulawesi51115.Central Sulawesi41116.Central Kalimantan81017.Gorontalo61018.North Maluku5919.Lampung5920.DI Yogyakarta8621.Bali2622.West Nusa Tenggara2623.Papua3625.Banten8926.East Kalimantan3927.North Kalimantan3928.South Sulawesi2329.West Sumatera2330.Jambi33331.Bengkulu13	9.	West Papua	4	150		
12.West Java51113.Bangka Belitung41114.Southeast Sulawesi51114.Southeast Sulawesi51115.Central Sulawesi41116.Central Kalimantan81017.Gorontalo61118.North Maluku5919.Lampung5920.DI Yogyakarta8621.Bali2622.West Nusa Tenggara2623.Papua3624.South Sumatera5625.Banten8926.East Kalimantan3927.North Kalimantan3928.South Sulawesi2329.West Sumatera2330.Jambi3331.Bengkulu11	10.	North Sulawesi	7	130		
13.Bangka Belitung41114.Southeast Sulawesi51115.Central Sulawesi41116.Central Kalimantan81017.Gorontalo61018.North Maluku5919.Lampung5920.DI Yogyakarta8621.Bali2622.West Nusa Tenggara2623.Papua3624.South Sumatera5625.Banten8926.East Kalimantan3927.North Kalimantan3928.South Sumatera2329.West Sumatera2330.Jambi3331.Bengkulu15	11.	West Kalimantan	6	128		
14.Southeast Sulawesi51115.Central Sulawesi41116.Central Kalimantan81017.Gorontalo61018.North Maluku5919.Lampung5920.DI Yogyakarta8621.Bali2622.West Nusa Tenggara2623.Papua3624.South Sumatera5925.Banten8926.East Kalimantan2927.North Kalimantan3928.South Sulawesi2329.West Sumatera2230.Jambi3331.Bengkulu13	12.	West Java	5	120		
15.Central Sulawesi41116.Central Kalimantan81017.Gorontalo61018.North Maluku5919.Lampung5920.DI Yogyakarta8621.Bali2622.West Nusa Tenggara2623.Papua3624.South Sumatera5625.Banten8926.East Kalimantan2927.North Kalimantan3928.South Sulawesi2329.West Sumatera2230.Jambi3331.Bengkulu13	13.	Bangka Belitung	4	120		
16.Central Kalimantan81017.Gorontalo61018.North Maluku5919.Lampung5920.DI Yogyakarta8621.Bali2622.West Nusa Tenggara2623.Papua3624.South Sumatera5625.Banten8926.East Kalimantan2927.North Kalimantan3928.South Sulawesi2329.West Sumatera2330.Jambi3331.Bengkulu13	14.	Southeast Sulawesi	5	120		
17.Gorontalo61018.North Maluku5919.Lampung5920.DI Yogyakarta8621.Bali2622.West Nusa Tenggara2623.Papua3624.South Sumatera5625.Banten8926.East Kalimantan3927.North Kalimantan3928.South Sulawesi2329.West Sumatera3230.Jambi3331.Bengkulu13	15.	Central Sulawesi	4	110		
18.North Maluku5919.Lampung5920.DI Yogyakarta8621.Bali2622.West Nusa Tenggara2623.Papua3624.South Sumatera5625.Banten8926.East Kalimantan2927.North Kalimantan3928.South Sulawesi2329.West Sumatera2330.Jambi3331.Bengkulu13	16.	Central Kalimantan	8	107		
19.Lampung5920.DI Yogyakarta8621.Bali2622.West Nusa Tenggara2623.Papua3624.South Sumatera5625.Banten8526.East Kalimantan2527.North Kalimantan3528.South Sulawesi2329.West Sumatera3330.Jambi3331.Bengkulu13	17.	Gorontalo	6	103		
20.DI Yogyakarta821.Bali222.West Nusa Tenggara223.Papua324.South Sumatera525.Banten826.East Kalimantan227.North Kalimantan328.South Sulawesi229.West Sumatera330.Jambi331.Bengkulu1	18.	North Maluku	5	95		
21.Bali222.West Nusa Tenggara223.Papua324.South Sumatera525.Banten826.East Kalimantan227.North Kalimantan328.South Sulawesi229.West Sumatera230.Jambi331.Bengkulu1	19.	Lampung	5	91		
22.West Nusa Tenggara2623.Papua3624.South Sumatera5625.Banten8526.East Kalimantan2527.North Kalimantan3528.South Sulawesi2529.West Sumatera2530.Jambi3531.Bengkulu15	20.	DI Yogyakarta	8	68		
23.Papua324.South Sumatera525.Banten826.East Kalimantan227.North Kalimantan328.South Sulawesi229.West Sumatera230.Jambi331.Bengkulu1	21.	Bali	2	60		
24.South Sumatera525.Banten826.East Kalimantan227.North Kalimantan328.South Sulawesi229.West Sumatera230.Jambi331.Bengkulu1	22.	West Nusa Tenggara	2	60		
25.Banten826.East Kalimantan227.North Kalimantan328.South Sulawesi229.West Sumatera230.Jambi331.Bengkulu1	23.	Рариа	3	60		
26.East Kalimantan2927.North Kalimantan3928.South Sulawesi2329.West Sumatera2330.Jambi3331.Bengkulu13	24.	South Sumatera	5	60		
27.North Kalimantan328.South Sulawesi229.West Sumatera230.Jambi331.Bengkulu1	25.	Banten	8	58		
28.South Sulawesi229.West Sumatera230.Jambi331.Bengkulu1	26.	East Kalimantan	2	54		
29.West Sumatera230.Jambi331.Bengkulu1	27.	North Kalimantan	3	50		
30. Jambi 3 2 31. Bengkulu 1 2	28.	South Sulawesi	2	36		
31. Bengkulu 1	29.	West Sumatera	2	29		
	30.	Jambi	3	27		
Total 213 5,8	31.	Bengkulu	1	10		
		Total	213	5,865		

Table 5.9.	Distribution	of	Activist	Capacity	Development	Activities	at	BNN	by
	Region								

NO. Region Activity Participant 1. South Sumatera 23 614 2. Central Java 15 500 3. East Java 20 476 4. East Nusa Tenggara 16 398 5. West Nusa Tenggara 17 388 6. West Nusa Tenggara 12 350 7. Aceh 9 320 8. Bali 112 315 9. North Sumatera 111 285 10. Jambi 3 275 11. South Kalimatan 10 235 12. East Kalimantan 10 235 13. North Maluku 9 235 14. West Kalimantan 8 193 15. Banten 7 165 17. Southeast Sulawesi 5 153 18. Lampung 6 140 19. Gorontalo	No.	Total			
2.Central Java5003.East Java2004764.East Nusa Tenggara1163985.West Java1173886.West Nusa Tenggara1123507.Aceh93208.Bali1123159.North Sumatera11128510.Jambi327511.South Kalimatan10023512.East Kalimantan10023513.North Maluku923514.West Kalimantan10123515.Banten719116.North Sulawesi716517.Southeast Sulawesi511318.Lampung614019.Gorontalo6612020.Riau3321.Di Yogyakarta3322.Riau Islands3323.Maluku39024.Central Sulawesi3325.North Kalimantan36026.West Sumatera3327.DKI Jakarta34928.Bangka Belitung113029.Central Kalimantan34928.Bangka Belitung313029.Central Kalimantan33029.Central Kalimantan33029.Central Kalimantan330 <th>NO.</th> <th>Region</th> <th>Activity</th> <th>Participant</th>	NO.	Region	Activity	Participant	
3.East Java2044764.East Nusa Tenggara1163985.West Java1173886.West Nusa Tenggara1123507.Aceh93208.Bali1123159.North Sumatera11128510.Jambi327511.South Kalimatan10023512.East Kalimantan10023513.North Maluku923514.West Kalimantan10819315.Banten7719116.North Sulawesi7716517.Southeast Sulawesi5515318.Lampung6612020.Riau39021.Di Yogyakarta330022.Riau Islands410023.Maluku39024.Central Sulawesi336025.North Kalimantan36026.West Sumatera336027.DKI Jakarta336028.Bangka Belitung113030.Papua313031.Bengkulu313032.West Papua3130	1.	South Sumatera	23	614	
4.East Nusa Tenggara163985.West Java1173886.West Nusa Tenggara1123507.Aceh93208.Bali1123159.North Sumatera11128510.Jambi327511.South Kalimatan10023512.East Kalimantan10023513.North Maluku923514.West Kalimantan10319315.Banten7719116.North Sulawesi7716517.Southeast Sulawesi310019.Gorontalo6614019.Gorontalo6612020.Riau39021.DI Yogyakarta330022.Riau Islands336023.North Kalimantan336024.Central Sulawesi336025.North Kalimantan336026.West Sumatera336027.DKI Jakarta336028.Bangka Belitung113030.Papua3113031.Bengkulu3113032.West Papua3113033.West Sumatera3313033.Jon313134.Jon313035.Korth Kalimantan3130 <td>2.</td> <td>Central Java</td> <td>15</td> <td>500</td>	2.	Central Java	15	500	
S. West Java 17 388 6. West Nusa Tenggara 12 350 7. Aceh 9 320 8. Bali 12 315 9. North Sumatera 11 285 10. Jambi 3 275 11. South Kalimatan 100 235 12. East Kalimantan 100 235 13. North Maluku 9 235 14. West Kalimantan 101 235 15. Banten 7 191 16. North Sulawesi 7 165 17. Southeast Sulawesi 5 153 18. Lampung 66 140 19. Gorontalo 66 120 20. Riau 3 100 21. DI Yogyakarta 3 3 22. Riau Islands 3 3 23. Maluku 3 <t< td=""><td>3.</td><td>East Java</td><td>20</td><td>476</td></t<>	3.	East Java	20	476	
6.West Nusa Tenggara123507.Aceh93208.Bali1123159.North Sumatera11128510.Jambi327511.South Kalimatan10023512.East Kalimantan10023513.North Maluku923514.West Kalimantan10319315.Banten7191116.North Sulawesi716517.Southeast Sulawesi315318.Lampung6614019.Gorontalo6612020.Riau330021.DI Yogyakarta330022.Riau Islands336023.Maluku330024.Central Sulawesi330025.North Kalimantan330026.West Sumatera330027.DKI Jakarta33030.Papua33031.Bengkulu313032.West Papua3130	4.	East Nusa Tenggara	16	398	
Aceh 9 320 8. Bali 12 315 9. North Sumatera 11 285 10. Jambi 3 275 11. South Kalimatan 10 235 12. East Kalimantan 10 235 13. North Maluku 9 235 14. West Kalimantan 10 235 15. Banten 7 191 16. North Sulawesi 7 165 17. Southeast Sulawesi 5 153 18. Lampung 66 140 19. Gorontalo 66 120 20. Riau 13 100 21. DI Yogyakarta 3 100 22. Riau Islands 4 100 23. Maluku 3 90 24. Central Sulawesi 3 360 25. North Kalimantan 3 49	5.	West Java	17	388	
8.Bali1123159.North Sumatera11128510.Jambi327511.South Kalimatan10023512.East Kalimantan10023513.North Maluku923514.West Kalimantan10819315.Banten719116.North Sulawesi716517.Southeast Sulawesi315318.Lampung614019.Gorontalo612020.Riau310022.Riau Islands330023.Maluku39024.Central Sulawesi336025.North Kalimantan336026.West Sumatera33527.DKI Jakarta34928.Bangka Belitung113030.Papua313031.Bengkulu312032.West Papua2110	6.	West Nusa Tenggara	12	350	
9.North Sumatera11128510.Jambi327511.South Kalimatan10023512.East Kalimantan10023513.North Maluku923514.West Kalimantan10819315.Banten7191116.North Sulawesi716517.Southeast Sulawesi515318.Lampung6614019.Gorontalo6612020.Riau310022.Riau Islands330023.Maluku39024.Central Sulawesi38025.North Kalimantan36026.West Sumatera34928.Bangka Belitung113030.Papua113031.Bengkulu312032.West Papua2130	7.	Aceh	9	320	
10.Jambi27511.South Kalimatan10023512.East Kalimantan10023513.North Maluku923514.West Kalimantan819315.Banten77191116.North Sulawesi7716517.Southeast Sulawesi5515318.Lampung6614019.Gorontalo6612020.Riau3310022.Riau Islands4410023.Maluku339024.Central Sulawesi338025.North Kalimantan336026.West Sumatera334928.Bangka Belitung113030.Papua1113031.Bengkulu3112032.West Papua24210	8.	Bali	12	315	
11.South Kalimatan1023512.East Kalimantan1023513.North Maluku923514.West Kalimantan819315.Banten719116.North Sulawesi716517.Southeast Sulawesi515318.Lampung6614019.Gorontalo6612020.Riau310021.DI Yogyakarta310022.Riau Islands410023.Maluku39024.Central Sulawesi36025.North Kalimantan36026.West Sumatera34928.Bangka Belitung113030.Papua113031.Bengkulu312032.West Papua24101	9.	North Sumatera	11	285	
12. East Kalimantan 10 235 13. North Maluku 9 235 14. West Kalimantan 8 193 15. Banten 7 191 16. North Sulawesi 7 165 17. Southeast Sulawesi 5 153 18. Lampung 66 140 19. Gorontalo 66 120 20. Riau 3 100 21. DI Yogyakarta 3 100 22. Riau Islands 4 100 23. Maluku 3 90 24. Central Sulawesi 3 80 25. North Kalimantan 3 60 26. West Sumatera 3 49 28. Bangka Belitung 1 30 29. Central Kalimantan 3 49 28. Bangka Belitung 1 30 30. Papua 1 30 31. Bengkulu 1 30	10.	Jambi	3	275	
13. North Maluku 9 235 14. West Kalimantan 193 193 15. Banten 7 191 16. North Sulawesi 7 165 17. Southeast Sulawesi 5 153 18. Lampung 6 140 19. Gorontalo 6 120 20. Riau 5 119 21. DI Yogyakarta 3 100 22. Riau Islands 4 100 23. Maluku 3 90 24. Central Sulawesi 3 60 25. North Kalimantan 3 60 26. West Sumatera 3 49 28. Bangka Belitung 11 30 29. Central Kalimantan 3 49 28. Bangka Belitung 11 30 29. Central Kalimantan 3 49 30. Papua 11 30 31. Bengkulu 11 30 <td>11.</td> <td>South Kalimatan</td> <td>10</td> <td>235</td>	11.	South Kalimatan	10	235	
14. West Kalimantan 8 193 15. Banten 7 191 16. North Sulawesi 7 165 17. Southeast Sulawesi 5 153 18. Lampung 6 140 19. Gorontalo 6 120 20. Riau 5 119 21. DI Yogyakarta 3 100 22. Riau Islands 4 100 23. Maluku 3 90 24. Central Sulawesi 3 60 25. North Kalimantan 3 60 26. West Sumatera 3 49 28. Bangka Belitung 1 30 29. Central Kalimantan 3 49 28. Bangka Belitung 1 30 30. Papua 1 30 30. Papua 1 30 31. Bengkulu 1 20 32. West Papua 2 10	12.	East Kalimantan	10	235	
15. Banten 7 191 16. North Sulawesi 7 165 17. Southeast Sulawesi 5 153 18. Lampung 6 140 19. Gorontalo 6 120 20. Riau 100 119 21. DI Yogyakarta 3 100 22. Riau Islands 4 100 23. Maluku 3 90 24. Central Sulawesi 3 80 25. North Kalimantan 3 60 26. West Sumatera 3 49 28. Bangka Belitung 11 30 30. Papua 11 30 30. Papua 11 30 31. Bengkulu 11 30 32. West Papua 21 10	13.	North Maluku	9	235	
16. North Sulawesi 7 165 17. Southeast Sulawesi 5 153 18. Lampung 6 140 19. Gorontalo 6 120 20. Riau 5 119 21. DI Yogyakarta 3 100 22. Riau Islands 4 100 23. Maluku 3 90 24. Central Sulawesi 3 60 25. North Kalimantan 3 60 26. West Sumatera 3 49 28. Bangka Belitung 11 30 30. Papua 11 30 31. Bengkulu 11 30 32. West Papua 11 20	14.	West Kalimantan	8	193	
17. Southeast Sulawesi 153 18. Lampung 6 140 19. Gorontalo 6 120 20. Riau 119 119 21. DI Yogyakarta 3 100 22. Riau Islands 4 100 23. Maluku 3 90 24. Central Sulawesi 3 90 25. North Kalimantan 3 60 26. West Sumatera 3 55 27. DKI Jakarta 3 49 28. Bangka Belitung 11 30 30. Papua 11 30 31. Bengkulu 11 30 32. West Papua 11 20	15.	Banten	7	191	
18.Lampung14019.Gorontalo612010.Riau10511921.DI Yogyakarta310022.Riau Islands410023.Maluku339024.Central Sulawesi338025.North Kalimantan336026.West Sumatera335527.DKI Jakarta334928.Bangka Belitung113030.Papua113031.Bengkulu312032.West Papua2110	16.	North Sulawesi	7	165	
Image: Problem Image:	17.	Southeast Sulawesi	5	153	
20.RiauInformation21.DI YogyakartaInformation22.Riau IslandsInformation23.MalukuInformation23.MalukuInformation24.Central SulawesiInformation25.North KalimantanInformation26.West SumateraInformation27.DKI JakartaInformation28.Bangka BelitungInformation29.Central KalimantanInformation30.PapuaInformation31.BengkuluInformation32.West PapuaInformation	18.	Lampung	6	140	
21.DI Yogyakarta310022.Riau Islands410023.Maluku39024.Central Sulawesi38025.North Kalimantan36026.West Sumatera35527.DKI Jakarta34928.Bangka Belitung113030.Papua113031.Bengkulu201132.West Papua2110	19.	Gorontalo	6	120	
22.Riau Islands410023.Maluku39024.Central Sulawesi38025.North Kalimantan36026.West Sumatera35527.DKI Jakarta34928.Bangka Belitung13029.Central Kalimantan13030.Papua112031.Bengkulu112032.West Papua1010	20.	Riau	5	119	
23.Maluku9024.Central Sulawesi38025.North Kalimantan36026.West Sumatera35527.DKI Jakarta334928.Bangka Belitung13029.Central Kalimantan113030.Papua113031.Bengkulu112032.West Papua1010	21.	DI Yogyakarta	3	100	
24.Central Sulawesi38025.North Kalimantan36026.West Sumatera35527.DKI Jakarta34928.Bangka Belitung13029.Central Kalimantan113030.Papua113031.Bengkulu112032.West Papua1010	22.	Riau Islands	4	100	
25.North Kalimantan36026.West Sumatera35527.DKI Jakarta34928.Bangka Belitung13029.Central Kalimantan113030.Papua113031.Bengkulu112032.West Papua1010	23.	Maluku	3	90	
26.West Sumatera35527.DKI Jakarta34928.Bangka Belitung113029.Central Kalimantan113030.Papua113031.Bengkulu112032.West Papua1010	24.	Central Sulawesi	3	80	
27.DKI Jakarta34928.Bangka Belitung13029.Central Kalimantan113030.Papua113031.Bengkulu112032.West Papua1010	25.	North Kalimantan	3	60	
28.Bangka Belitung13029.Central Kalimantan113030.Papua113031.Bengkulu112032.West Papua101	26.	West Sumatera	3	55	
29.Central Kalimantan13030.Papua13031.Bengkulu12032.West Papua210	27.	DKI Jakarta	3	49	
29.Central Kalimantan13030.Papua13031.Bengkulu12032.West Papua210	28.	Bangka Belitung	1	30	
30. Papua 1 30 31. Bengkulu 1 20 32. West Papua 2 10	29.		1	30	
31. Bengkulu 1 20 32. West Papua 2 10	30.	Рариа	1	30	
32. West Papua 2 10	31.		1	20	
· · ·	-		2	10	
			239		

2. E 3. Sa 4. W 5. B 6. La 7. Sa 8. Sa 9. A 10. B 11. C 12. Ea 13. W 14. W 16. P	North Sumatera East Java South Sumatera West Java BNN Eampung South Kalimantan	Activity 1,482 137 56 82 43	Participant 14,063 8,433 4,809 4,038	111 37 29
3. Sr 4. W 5. B 6. La 7. Sr 8. Sr 9. A 10. B 11. C 12. E 13. W 14. W 15. D 16. P	South Sumatera West Java BNN Lampung	56 82 43	4,809	
4. W 5. B 6. La 7. Sa 8. Sa 9. A 10. B 11. C 12. Ea 13. W 14. W 16. P	West Java BNN ampung	82 43	in the second	29
5. B 6. La 7. Sa 8. Sa 9. A 10. B 11. C 12. E 13. W 14. W 16. P	BNN ampung	43	4,038	
6. La 7. Sa 8. Sa 9. A 10. B 11. C 12. Ea 13. W 14. W 15. D 16. P	ampung			0
7. Sr 8. Sr 9. A 10. B 11. C 12. Er 13. W 14. W 15. D 16. P	• • • • • • • • • • • • • • • • • • • •		3,925	19
8. Sr 9. A 10. B 11. C 12. E 13. W 14. W 15. D 16. P	outh Kalimantan	22	3,889	4
9. A 10. B 11. C 12. E 13. W 14. W 15. D 16. P		46	2,871	39
10. B 11. C 12. E 13. W 14. W 15. D 16. P	outheast Sulawesi	67	2,804	36
11. C 12. E 13. W 14. W 15. D 16. P	Aceh	168	2,035	38
12. E 13. W 14. W 15. D 16. P	Banten	17	1,532	3
13. W 14. W 15. D 16. P	Central Java	35	1,383	0
14. W 15. D 16. P	ast Kalimantan	23	1,380	10
15. D 16. P	Vest Kalimantan	30	1,155	18
16. P	Vest Nusa Tenggara	27	1,093	1
	DKI Jakarta	12	1,063	0
17. S	Papua	23	1,050	35
	outh Sulawesi	20	735	0
18. N	North Kalimantan	22	728	9
19. C	Central Sulawesi	25	709	3
20. R	Riau	11	656	5
21. N	/laluku	16	607	0
22. E	ast Nusa Tenggara	7	537	0
23. N	North Sulawesi	10	531	0
24. R	Riau Islands	12	527	3
25. C	Central Kalimantan	9	512	0
26. B	Bangka Belitung	4	495	0
27. B	Bali	13	442	0
28. B	Bengkulu	9	410	2
29. V	Vest Sumatera	9	343	1
30. Ja	ambi	4	266	0
31. G	Gorontalo	8	171	0
32. D	DI Yogyakarta	4	152	1
33. V	Vest Papua	4	146	0
34. V	Vest Sulawesi	1	75	0
35. N	North Maluku	-	10	
		2	40	0

Table 5.10. Distribution of Drug Tests Implemented BNN by Region

c. Data on Rehabilitation for Semester I 2021

Table 5.11. Distribution of Drug Rehabilitation Patients at BNN by Region

No.	Region	Total Patients
1.	DKI Jakarta	739
2.	North Sumatera	567
3.	South Sumatera	391
4.	Jambi	345
5.	East Java	230
6.	Aceh	201
7.	Riau	182
8.	Central Sulawesi	177
9.	Riau Islands	166
10.	South Kalimantan	164
11.	East Kalimantan Timur	158
12.	Banten	140
13.	Bangka Belitung	104
14.	West Nusa Tenggara	101
15.	South Sulawesi	100
16.	Lampung	87
17.	DI Yogyakarta	83
18.	West Java	74
19.	Central Kalimantan	54
20.	West Kalimantan	51
21.	Papua	51
22.	Central Java	42
23.	Bali	30
24.	Southeast Sulawesi	27
25.	North Sulawesi	24
26.	North Kalimantan	20
27.	North Maluku	19
28.	West Papua	8
29.	West Sumatera	7
30.	Bengkulu	0
31.	West Sulawesi	0
32.	Maluku	0
33.	East Nusa Tenggara	0
34.	Gorontalo	0
	Total	4,342

Source: BNN Deputy of Rehabilitation, July 2021

No.	Rehabilitation, Post-rehabilitation and Outcomes	Total Patients
I.	Rehabilitation	
	1. Inpatient	
	a. Detox	235
	b. Entry Unit	80
	c. Re-Entry	196
	d. Primary Treatment	161
	2. Outpatient	
	a. Counseling	876
	b. Symptomatic Therapy	10
	c. Group Therapy	162
П.	Post-rehabilitation	
	1. Post Rehab Admission	189
	2. Inpatient	
	a. Daily Activity	0
	b. Discharge/Referral	0
	3. Outpatient	
	a. Family Support	0
	b. Self-development	0
	c. Peer Group	1
	4. Follow Up	
	a. Monitoring - Productive Activities	0
	b. Monitoring - Evaluation of Progress	0
	c. Monitoring - Urine Test	0
	d. Mentoring - Home Visit	0
	e. Mentoring - Group Meeting	0
	f. Mentoring - Urine Test	0
	g. Mentoring - Counseling	0
III.	Outcome	
	1. Recover, Productive	105
	2. Recover, Not Productive	0
	3. Not Recovering, Productive	0
	4. Not Recovering, Not Productive	0
	Total	2,015

Table 5.12. Number of Drug Rehabilitation Services at BNN

Source: BNN Deputy of Rehabilitation, July 2021

DAFTARPUSTAKA

- National Narcotics Board, Deputy of Community Empowerment BNN. (2021). **Data on Drug Prone Areas in Indonesia 2020.** Jakarta.
- National Narcotics Board, Deputy of Community Empowerment BNN. (2021). **Data on** *Alternative Empowerment Program Interventions in Drug-Prone Areas 2020.* Jakarta.
- National Narcotics Board, Deputy of Community Empowerment BNN. (2021). *Data on Anti-Drug Activists by Province 2020.* Jakarta.
- National Narcotics Board, Deputy of Community Empowerment BNN. (2021). Data on Urine Test Activities Conducted by Deputy of Community Empowerment and National Narcotics Agency Province 2020. Jakarta.
- National Narcotics Board, Deputy of Community Empowerment BNN. (2021). **Data of Empowered Farmers in Marijuana Cultivation Areas 2020.** Jakarta.
- National Narcotics Board, Deputy of Community Empowerment BNN. (2021). **Data of Profession Transfers (Handycraft) in Urban Drug-Prone Areas 2020.** Jakarta.
- National Narcotics Board, Aplikasi Sistem Informasi Narkoba (SIN) BNN. (2021). **Data Kegiatan** dan Peserta Komunikasi, Informasi dan Edukasi (KIE) Bidang Advokasi In 2020. Retrieved from Sistem Informasi Narkoba: http://sin.bnn.go.id/
- National Narcotics Board, Drug Information System Application (SIN) BNN. (2021). **Data** of **Activity and Information Distribution 2020.** Retrieved from Sistem Informasi Narkoba: http://sin.bnn.go.id
- National Narcotics Board, Deputy for Prevention BNN. (2021). *Data of Anti-Drug Volunteers in each Province 2020.* Jakarta.
- National Narcotics Board, Deputy for Prevention BNN. (2021). *Data of Activity Directorate Advocacy and Directorate Information and Education 2020.* Jakarta.
- National Narcotics Board, Deputy for Prevention BNN. (2021). *Data of Participant Directorate Advocacy and Directorate Information and Education 2020.* Jakarta.
- National Narcotics Board, Deputy of Rehabilitation BNN. (2021). Data of Drug Abusers who Access Rehabilitation Services in Rehabilitation Institutions for Community Components that Get Support 2020. Jakarta.
- National Narcotics Board, Deputy of Rehabilitation BNN. (2021). *Data of Drug Abusers Treated at Rehabilitation Center BNN 2020*. Jakarta.

- National Narcotics Board, Deputy of Law and Cooperation BNN. (2021). **Data on Regulation of** *the Head of the BNN and the MoU that has been Implemented by the BNN 2020.* Jakarta.
- National Narcotics Board, Deputy of Eradication BNN. (2021). *Data of Drug Prone Areas Based* on Illicit Drug Circulation 2020. Jakarta.
- National Narcotics Board, Deputy of Eradication BNN. (2021). *Data of Case, Suspect and Evidence Crime Drugs 2020.* Jakarta.
- National Narcotics Board, Deputy of Eradication BNN. (2021). *Data of Narcotics Destroyed Evidence 2020*. Jakarta.
- National Narcotics Board, Deputy of Eradication BNN. (2021). **Data of Case, Suscpects and Details of the Crime of Money Laundering 2020.** Jakarta.
- National Narcotics Board, Deputy of Eradication BNN. (2021). *Illegal Trafficking of Drugs from Abroad Enter Indonesia 2020.* Jakarta.
- National Narcotics Board, Deputy of Eradication BNN. (2021). *Data of Ecstasy and Sabu Prices in Indonesia 2020.* Jakarta.
- National Narcotics Board, Deputy of Eradication BNN. (2021). Data of Recommendation for Non Pharmaceutical Precursor Issued by BNN 2020. Jakarta.
- National Narcotics Board, Research, Data and Information Center BNN. (2021). **Data of** *Research National Narcotics Board 2020*. Jakarta.
- National Narcotics Board, Drug Laboratory Center of BNN. (2021). *Data of Drug Purity 2020*. Jakarta.
- National Narcotics Board, Drug Laboratory Center of BNN. (2021). *Data of NPS Substances in Indonesia and Its Derivatives 2020*. Jakarta.
- National Agency of Drugs and Food Control. (2021). **Data of Narcotics, Psychotropic and** Addictive Substances Evidence Testing 2020. Jakarta.
- Ministry of Law and Human Rights RI, Directorate General of Correctional Facility. (2021). Data of Prisoners and Detainees in Special Narcotics Prisons in Indonesia and Data on Narcotics Special Prison (Lapassustik) in Indonesia 2020. Jakarta.
- Ministry of Law and Human Rights RI, Directorate General of Correctional Facility. (2021). **Data** of Prisoners and Prisoners of Drug Cases in Indonesia by Province 2020. Jakarta.

- Ministry of Law and Human Rights RI, Directorate General of Correctional Facility. (2021). **Data** on the Assistance of Death Convicts for the Special Crime of Narcotics Throughout Indonesia 2020. Jakarta.
- Ministry of Health RI. (2021). Data of Recipient Institutions Compulsory (Data Retrieval Through IPWL Harmonized E-Claim System) 2020. Jakarta.

Ministry of Health RI. (2021). Data of HIV and AIDS Cases 2020. Jakarta.

- Ministry of Finance RI, Directorate General of Customs and Excise. (2021). **Data of Narcotics Confiscation from Directorate General of Customs and Excise Ministry of Finance RI 2020.** Jakarta.
- Indonesian National Police, Criminal Investigation Agency Directorate of Narcotics. (2021). Data on Cases and Suspects of Drug Crime Succesfully Revealed and Evidence of Narcotics Actions Confiscated 2020. Jakarta.
- Indonesian National Police, Criminal Investigation Agency Directorate of Narcotics. (2021). Data on Foreign Suspects of Drug Crime in Indonesia 2020. Jakarta.
- National Narcotics Board, Retrieved from Sistem Informasi Narkoba: http://sin.bnn.go.id/. (2021). Data on Cases and Suspects of Drug Crime Succesfully Revealed and Evidence Confiscated by BNN in 1st Semester of 2021.
- National Narcotics Board, Deputy of Rehabilitation BNN. (2021). *Data of Drug Abusers Treated at Rehabilitation Center BNN in 1st Semester of 2021*. Jakarta.
- Indonesian National Police, Criminal Investigation Agency Directorate of Narcotics. (2021). Data on Cases and Suspects of Drug Crime Succesfully Revealed and Evidence of Narcotics Actions Confiscated in 1st Semester of 2021. Jakarta.

Ministry of Law and Human Rights RI, Directorate General of Correctional Facility. (2021). **Data** of Prisoners and Prisoners of Drug Cases in Indonesia in 1st Semester of 2021. Jakarta.



RESEARCH, DATA AND INFORMATION CENTER NATIONAL NARCOTICS BOARD (PUSLITDATIN BNN)

Jl. MT Haryono No. 11 Cawang, Jakarta Timur Phone. (021) 80871566, 80871567 Fax. (021) 80885225, 80871591, 80871593 Website : www.bnn.go.id Email : puslitdatin@bnn.go.id Call Center : 184 SMS Center & Whatsapp : 081 221 675 675



Pusat Penelitian Data dan Informasi Badan Narkotika Nasional (Puslitdatin BNN) JI. MT Haryono No. 11 Cawang, Jakarta Timur Telp. (021) 80871566, 80871567 Fax. (021) 80885225, 80871591, 80871593 Website : bnn.go.id Email : puslitdatin@bnn.go.id Call Center : 184 SMS Center : 1784 Whatsapp : 081 221 675 675 in the second

